

MIAMI-DADE
COUNTY

Daniella Levine Cava, Mayor

PO Box 330316 • 3071 SW 38 Avenue Miami, Florida 33233-0316 T 305-665-7471

miamidade.gov

July 31, 2023

VIA ELECTRONIC CORRESPONDENCE

CCN: 64997

File No: 8.DC.09.33

Chief, Environmental Enforcement Section Environment and Natural Resources Division

U.S. Department of Justice

P.O. Box 7611

Tom Mariani

Washington, D.C. 20044-7611

RE: DOJ No. 90-5-1-1-4022/1 Tom.Mariani@usdoj.gov

Rachael Amy Kamons

Environmental Enforcement Section

U.S. Department of Justice

P.O. Box 7611

Ben Franklin Station

Washington, D.C. 20044-7611

Rachael.Kamons@usdoj.gov

Chief, Clean Water Enforcement Branch

Water Protection Division

Attn: Brad Ammons

U.S. Environmental Protection Agency, Region 4

61 Forsyth Street, S.W. Atlanta, Georgia 30303

Ammons.Brad@epa.gov

Florida Department of Environmental Protection

Southeast District – West Palm Beach 3301 Gun Club Road, MSC 7210-1

West Palm Beach, FL 33406

Attn: Compliance/Enforcement Section

Jason.Andreotta@dep.state.fl.us

RE: Consent Decree (Case: No. 1:12-cv-24400-FAM),

Reference DOJ Case No. 90-5-1-1-4022/1.

Section IX - Reporting Requirements, Paragraph 33 - Semi-Annual Reports - 2023 Semi-Annual

Report No. 1

Dear Sir or Madam:

In accordance with the provisions of Paragraph 33 of the above referenced Consent Decree, on behalf of Miami-Dade County, the Water and Sewer Department (WASD) submits to both the United States Environmental Protection Agency (EPA) and the State of Florida Department of Environmental Protection (FDEP) the 2023 Semi-Annual Report No. 1. The report includes the progress made in implementing the requirements of the aforementioned Consent Decree during the period of time from January 1, 2023 through June 30, 2023. The report also includes the anticipated work to be completed over the next two calendar quarters through December 31, 2023.

I certify under penalty of law that this document and all attachments were prepared under my direction or supervision in accordance with a system designed to assure that qualified personnel properly gather and evaluate the information submitted. Based on my inquiry of the person or persons who manage the system, or those persons directly responsible for gathering such information, the information submitted is, to the best of my knowledge and belief, true, accurate and complete. I am aware that there are significant penalties for submitting false information, including the possibility of fine and imprisonment for knowing violations.



CD Section IX, Paragraph 33, 2023 Semi-Annual Report No. 1 July 31, 2023 Page 2

Should you have any questions regarding this matter, please call me at (786) 552-8894.

Sincerely,

Marisela J. Aranguiz-Cueto, P.E.

Deputy Director

Miami-Dade Water and Sewer Department

Marselo aprz-lete

Attachment: 2023 Semi-Annual Report No. 1

ec:

Anita Patel
Senior Assistant Attorney General, Complex Litigation
Office of the Attorney General
PL 01 The Capitol
Tallahassee, FL 32399-1050
(850) 414-3694
anita.patel@myfloridalegal.com

Florida Department of Environmental Protection Southeast District – West Palm Beach 3301 Gun Club Road, MSC 7210-1 West Palm Beach, FL 33406 Attn: Compliance/Enforcement Section Lisa.M.Self@dep.state.fl.us
Bridjette.Bucell@FloridaDEP.gov
Sed.wastewater@dep.state.fl.us
Vicki.Villani@floridaDEP.gov
Guy.Cappello@floridaDEP.gov

Paul Schwartz
Associate Regional Counsel
U.S. EPA, Region 4
61 Forsyth Street, SW
Atlanta, Georgia 30303
Schwartz.Paul@epa.gov

Jimmy Morales, Office of the Mayor Miami-Dade County Chief Operations Officer 111 NW 1st Street 29th Floor Miami, FL 33128 Jimmy.Morales2@miamidade.gov Elizabeth Teegen
Chief Assistant Attorney General, Complex Litigation
Office of the Attorney General
PL-01, The Capitol
Tallahassee, FL 32399-1050
850-414-3808
Elizabeth.Teegen@myfloridalegal.com

Jairo Castillo-Valenzuela
Dennis Sayre
Wastewater Enforcement Section
Water Enforcement Branch
Enforcement & Compliance Assurance Division
USEPA Region 461 Forsyth Street. S.W.
Atlanta, GA 30303
Castillo.Jairo@epa.gov
Sayre.Dennis@epa.gov

Madame Mayor Daniella Levine-Cava Miami-Dade County 111 NW First Street 29th Floor Miami, Florida 33128 Daniella.Cava@miamidade.gov

Roy Coley, Director Miami-Dade Water and Sewer Department 3071 SW 38th Avenue Miami, Florida 33146 Roy.Coley@miamidade.gov CD Section IX, Paragraph 33, 2023 Semi-Annual Report No. 1 July 31, 2023 Page 3

Angela Benjamin
Miami-Dade Assistant County Attorney
Miami-Dade County Attorney's Office
111 NW First Street Suite 2810
Miami, Florida 33128
Angela.Benjamin@miamidade.gov

Amanda Kinnick (WASD)
Billie Jo McCarley (WASD)
Frances G. Morris (WASD)
James B. Ferguson (WASD)
Juan Curiel (WASD)

Robert Fergen (WASD)
Oscar Vasquez (WASD)
Carlos A. Castro (WASD)
Rolando Roque (WASD)
Ana Caveda (WASD)

Sarah Davis (CAO)
Lashika Nelson (CAO)
Rashid Istambouli (RER-DERM)
Carlos Hernandez (RER-DERM)
Roger Williams (CD PMCM)



2023 Semi-Annual Report No. 1 (Eighteenth Semi-Annual Report)

January 1, 2023 through June 30, 2023

Prepared for

United States Environmental Protection Agency and Florida Department of Environmental Protection

Consent Decree

Case: No. 1:12-cv-24400-FAM

Prepared by

Miami-Dade County, Miami-Dade Water and Sewer Department and the Consent Decree Program Management Construction Management Team



This Page Has Been Intentionally Left Blank

Contents

1.0	Executive Summary1
2.0	Introduction13
2.1	Purpose
2.2	Requirements13
2.3	Reporting Schedule13
2.4	Reporting Structure14
3.0	Work Progress15
3.1	Continuation of Capacity, Management, Operations and Maintenance ("CMOM") Programs of the First Partial Consent Decree and Second and Final Partial Consent Decree – Paragraph 1815
3.2	New CMOM Programs – Paragraph 19(a) through (h), (j)15
3.2	2.1 Specific Capital Improvement Projects ("CIPs") Program – Paragraph 19(i)15
3.3	Supplemental Environmental Project Plan15
4.0	Additional Information16
4.1	State's Ocean Outfall Legislation16
<u>Tabl</u>	<u>es</u>
1-1	Completed CD Projects, Activities, and Milestones3
1-2	Upcoming CD Projects, Activities, and Milestones, and Deliverables in the Next
	Two Calendar Quarters6
1-3	Issues Log7
Appe	<u>endices</u>
Α	Work Progress Tables
В	Project Schedule Gantt Charts
С	Financial Analysis Program Report
D	SEP Connection Database

Acronyms and Abbreviations

AASIS Active As-built Supplemental Information Systems

AC Asbestos Cement
BODR Basis of Design Report
CCTV Closed-Circuit Television

CD Consent Decree

CDWWTP Central District Wastewater Treatment Plant

CIP Capital Improvement Project

CIPP Cured in Place Pipe

CMOM Capacity, Management, Operations and Maintenance

County Miami-Dade County

COVID-19 Novel Coronavirus Disease 2019

DOJ Department of Justice EFT Electronic Funds Transfer

EPA Environmental Protection Agency

ET Elapsed Time

FDEP Florida Department of Environmental Protection

FM Force Main

FMOPMARP Force Main Operations, Preventative Maintenance and Assessment/Rehabilitation

Program

FM R/R P Force Main Rehabilitation/Replacement Program

FOG Fats, Oils and Grease

FSE Food Service Establishments

FYTD Fiscal Year to Date

GDO Grease Discharge Operations
GIS Geographic Information System

GPD Gallons per Day

GPDIM Gallons per Day per Inch-Diameter Mile

GPM Gallons per Minute
GSS Gravity Sewer System
I/I Inflow/Infiltration

IMS Information Management System

IT Information Technology
KPI Key Performance Indicators

LF Linear Foot

LWT Liquid Waste Transporters MGD Million Gallons per Day

N/A Not Applicable

NAPOT Nominal Average Pump Operating Time
NDWWTP North District Wastewater Treatment Plant
NPDES National Pollutant Discharge Elimination System

OOL Ocean Outfall Legislation

PCCP Prestressed Concrete Cylinder Pipe

PDR Public Document Repository

PS Pump Station

PSOPMP Pump Station Operations and Preventative Maintenance Program

R & R Renewal and Replacement

Acronyms and Abbreviations (continued)

RER-DERM Department of Regulatory and Economic Resources-Division of Environmental

Resources Management

RTU Remote Telemetry Unit

SCADA Supervisory Control and Data Acquisition SDWWTP South District Wastewater Treatment Plant

SEP Supplemental Environmental Project SORP Sewer Overflow Response Plan

SPIDER Spherical Imagery Digitally Enhanced Rendering SSAMP Sewer System Asset Management Program

SSES Sanitary Sewer Evaluation Survey

SSO Sanitary Sewer Overflow VFD Variable Frequency Drive VSC Volume Sewer Customer

WASD Miami-Dade Water and Sewer Department
WCTL Wastewater Collection and Transmission Line
WCTS Wastewater Collection and Transmission System

WWTP Wastewater Treatment Plant

1.0 Executive Summary

On May 21, 2013, Miami-Dade County ("County") approved a Consent Decree ("CD") with the United States of America, the State of Florida Department of Environmental Protection, and the State of Florida, in the case styled United States of America et. al. v. Miami-Dade County, Florida, No. 1:12-cv-24400-FAM. On June 6, 2013, the CD was lodged with the United States District Court for the Southern District of Florida ("Court"). The Effective Date of the CD is December 6, 2013 (six (6) months after the date of lodging). On April 9, 2014, the Court approved the CD with the United States of America, the Florida Department of Environmental Protection, and the State of Florida.

Per the approved CD, the County submits this Semi-Annual Report ("Report") to the Environmental Protection Agency (EPA) and the State of Florida Department of Environmental Protection (FDEP) for review and comment in accordance with the requirements of Paragraph 33. This Report includes a description of the projects and activities completed and milestones achieved during the previous two (2) calendar quarters (January 1, 2023 through June 30, 2023), and also provides projections for significant projects and activities anticipated to be completed in the next two (2) calendar quarters (July 1, 2023 through December 31, 2023).

During this reporting period, there were no transfers of funds from the Miami-Dade Water and Sewer Department (WASD) that are required to be tracked and reported by Subparagraph 19(j)(v) of the CD and the Policy Resolutions. This is in conformity with the County approved Resolution No. R-282-14 enacted on March 18, 2014. The resolution requires that there shall be no transfer of funds from the collection of sewer rates for purposes not related to the management, operation, or maintenance of the Sewer System or its capital improvement needs.

During the previous two (2) calendar quarters, WASD did not meet the final deadline for seven (7) Appendix D Capital Improvement Projects (CIP):

- CD 1.6 Gravity Sludge Thickening Facility at the South District Wastewater Treatment Plant (SDWWTP),
- o CD 1.8 Dewatering Facility at the SDWWTP,
- CD 2.12 Gravity Sludge Thickeners Plant 1 at Central District Wastewater Treatment Plant (CDWWTP),
- CD 2.13 Gravity Sludge Thickeners Plant 2 at CDWWTP
- CD 2.15 Digester Plant 2 at CDWWTP,
- o CD 2.16 Dewatering Facility at CDWWTP, and
- o CD 2.18 Odor Control Systems at CDWWTP.

All other CD requirements were met.

In accordance with Section IX, Paragraph 52 of the CD, the County provided the following notice:

 On June 16, 2023, the County notified EPA and FDEP for a Request for Time Extension and Project Status Update for CD CIP 2.15 Digesters Plant 2 due to unforeseen and complex delays during construction, and start-up and commissioning. The compliance date for this project was June 18, 2023.

The County continues to be fully engaged with the successful implementation and compliance of the CD, in the midst of the global supply chain challenges, economic inflation, and the lack of workforce availability. First, with the County's continued development and implementation of the nine (9) new CMOM Programs (CD Section VI, Paragraph 19), all of which have been approved. Second, with the County's execution of the eighty-one (81) Capital Improvement Projects included in Appendix D which have an approximate total cost of \$1.99 billion, and the Supplemental Environmental Project (SEP) included in Appendix E. As of this reporting period, fifty-eight (58) projects with a total cost of \$861 million have reached substantial completion, eighteen (18) projects with a cost of \$915 million are in the construction phase, and five (5) projects with a cost of \$215 million are in the pre-construction phases of planning and procurement.

The projects, activities and milestones achieved, and the deliverables submitted to EPA and FDEP are listed on Table 1-1 (page 3). The upcoming projects, activities, milestones, and deliverables for the next two (2) calendar quarters are listed on Table 1-2 (page 6). Additional program and project information is included in the Work Progress Tables and Gantt charts in Appendix A and Appendix B, respectively. Any issues, clarifications, decisions, and resolutions are included on Table 1-3 (page 7).

Table 1-1 Completed CD Projects, Activities, Milestones, and Deliverables				
CD Projects, Activities, and Milestones	CD Reference	CD Deadline	Completion or Submittal Date	CD Compliant (Yes/No)
Make available a copy of each specified Deliverable in the Public Document Repository (PDR) no later than one (1) business day from submission	Section V, para. 9	Ongoing	Ongoing	Yes
Ensure Adequate Pumping, Transmission and Treatment Capacity under the conditions of CD Appendix A	Section VI, para. 18(a)	Ongoing	Ongoing	Yes
Continue implementing existing Pump Station Remote Monitoring Program	Section VI, para. 18(b)	Ongoing	Ongoing	Yes
Continue implementing existing Spare Parts Program	Section VI, para. 18(d)	Ongoing	Ongoing	Yes
Continued Implementation of Sanitary Sewer Overflow (SSO) Identification and Reporting	Section VI, para. 19(b)	Within 24 hours and 5 days of known occurrence	Ongoing	Yes
Request to Waive Stipulated Penalties due to Force Majeure Delay – CD 5.9 New Pump Station No. 0301	Section XI, para. 52 & Section XVII, para. 77	1/30/2023	1/30/2023	Yes
Post Request to Waive Stipulated Penalties due to Force Majeure Delay – CD 5.9 New Pump Station No. 0301 in PDR	Section V, para. 9	1 business day after submittal	1/30/2023	Yes
Submit 2022 Semi-Annual Report No. 2	Section IX, para. 33	1/31/2023	1/31/2023	Yes
Post 2022 Semi-Annual Report No. 2 in PDR	Section IX, para. 36	1 business day after submittal	1/31/2023	Yes
Submit 2022 Quarterly Report No. 4	Section IX, para. 32	1/31/2023	1/31/2023	Yes
Post 2022 Quarterly Report No. 4 in PDR	Section IX, para. 36	1 business day after submittal	1/31/2023	Yes
Submit 2022 Annual Report	Section IX, para. 34	3/1/2023	3/1/2023	Yes

Table 1-1 Completed CD Projects, Activities, Milestones, and Deliverables				
CD Projects, Activities, and Milestones	CD Reference	CD Deadline	Completion or Submittal Date	CD Compliant (Yes/No)
Post 2022 Annual Report in PDR	Section IX, para. 36	1 business day after submittal	3/1/2023	Yes
Request to Waive Stipulated Penalties for CD 3.6 – Disinfection at NDWWTP	Section XI, para. 52 & Section XVII, para. 77	3/2/2023	3/2/2023	Yes
Post Request to Waive Stipulated Penalties for CD 3.6 – Disinfection at NDWWTP in PDR	Section V, para. 9	1 business day after submittal	3/2/2023	Yes
Completion of CD CIP 3.2 Primary Clarifiers and Odor Control	Section VI, para. 19(i)	4/6/2023	9/14/2022	Yes
Request to Waive Stipulated Penalties for CD 5.3 – Pump Station No. 0692	Section XI, para. 52 & Section XVII, para. 77	4/19/2023	4/19/2023	Yes
Post Request to Waive Stipulated Penalties for CD 5.3 – Pump Station No. 0692 in PDR	Section V, para. 9	1 business day after submittal	4/19/2023	Yes
Completion of CD 1.10 Odor Control	Section VI, para. 19(i)	4/25/2023	4/19/2023	Yes
Submit 2023 Quarterly Report No. 1	Section IX, para. 32	5/1/2023	5/1/2023	Yes
Post 2023 Quarterly Report No. 1 in PDR	Section IX, para. 36	1 business day after submittal	5/1/2023	Yes
Force Majeure Delay Notification – Tropical Storm Warning (Hurricane Ian) Follow- up Letter	Section XI, para. 52 & Section XVII, para. 77	6/6/2023	6/6/2023	Yes
Post Force Majeure Delay Notification – Tropical Storm Warning (Hurricane Ian) Follow- up Letter in PDR	Section V, para. 9	1 business day after submittal	6/6/2023	Yes
Request for Time Extension and Project Status Update for CD CIP 2.15 Digester Plant 2	Section XI, para. 52 & Section XVII, para. 77	6/16/2026	6/16/2023	Yes
Post Request for Time Extension and Project Status Update for CD CIP 2.15 Digester Plant 2 in PDR	Section V, para. 9	1 business day after submittal	6/16/2023	Yes

Table 1-1 Completed CD Projects, Activities, Milestones, and Deliverables					
CD Projects, Activities, and Milestones	CD Reference	CD Deadline	Completion or Submittal Date	CD Compliant (Yes/No)	
Submit Sixth Annual FOG Control Program Review Report	Section VI, para. 19(a)	6/30/2023	6/30/2023	Yes	
Post Submit Sixth Annual FOG Control Program Review Report in PDR	Section IX, para. 36	1 business day after submittal	6/30/2023	Yes	

Table 1-2 Upcoming CD Projects, Activities, Milestones, and Deliverables in the Next Two Calendar Quarters				
CD Projects, Activities, and Milestones	CD Reference	CD Deadline	Anticipated Completion or Submittal Date	
Submit 2023 Quarterly Report No. 2	Section IX, para. 32	7/31/2023	7/31/2023	
Post 2023 Quarterly Report No. 2 in PDR	Section IX, para. 36	1 business day after submittal	1 business day after submittal	
Submit 2023 Semi-Annual Report No. 1	Section IX, para. 33	7/31/2023	7/31/2023	
Post 2023 Semi-Annual Report No. 1 in PDR	Section IX, para. 36	1 business day after submittal	1 business day after submittal	
Submit 2023 Quarterly Report No. 3	Section IX, para. 32	10/31/2023	10/31/2023	
Post 2023 Quarterly Report No. 3 in PDR	Section IX, para. 36	1 business day after submittal	1 business day after submittal	
CD CIP 1.7 Digesters and Control Building	Section VI, para. 19(i)	11/21/2023	10/12/2023	

Table 1-3 is an "Issues Log" which includes issues that have been identified by WASD, Department of Regulatory and Economic Resources-Division of Environmental Resources Management ("RER-DERM"), EPA or FDEP with regard to the CD and any clarifications, decisions, or resolutions of these issues.

Table	Table 1-3 Issues Log					
Item	Date	Description	Resolution/Clarification/Decision			
1	7/20/2017	At the July 20, 2017 EPA/FDEP/ WASD CD Program Update Meeting, WASD proposed a scope modification for CD CIP 5.9 Replacement of Plumbing and Electrical Equipment at PS 0301.	The scope modification request for CD CIP 5.9, included the construction of a new Submersible PS, which exceeded the CD description and as such will require a revision to the CD Appendix D CD CIP 5.9 schedule. After the presentation, EPA/FDEP requested a formal request for the proposed change. On July 28, 2017, the County sent EPA/FDEP an official scope modification request for CD CIP 5.9 Replacement of Plumbing and Electrical Equipment. On October 16, 2019, the County redistributed the scope modification for CD CIP 5.9 letter as requested by EPA. This item is pending final decision.			
2	2/13/2018	On February 13, 2018, the County advised EPA, FDEP and Department of Justice (DOJ) that the Public Document Repository (PDR) site would be migrated to a Microsoft cloud-based system. WASD communicated to EPA and FDEP that their Public Information Office (PIO) will continue to provide access to deliverables digitally. Upon request for hard copies, the PIO will provide in accordance with public records law.	On February 14, 2018, EPA, DOJ and FDEP did not object to the proposed migration. Once effective, this migration of PDR site will be included in the next Status Report to the Court. On August 1, 2019, the County electronically notified the EPA/FEP that the PDR was unavailable to the public for an estimated four (4) days due to a server failure. The new cloud-based PDR system was put into production on July 31, 2019 and by August 1, 2019 most of the library was restored. On October 4, 2019, the County submitted a letter detailing the timeline of the breach in PDR compliance.			

Table	Table 1-3 Issues Log					
Item	Date	Description	Resolution/Clarification/Decision			
3	4/19/2018	At the April 2018 CD Program Update Meeting, WASD mentioned that there will be an amendment to the County Ordinance regarding the time a business must connect to a public lateral. In line with federal laws, it will be modified to reflect one (1) year. There is reference in Appendix E Supplemental Environmental Project Plan of the CD, however, indicating a different timeframe, i.e., "Pursuant to existing regulations, businesses will have ninety (90) days to abandon their septic systems and connect to the public laterals."	EPA stated there may be a need to change that language in the CD and that the matter would be discussed with the DOJ. On December 19, 2019, the County provided SEP CD Language to EPA that is under consideration by DOJ. At the December 2020 CD Program Update Meeting, EPA requested to resend information of the SEP language changed by the Ordinance. The information was resent on December 17, 2020. This item is pending final decision.			
4	4/19/2018	At the January 24, 2017 monthly meeting, WASD mentioned that the Ocean Outfall Legislation Program is in the process of developing the Conceptual Memorandum. After the development of that Report the change of scope for CD CIP 2.14 CDWWTP Digesters Plant 1 will be submitted to EPA/FDEPA. At the April 2018 CD Program Update Meeting, WASD reported that the complete rehabilitation of Plant 2 Clusters 1, 2, and 3 under CD CIP 2.15 will provide full digestion treatment capacity required for CDWWTP and no improvement for CD CIP 2.14 is anticipated for both the CD and Ocean Outfall Legislation Program (OOL). EPA/FDEP requested that WASD submits a Request for Material Change for CD CIP 2.14.	WASD submitted a Request for Material Change for CD CIP 2.14 to EPA/FDEP on May 21, 2018. The County requested that CD CIP 2.14 be cancelled and deleted from Appendix D-2 of the CD. FDEP has requested to complete testing of Plant 2 Cluster 1 prior to making a decision. The startup and testing of Cluster 1 is currently in progress and the final results are expected at the end of October 2022. This item is pending final decision.			
5	12/19/2019	EPA/FDEP to prioritize the review of the CMOM Program Implementation Schedule.	At the December 19, 2019 CD Program Update Meeting, WASD requested an update on the status of the approval for CMOM Program Implementation Schedule submitted on August 6, 2018. Brad Ammons (EPA) committed to prioritize the review of the CMOM Program Implementation Schedule. A revised CMOM Program Implementation Schedule was submitted on May 19, 2021. At the June 2020 CD Program Update Meeting, FDEP suggested that the County update the CMOM Program Implementation Schedule to include			

Table	Table 1-3 Issues Log				
Item	Date	Description	Resolution/Clarification/Decision		
			language that establishes that the updated schedule is valid if approval is given by target date and language for approval delay procedure. The County provided a revised CMOM Implementation scheduled on March 19, 2021. This item is pending review by EPA and FDEP.		
6	2/20/2020	EPA/FDEP to consider WASD's request to discontinue the Semi-Annual Reporting as per CD Sect. IX Paragraph 33.	In the February 2020 CD Program Update Meeting, WASD requested EPA and FDEP consider discontinuing the Semi-Annual Reporting as per CD Section IX, Paragraph 33: "Six year from the Effective Date of the CD and each subsequent year until termination, the United States, FDEP and Miami-Dade agree to consider whether to discontinue the Semi-Annual Reports." At the April 2020 CD Program Update Meeting, FDEP stated that they had no objection in discontinuing the Semi-Annual Reports. At the June 2020 CD Program Update Meeting, the County advised EPA/FDEP that this request was placed on hold for the time being.		
7	5/27/2021	Outstanding Force Majeure and Potential Delay Stipulated Penalties	On May 27, 2021, the County, EPA, DOJ, and FDEP met to discuss a list of projects that required additional information in order to make a determination as to whether Stipulated Penalties would be assessed, reduced, or not assessed at all. On August 13, 2021, the County submitted a letter with the requested information on each project, and on December 3, 2021, the County submitted a Supplemental Letter to the 2021 Quarterly Report No. 3. On May 2, 2022, the County submitted a response letter to EPA and FDEP with Additional Information on CD Projects with Force Majeure and Delay Notifications. The County continues to provide project updates as Appendix B of the Quarterly Reports.		

Table	Table 1-3 Issues Log					
Item	Date	Description	Resolution/Clarification/Decision			
8	4/7/2022	Request for Time Extension and Project Status Update Notification for CD Appendix D-2, Capital Improvement Project 1.5 - Effluent Pump Station	On April 7, 2022, the County submitted a Request for Time Extension and Project Status Update Notification for CD Appendix D-2, Capital Improvement Project 1.5 - Effluent Pump Station (SDWWTP) due to unforeseen conditions discovered during construction and subsequent procurement and supply chain delays experienced during construction.			
			On December 7, 2022, the County submitted a Request for Time Extension due to Force Majeure and a request to waive any potential stipulated penalties associated with the delays in project completion, if any. This item is pending a final review by EPA and FDEP.			
9	5/19/2022	EPA's Request for Additional Information on Force Majeure and/or Delay Notification Letter received in March 2022.	At the May 2022 CD Program Update Meeting it was discussed that the County submitted a response letter to EPA and FDEP Request for Additional Information on CD Projects with Force Majeure and Delay Notifications on May 2, 2022. This item is pending review by EPA and FDEP.			
10	10/12/2022	Force Majeure Notification for Consent Decree Appendix D-2, Capital Improvement Projects in Construction due to Tropical Storm Warnings (Hurricane Ian)	On October 12, 2022, the County submitted a Force Majeure Delay Notification for Projects in Construction with Force Majeure Delay Claims due to Tropical Storm Warnings from Hurricane Ian.			
			On June 6, 2023, the County submitted a Force Majeure Delay Notification Follow-Up Letter for the Projects in Construction with Force Majeure Delay Claims due to Tropical Storm Warnings from Hurricane Ian. This item is pending review by EPA and FDEP.			

Table	Table 1-3 Issues Log				
Item	Date	Description	Resolution/Clarification/Decision		
11	11/4/2022	Force Majeure Notification for Consent Decree Appendix D-2, Capital Improvement Projects CD 3.3 Oxygenation Trains, and CD 3.4 Oxygen Production at the NDWWTP	On November 4, 2022, the County submitted a Force Majeure Delay Notification for CD 3.3 and 3.4 projects that experienced a Force Majeure delay during the County's competitive procurement process. The two (2) responsive bidders elected to formally withdraw their bids during the final stages of contract negotiation. The County must reassess the bid package before re-advertising the project and will provide an update to EPA and FDEP.		
12	12/28/2022	Request for Time Extension and Project Status Update for CD Appendix D-2, Capital Improvement Projects 1.6, 1.8, 2.12, 2.13, 2.16 and 2.18 – Thickening and Dewatering Projects at the SDWWTP and CDWWTP	On December 28, 2022, the County submitted a Request for Time Extension and Project Status Update for CD 1.6 South District Wastewater Treatment Plant (SDWWTP) Gravity Sludge Thickening Facility, CD 1.8 SDWWTP Dewatering Facility, CD 2.12 Central District Wastewater Treatment Plant (CDWWTP) Gravity Sludge Thickeners Plant 1, CD 2.13 CDWWTP Gravity Sludge Thickeners Plant 2, CD 2.16 CDWWTP Dewatering Facility and CD 2.18 CDWWTP Odor Control Systems projects which experienced several delays throughout its execution and requested a time extension. This item is pending review by EPA and FDEP.		
13	1/30/2023	Request to Waive Stipulated Penalties for COVID-19 Force Majeure Delay for CD Appendix D-2, Capital Improvement Project 5.9 New Pump Station No. 0301	On January 30, 2023, the County submitted a Request to Waive Stipulated Penalties for COVID-19 Force Majeure Delay for CD Appendix D-2, Capital Improvement Project 5.9 New Pump Station No. 0301 experienced during the Final Acceptance Testing Phase and missed the compliance date by one (1) day. This item is pending review by EPA and FDEP.		
14	3/2/2023	Request to Waive Potential Stipulated Penalties CD Appendix D-2, Capital Improvement Project 3.6 Disinfection at NDWWTP	On March 2, 2023, the County submitted a Request to Waive Potential Stipulated Penalties CD Appendix D-2, Capital Improvement Project 3.6 Disinfection for project delays attributed to Force Majeure events and unforeseen circumstances experienced during construction. This item is pending review by EPA and FDEP.		

Table	Table 1-3 Issues Log				
Item	Date	Description	Resolution/Clarification/Decision		
15	4/19/2023	Request to Waive Potential Stipulated Penalties CD Appendix D-2, Capital Improvement Project 5.3 Pump Station No. 0692	On April 19, 2023, the County submitted a Request to Waive Potential Stipulated Penalties CD Appendix D-2, Capital Improvement Project 5.3 Pump Station No. 0692 for project delays attributed to Force Majeure events and additional delays experienced during construction. This item is pending review by EPA and FDEP.		
16	6/16/2023	Request for Time Extension and Project Status Update Notification for CD Appendix D-2, Capital Improvement Project 2.15 Digesters Plant 2	On June 16, 2023, the County submitted a Request for Time Extension and Project Status Update Notification for CD Appendix D-2, Capital Improvement Project 2.15 Digesters Plant 2. This project experienced several unforeseen and complex delays during construction, and in the extended startup and commissioning period. This item is pending review by EPA and FDEP.		

2.0 Introduction

2.1 Purpose

On June 6, 2013, the CD was lodged with the United States District Court for the Southern District of Florida ("Court"). The Effective Date of the CD is December 6, 2013 (six (6) months after the date of lodging). On April 9, 2014, the Court approved a CD with the United States of America, the Florida Department of Environmental Protection, and the State of Florida. Pursuant to Section IX of the CD, the County is required to submit a Semi-Annual Report to EPA and FDEP. The County has prepared this Semi-Annual Report to satisfy the reporting requirements found in Paragraph 33 of the CD.

2.2 Requirements

As detailed in Section IX of the CD, the County is required to report the following information concerning compliance with the remedial actions set forth under the CD:

- 1. A description of projects and activities completed, and milestones achieved during the previous two (2) Calendar Quarters pursuant to the requirements of the CD, in Gantt chart or similar format, including a description of the status of compliance or non-compliance with the requirements of this CD and, if applicable, the reasons of non-compliance;
- 2. A summary of significant projects and activities anticipated to be performed, and milestones anticipated to be achieved, in the successive two (2) Calendar Quarters to comply with the requirements of the CD, in Gantt or similar format;
- 3. The amount, recipient, and the date of transfer or use during the previous two (2) Calendar Quarters of funds obtained by the County from the collection of sewer rates for any purpose not related to the management, operation, or maintenance of the Sewer System or to any capital improvement needs of the Sewer System that is required to be tracked and reported pursuant to the Financial Analysis Program set forth in Subparagraph 19(j)(v) of the CD;
- 4. Any additional information the County determines is appropriate to demonstrate that the County is implementing the remedial actions required under the CD in an adequate and timely manner.

2.3 Reporting Schedule

Pursuant to Paragraph 33 of the CD, Semi-Annual Reports are to be submitted to the EPA and FDEP beginning one (1) month after the first two (2) Calendar Quarters following the Effective Date of the CD, and one (1) month after each subsequent two (2) Calendar Quarters until termination of the CD. Since the Effective Date of the CD is December 6, 2013, the first Semi-Annual Report was submitted on July 30, 2014, according to the above requirement. Subsequent Semi-Annual Reports are being submitted pursuant to Paragraph 33 of the CD. Six (6) years from

the Effective Date of the Consent Decree and each subsequent year until termination, the United States, FDEP, and the County agree to consider whether to discontinue the Semi-Annual Reports. If the United States, FDEP and the County agree to discontinue the Semi-Annual Reports, such modification shall be considered a non-material change to this CD pursuant to Section XX (Modification); and the information required in Subparagraphs 33(a) through (d) in the CD shall then be included in each Annual Report submitted pursuant to Paragraph 34 of the CD and shall cover the applicable Calendar Year rather than two (2) Calendar Quarters.

2.4 Reporting Structure

Work progress is presented in the body of the Report in a narrative format, as well as, in Tables found in Appendix A. The narrative includes a brief description of each CD project, as well as any activities completed or milestones that were achieved in the previous two (2) Calendar Quarters and those anticipated to be completed in the next two (2) Calendar Quarters. In addition to these descriptions, a schedule containing each of the projects in Gantt chart format is provided in Appendix B.

3.0 Work Progress

3.1 Continuation of Capacity, Management, Operations and Maintenance ("CMOM") Programs of the First Partial Consent Decree and Second and Final Partial Consent Decree – Paragraph 18

A summary of the continuing CMOM programs and their status for the previous two (2) Calendar Quarters and the next two (2) Calendar Quarters can be found in Table A-1.1 in Appendix A, Work Progress Tables.

3.2 New CMOM Programs – Paragraph 19(a) through (h), (j)

A summary of the new CMOM programs in Paragraphs 19(a) through (h), (j) and their status for the previous two (2) Calendar Quarters and the next two (2) Calendar Quarters can be found in Table A-2.1 in Appendix A, Work Progress Tables.

3.2.1 Specific Capital Improvement Projects ("CIPs") Program – Paragraph 19(i)

Based on previous investigations the County identified certain rehabilitation projects that are intended to address conditions currently causing SSOs or contributing to National Pollutant Discharge Elimination System (NPDES) permit violations. In accordance with Paragraph 19(i), these specific capital improvements are identified and described in the Work Plan set forth in Appendix D of the CD. A summary of these CIPs and their status for the previous two (2) Calendar Quarters and the next two (2) Calendar Quarters can be found in Work Progress Tables A-3.1, A-3.2 and A-3.3 for the WWTPs, Tables A-4.1 and A-4.2 for the Wastewater Collection and Transmission Lines (WCTL) and Table A-5.1 for the Sewer Pump Station Systems in Appendix A.

3.3 Supplemental Environmental Project Plan

This project was performed pursuant to Section VIII and Appendix E of the CD. The construction of the Supplemental Environmental Project (SEP) reached completion on December 26, 2018, ahead of the CD Compliance deadline of November 18, 2019. The County installed at least seven thousand six hundred sixty (7,660) linear feet of new gravity sewer mains within an industrial area which had no access to sanitary sewers and relied on septic systems.

The SEP Completion Report was submitted on the CD Compliance deadline of December 18, 2019. The EPA and FDEP review and approval of the SEP Completion Report is pending. Some of the properties required to connect were able to establish sewer connections. After being impacted by the Pandemic, RER-DERM has reinitiated enforcement actions for SEP property owners with overdue Notice of Required Connection (NORC). The list of properties that have received NORC letters and those that have connected to date is presented in the connection database spreadsheet included as Appendix D.

4.0 Additional Information

According to Paragraph 33(d), this report shall include "any additional information the County determines is appropriate to demonstrate that Miami-Dade is implementing the remedial actions required under this Consent Decree in an adequate and timely manner."

4.1 State's Ocean Outfall Legislation

In 2008, the Florida Legislature enacted a law requiring all wastewater facilities in southeast Florida utilizing ocean outfalls for disposal of treated wastewater to reduce nutrient load discharges, cease the normal use of outfalls, and expand reuse systems, all by the end of 2025. The primary approach to reduce outfall use is to install new injection wells at North and Central District WWTPs.

The EPA, FDEP, and the County acknowledged that the implementation of the Ocean Outfall Legislation (OOL) may impact the scope of scheduling certain CIPs identified in the Consent Decree Appendix D. Pursuant to Paragraph 19(i), any modifications agreed upon in writing by the EPA, FDEP, and the County to this list of projects or schedules set forth in Appendix D shall constitute a non-material change to the Consent Decree as set forth in Section XX (Modification).

The following progress was completed during the reporting period.

• The two (2) industrial wells at the CDWWTP have been operating at full capacity. These industrial wells reduced about 34 to 36 mgd from the outfall discharge each month. The CDWWTP construction is progressing on drilling the first seven (7) of nine (9) new Class I municipal injection wells. Six (6) injection wells have been completed and the four (4) monitoring wells are complete. The final injection well in the first contract (of 7 wells) is under construction and will finish by end of summer. The final two (2) injection wells are permitted, and construction mobilization has started on the next well. All injection well construction is scheduled to be completed by the end of 2024.

The design of the municipal well pump station was revised to account for other project design changes and the revised permit drawings are now under review. The updated Stormwater Master Plan is complete, and the permit application is in development. The CDWWTP Electrical Distribution Building 2 (EDB2) is in procurement and construction NTP is scheduled for late 2023. FDEP air permitting for EDB2 is proceeding. The design task order for the Outfall and Effluent Transfer Pump Station is in progress.

NDWWTP's four (4) existing injection wells are continuing to function at near maximum capacity, and substantial outfall flow diversion is being achieved (50 to 70 percent reduction of daily flow). The NDWWTP initial projects included installation of new injection wells on the upland portion of the site. Five (5) new Class I municipal injection wells at NDWWTP are designed and permitted (UIC). The drilling contractor finished one (1) injection well and is

working on drilling and testing the four (4) remaining injection wells concurrently. The injection wells construction is 70 percent complete.

The NDWWTP wetland Environmental Resource Permit, Miami-Dade Class I, and Section 404 Individual Permit (state and federal dredge and fill), were issued, including modifications allowing for additional subsurface investigations (404 Permit). The investigations of geotechnical and groundwater conditions in the wetlands were not allowed by Miami-Dade Regulatory and Economic Resources (RER) until the wetland permits were issued. The partial clearing for the geotechnical borings is about 75 percent complete (end of June 2023). The additional subsurface investigations are currently underway. The Site Preparation and Stormwater Pond Project is in procurement.

	Table A-1.1 Continuation of CMOM Programs of the First Partial Consent Decree and the Second and Final Consent Decree					
Paragraph	Project Name	Project Description	Actions Completed During Previous Two (2) Calendar Quarters	Anticipated Actions to Be Performed in the Next Two (2) Calendar Quarters		
			Continued with the automatic monitoring and tracking of the monthly Elapsed Time (ET) submittals from each Volume Sewer Customer Utility.	Continue with the automatic monitoring and tracking of the monthly Elapsed Time (ET) submittals from each Volume Sewer Customer Utility.		
			Placed automatically under Initial Moratorium (IM) Pump Station basins that exceeded the maximum 10 hours pursuant to the Nominal Average Pump Operating Time (NAPOT).	Continue placing automatically under Initial Moratorium (IM) Pump Station basins that exceed the maximum 10 hours pursuant to the Nominal Average Pump Operating Time (NAPOT).		
	Treatment Capacity Program is being implemented in accordance with Paragra 18(a) of the CD. This program was undertaken to ensure that adequate transmission and treatment Capacity Program within the County. Pursuant to Appendix the CD; monthly capacity certification repare prepared by RER-DERM and kept or	The Adequate Pumping, Transmission and Treatment Capacity Program is being implemented in accordance with Paragraph 18(a) of the CD. This program was undertaken to ensure that adequate transmission and treatment Capacity Program within the County. Pursuant to Appendix A of the CD; monthly capacity certification reports are prepared by RER-DERM and kept on file by WASD. Upon request, these reports will be provided to EPA/FDEP.	 Placed automatically under Incomplete Moratorium (IN) Pump Station basins that failed to submit ET readings or not submitted by the 14th of the following month, as required by the Miami-Dade County Code. 	Continue placing automatically under Incomplete Moratorium (IN) Pump Station basins that fail to submit ET readings or do not submit them by the 14th of the following month, as required by the Miami-Dade County Code.		
				3.1 Used the PS Database to automatically generate and send Notification Letters to all Utilities and Private systems that failed to submit ETs.	3.1. Continue using the application to issue/send automatic enforcement notifications when utilities or Private PS fail to submit ET Data on time.	
18(a)			Continued to use the WEB application for the monthly submittal and tracking of the ET readings to automatically place pump station basins under Incomplete Moratorium (IN) every time a Triplicate Reading was detected.	4. Continue to use the WEB application for the monthly submittal and tracking of the ET readings to automatically place pump station basins under Incomplete Moratorium (IN) every time a Triplicate Reading is detected.		
			4.1 Used the PS Database to automatically generate and send Notification Letters to all Utilities and Private systems when TRIPLICATE ET readings were reported.	4.1 Coordinate with IT to further enhance the PS database.		
			5. Continued generating the monthly NAPOT Status & Sewer Allocation reports for all Utilities and Building Officials. All Utilities and Building Officials were previously notified of how to access the NAPOT Status on the WEB, by using the PS Estimator WEB Application.	& Sewer Allocation reports to Utilities and Building Officials for submittal to WASD for storing in		
			Sewer Allocations were de-allocated manually for municipalities according to their monthly reports as submitted to RER-DERM.	6. Continue manually de-Allocations for all municipalities according to their completed monthly reports submitted to RER-DERM.		
			6.1 Completed automatic de-allocations of reserved flows for projects that are 10 yrs. or more in the system.	6.1 Continue coordination with IT Department to create a WEB Application to allow Building Officials to report on-line the monthly De-Allocation report.		
			6.2 Completed automatic de-allocations of reserved flows for projects that are less than or equal to 500 GPD and are more than 5-yrs. in the system.	6.2 Continue automatic de-allocations of reserved flows for projects that are less than or equal to 500 GPD and are more than 5-yrs. in the system.		

	Table A-1.1 Continuation of CMOM Programs of the First Partial Consent Decree and the Second and Final Consent Decree					
Paragraph	Project Name	Project Description	Actions Completed During Previous Two (2) Calendar Quarters	Anticipated Actions to Be Performed in the Next Two (2) Calendar Quarters		
			7. Quarterly Utility Round Table (URT) Meetings were held virtually. During the previous quarter, two (2) meetings were held: March 29 and June 28, 2023.	7. Will meet virtually with the utility's representatives, PSO private permittees/owners and the Engineering consultants to discuss/review compliance issues. The next two (2) meetings are schedule for September 27 and December 13, 2023.		
			8. Continued to use the PS system/database to track PS basins, new or upgraded with 26 HP or larger, required to submit ET readings for ALL-PUMPS ON and Midnight-to 5 am hours.	8. Continue requiring/notifying all Utilities that propose or upgrade PS with 26 HP pumps, or larger, to submit ET readings for ALL-PUMPS ON and Midnight-to 5 am hours.		
		The Adequate Pumping, Transmission and Treatment Capacity Program is being implemented in accordance with Paragraph 18(a) of the CD. This program was undertaken to ensure that adequate transmission and treatment capacity exists within the County. Pursuant to Appendix A of the CD; monthly capacity certification reports are prepared by RER-DERM and kept on file by WASD. Upon request, these reports will be provided to EPA/FDEP.	 Continued to review Sanitary Sewer System Evaluations, or Amendments, submitted by the utilities. PS moratoriums were reverted as the utilities demonstrated compliance with the SSES, Code requirement of 5,000 GPDIM for the 2nd Cycle. 	 Continue to review Sewer System Evaluations Systems (SSES) reports or Amendments when submitted by the utilities. PS moratoriums will be reverted as the utilities demonstrate compliance with the SSES, Code requirement of 5,000 GPDIM. 		
	Adequate Pumping, Transmission and Treatment Capacity Program (continued)		9.1 Planned to continue the update of the 4th Cycle SSES Requirements / Guidelines. The 4th Cycle report will be due by 11/12/2032 for all the public utilities.	9.1 Continue the update of the 4th Cycle SSES Requirements / Guidelines. The 4th Cycle SSES report is due by 11/12/2032 for all public utilities.		
18(a)			9.2 Continued enforcement of utilities still pending to complete the SSES end Cycle.	9.2 Continue with enforcement of utilities still pending to complete the SSES end Cycle.		
			9.3 Planned to start reviews of the Utilities SSES 3rd Cycle Report submittals.	9.3 Prepare to start reviews of the Utilities SSES 3rd Cycle Report submittals.		
			10. Continued the review of the GIS Water & Sewer As- Built / Atlases submitted by each Utility in January- 2022 in order to assure compliance with Code requirements.	10. Continue the review of the GIS Water & Sewer As-Built / Atlases submitted by each Utility in January 2023 in order to assure compliance with Code requirements.		
			10.1 DERM staff continued using the GIS Water & Sewer Atlases & As-Builts layers to determine Adequate Pumping, Transmission, and Treatment capacity, and other reviews/approvals requiring Water and Sewer information.	10.1 DERM staff will continue using the GIS Water & Sewer Atlases & As-Builts layers to determine Adequate Pumping, Transmission, and Treatment capacity, and other reviews/approvals requiring Water and Sewer information.		
			10.2 Upon completion of the Reviews of the GIS submittals, DERM scheduled meetings with Utilities to address and/or to correct issues encountered in the GIS files submitted in January 2023.	10.2 Upon completion of the Reviews of the GIS submittals, DERM will meet with the Utilities to address and/or to correct issues encountered in the files submitted in 2023.		
			10.3 DERM reviewed the reports submitted in June from all VSCO utilities regarding Non-Vacant properties not connected to public water/sewer.	10.3 DERM will continue the review of the reports submitted in June 2023 from all VSCO utilities regarding Non-Vacant properties not connected to public water/sewer.		

	Table A-1.1 Continuation of CMOM Programs of the First Partial Consent Decree and the Second and Final Consent Decree				
Paragraph	Project Name	Project Description	Actions Completed During Previous Two (2) Calendar Quarters	Anticipated Actions to Be Performed in the Next Two (2) Calendar Quarters	
18(a)	Adequate Pumping, Transmission and Treatment Capacity Program (continued)	The Adequate Pumping, Transmission and Treatment Capacity Program is being implemented in accordance with Paragraph 18(a) of the CD. This program was undertaken to ensure that adequate transmission and treatment capacity exists within the County. Pursuant to Appendix A of the CD; monthly capacity certification reports are prepared by RER-DERM and kept on file by WASD. Upon request, these reports will be provided to EPA/FDEP.	Plan(s) (CAP) to bring basin Nominal Average Pump Operating Time (NAPOT) below the 10 hours. 11.1 DERM completed coordination with IT staff to further enhance the PS database to place PS under moratoriums automatically. 12. Continued Electronic reviews for construction permits pertaining to new or upgrades of Domestic	11. Continue Updating Moratorium status of PS basins for which the utilities completed and certified the Corrective Action Plan(s) (CAP) to bring basin Nominal Average Pump Operating Time (NAPOT) below 10 hours. 11.1 DERM will continue working with IT staff to enhance the PS database to further enhance the PS database. 12. Continue electronic reviews for new construction permits or upgrades of Domestic Wastewater Collection and Transmission systems for ALL utilities within the Miami-Dade County service areas.	
18(b)	Pump Station Remote Monitoring Program	The Pump Station Remote Monitoring Program is being implemented in accordance with Paragraph 18(b) of the CD. The continuing program involves the installation and operation of remote monitoring equipment in all Pump Stations in the Wastewater Collection and Transmission System (WCTS) within 6 months after the County becomes operationally responsible for Pump Station. The pump station monitoring system shall continuously monitor, report and transmit data.		Work on the program is ongoing and will continue beyond June 30, 2023.	
18(c)	Wastewater Collection and Transmission System Model	The model assists in the development and implementation of CMOM programs to optimize transmission capacity and to evaluate the impact of I/I rehabilitation	A consultant was awarded a Professional Service Agreement for this work, and their first assignment has been authorized and is in progress. The first assignment includes model network validation and partial calibration of one of the critical service areas, Pump Station #1 and #2. Model network validation is in progress, all pump stations curves are being reviewed and updated, along with network updates and operational changes.	validation is ongoing and expected to be completed on 12/26/2023. Partial calibration of one of the critical service areas, Pump Station #1 and #2 will be prioritized to identify immediate needs for the system, expected to be completed on 12/11/2023.	

	Table A-1.1 Continuation of CMOM Programs of the First Partial Consent Decree and the Second and Final Consent Decree					
Paragraph	Project Name	Project Description	Actions Completed During Previous Two (2) Calendar Quarters	Anticipated Actions to Be Performed in the Next Two (2) Calendar Quarters		
18(d)	Spare Parts Program	The Spare Parts Program is being implemented in accordance with Paragraph 18(d) of the CD. This program is a continuing inventory management program for spare parts for the WCTS and WWTPs.	Work on the program has been ongoing.	The existing program will be enhanced as the new CMOM Programs are implemented. Work on the program is ongoing and will continue beyond December 31, 2023.		
			Monitored and tracked automatically the monthly submittal of the Elapsed Time (ET) readings from each Volume Sewer Customer utility.	Continue Monitoring and tracking automatically the monthly submittal of the Elapsed Time (ET) readings by each Volume Sewer Customer utility.		
	Volume Sewer Customer Ordinance Program	The VSC Program and the VSC Ordinance were amended in accordance with Paragraph 18(e) of the CD. The Purpose of this program is to eliminate or otherwise control SSOs from the WCTS and the collection and transmission systems of present and future VSCs. Revisions are to be made to the VSC Program and the VSC Ordinance and submitted to EPA/FDEP for approval prior to implementation.	2. Placed automatically under Moratorium Pump Stations (PS) basins under the jurisdiction of the Volume Sewer Customer utilities that exceeded the maximum 10 hours pursuant to the Nominal Average Pump Operating Time (NAPOT).	2. Continue placing automatically under Moratorium Pump Station (PS) basins under the jurisdiction of the Volume Sewer Customer utilities that exceed the maximum 10 hours pursuant to the Nominal Average Pump Operating Time (NAPOT).		
			3. Placed automatically under Incomplete Moratorium (IN) Pump Station basins that failed to submit ET readings or do not submit them by the 14th of the following month, or if TRIPLICATE readings detected, as required by the Miami-Dade County Code.	3. Continue placing automatically under Incomplete Moratorium (IN) Pump Station basins that fail to submit ET readings or do not submit them by the 14th of the following month, or if TRIPLICATE readings detected, as required by the Miami-Dade County Code.		
18(e)			3.1 Used the completed automatization of the WEB ET Application to generate and send Notification Letters to all Utilities and Private systems when they fail to submit ETs.			
			4. Updated Moratorium status of PS basins under the jurisdiction of the Volume Sewer Customer utilities for which the utility completed and certified the Corrective Action Plan(s) (CAP) to bring basin Nominal Average Pump Operating Time (NAPOT) below the 10 hours.	4. Continue updating Moratorium status of PS basins under the jurisdiction of the Volume Sewer Customer utilities for which the utilities complete and certify the Corrective Action Plan(s) (CAP) to bring basin's Nominal Average Pump Operating Time (NAPOT) below the 10 hours.		
			 Created the Volume Sewer Customer Utilities monthly Nominal Average Pump Operating Time (NAPOT) Status Report. Moratoriums were updated accordingly. 	 Continue to generate the Volume Sewer Customer monthly Certification of Nominal Average Pump Operating Time (NAPOT) Status report. 		
			6. Continued to use the PS system/database to track PS basin Moratoriums related to SSOs.	6. Continue to use the PS system/database to track PS basin Moratoriums related to SSOs.		
			6.1 Completed enhancement of the PS Database to flag the PS if placed under moratorium for No ETs or Triplicate Readings, SSOs, SSES, other.	6.1 Continue coordination with IT to further enhance the automatization of the PS moratoriums due to other conditions, like SSOs, SSES, Triplicate, other.		

	Table A-1.1 Continuation of CMOM Programs of the First Partial Consent Decree and the Second and Final Consent Decree					
Paragraph	Project Name	Project Description	Actions Completed During Previous Two (2) Calendar Quarters	Anticipated Actions to Be Performed in the Next Two (2) Calendar Quarters		
18(e)	Volume Sewer Customer Ordinance Program (continued)	The VSC Program and the VSC Ordinance were amended in accordance with Paragraph 18(e) of the CD. The Purpose of this program is to eliminate or otherwise control SSOs from the WCTS and the collection and transmission systems of present and future VSCs. Revisions are to be made to the VSC Program and the VSC Ordinance and submitted to EPA/FDEP for approval prior to implementation.	 Issued enforcement letters or RFIs for SSO events reported or documented by DERM personnel, as needed. 1 Placed Moratoriums on basins that experienced multiple SSOs, in order to minimize or prevent additional SSOs. 2 Completed the Installation of 192 Smart Cover Technology Units in manholes experiencing SSOs events and within the Stormwater Drainage Area C-6 and C-7. The objective was to assist the utilities and to prevent additional SSOs. Continued to review the Volume Sewer Customer's Sanitary Sewer System Evaluations (SSES), or Amendments, submitted by the Volume Sewer Customer utilities. Moratoriums status was reverted as the utilities demonstrated compliance with the SSES, Code requirement of 5,000 GPDIM. An Moratoriums remain in place for several PS basins under the jurisdiction of Homestead, OpaLocka, Hialeah and North Bay Village, for failure to demonstrate compliance and/or provide support documentation. Staff prepared to start the reviews of the SSES 3rd Cycle submitted on November 12, 2022. Followed-up on the enforcement action against utilities that reported SSOs during this period. Moratoriums were placed on repeat SSO to prevent future discharges subject to the utility implementation of corrective actions. Virtual Meetings continued to be held with the Utility/Municipal Officials during this period. 	minimize SSOs adversely impacting the environment and/or surface waters of the United States. 8. Continue to review the Volume Sewer Customer's Sanitary Sewer System Evaluations (SSES), or Amendments, as submitted. 8.1 PS moratoriums will be reverted if the utilities demonstrate compliance with the 5,000 GPDIM SSES Code requirement or the moratorium status remains if the utility does demonstrate compliance. 8.1.a Continue with enforcement of the utilities failing to submit the support documentation demonstrating compliance with the 5,000 GPDIM standard with the SSES 2nd Cycle. The utilities are: Homestead, Opa-Locka, Hialeah and North Bay Village.		

	Table A-1.1 Continuation of CMOM Programs of the First Partial Consent Decree and the Second and Final Consent Decree					
Paragraph	Project Name	Project Description	Actions Completed During Previous Two (2) Calendar Quarters	Anticipated Actions to Be Performed in the Next Two (2) Calendar Quarters		
18(e)	Volume Sewer Customer Ordinance Program (continued)	The VSC Program and the VSC Ordinance were amended in accordance with Paragraph 18(e) of the CD. The Purpose of this program is to eliminate or otherwise control SSOs from the WCTS and the collection and transmission systems of present and future VSCs. Revisions are to be made to the VSC Program and the VSC Ordinance and submitted to EPA/FDEP for approval prior to implementation.	11. Implemented automatic De-Allocations of reserved flows that have been in the database for 10 years or more and projects with more than or equal 500 GPD and more than 5-year. This process provided additional flow capacity for new/future developments. 11.1 Performed manual De-Allocations of reserved flows that have been in the database for projects completed, expired, canceled or CO'ed. 12. As needed, met with all Volume Sewer Customer utilities and/or representatives that participated in the two (2) Virtual URT Meetings held during the last two (2) Quarters in 2022. 13. Reviewed Annual and Semi-annual reports submitted by the Volume Sewer Customer Utilities, which include Illicit Stormwater Connections, SSES and CMOM work related reports. 14. Completed reviews of the GIS WASD As-Built / Atlases submitted by each Volume Sewer Customer Utility in January 2023 to assure compliance with Code requirements. 15. Continued with the inspection program of all public and private sanitary sewer pump stations in the County. 15.1 DERM initiated enforcement actions for violations/deficiencies identified during the inspections. 16. Due to Staffing shortages the reviews of the Sanitary Sewer System Model Survey/Report received from each Volume Sewer Customer Utilities reviews could not be completed. 16.1 Interviewed candidates for new staffing positions. Some personnel were hired. Additional positions advertised. 17. Due to staff shortages the review of televising	11. Continue to De-Allocate reserved flows that have been in the database for 10 years and project of 500 GPD or less that are more than 5-years. This process will provide additional flow capacity for new/future developments. 11.1 Continue performing manual De-Allocations of reserved flows for projects completed, expired, canceled or CO'ed. 12. Continue to use Virtual URT meetings with all Volume Sewer Customer utilities to share or inform about Code Requirements, Deadlines, Compliance status, and ways to improve efficiency in all programs involving the sanitary sewer systems. 13. Review the Annual and Semi-Annual reports as submitted by the Volume Sewer Customer Utilities, for Illicit Stormwater Connections, SSES and CMOM work related reports. 14. Continue reviews of the GIS WASD As-Built / Atlases submitted by each Volume Sewer Customer Utility to assure compliance with Code requirements. Will schedule meetings as necessary. 15. Continue with the inspection program of all public and private sanitary sewer pump stations. 15.1 Plan Inspection of properties that obtained Sewer Extension permits and the permit has expired. 16. Plan to complete the hiring process of the new staff to assist with the reviews of the Sanitary Sewer System Model Survey/Report received from each Volume Sewer Customer Utilities as well as other reports. 16.1 Plan to complete hiring of field personnel to assist with the multiple field inspections.		
			reports received from the utilities having sanitary sewer collection and transmission systems within well field protection areas was not completed. However, DERM completed interviews of candidates for new staffing positions.	the televising reports received from the utilities having sanitary sewer collection and transmission systems within well field protection areas. Plan to complete hiring process of the new staffing to assist with the reviews.		

	Table A-2.1 New CMOM Programs					
Paragraph	Project Name	Project Description	Actions Completed During Previous Two (2) Calendar Quarters	Anticipated Actions to Be Performed in the Next Two (2) Calendar Quarters		
			Provided updated in-house training to FOG Control Technicians and Inspectors.	Provide updated in-house training to FOG Control Technicians and Pollution Control Inspectors.		
			Distributed Outreach flyers during inspections by FOG Technicians and inspectors, at the front Desk DERM Plan Review and at the front desk of the Water & Wastewater Division office.	Distribute Outreach flyers. Flyers will be distributed by DERM Plan Review, FOG Technicians/Inspectors, and Liquid Waste Transporters. Reevaluate our outreach for Food Service Establishment (FSE) in order to adapt to new challenges.		
		The Fats, Oils and Grease (FOG) Control Program is being implemented in accordance with Paragraph 19(a) of the CD. DERM is responsible for implementing and managing the FOG Control Program which regulates industrial and commercial sources of FOG. The Program involved the review, evaluation and revision of the County's previous FOG Control Program. An updated FOG Control Program and accompanying FOG Ordinance were approved by EPA and FDEP on September 7, 2017 and enacted by the Board of County Commissioners on February 21, 2018. The FOG Ordinance became effective March 5, 2018.		Continue FOG Outreach, including West Coast Inspectors Workshop (in-person). Virtual FOG and Utility Round Table meetings will continue.		
	Program is being implemented in accordance with Paragraph 19(a) of the CD. DERM is responsible for implementing and managing the FOG Control Program which regulates industrial and commercial sources of FOG. The Program involved the review, evaluation and revision of the Country's previous FOG Control Program. An updated FOG Control Program and accompanying FOG Ordinance were approved to EPA and FDEP on September 7, 2017 and enacted by the Board of County Commissioners on February 21, 2018. The FOG Ordinance		data from WASD and Pompano/Broward using the eManifest system.	4. Continue to receive monthly hauled waste disposal data from WASD and Pompano/Broward. Assign FOG Inspectors to run eManifest Reports and schedule inspections based on findings, depending on staffing.		
			Updated FSE FOG Operating Permit (GDO) conditions, and included training requirements.	5. Review FSE FOG Operating Permit (GDOs) conditions and update accordingly. Prior to issuance of permits there will be virtual outreach events to inform regulated community about changes to permit conditions and also to provide them with general information about their permits.		
19(a)			6. Continued enforcement and compliance assistance with Non-Grease Interceptors (NGIs) FSE. 100% of these facilities are under enforcement. Met with Enforcement Section staff and requested to prioritize these efforts.	 Continue enforcement (and compliance assistance) with NGIs FSE. Goal to achieve 100% compliance continues. Facilities that remain out of compliance (3.6%) will continue under enforcement until 100% compliance is achieved. 		
			Updates to the Liquid Waste Transporter (LWT) permit conditions were not completed this year. LWT permitting activities are being performed by the DERM team.	7. Review LWT Permit conditions and update accordingly, if needed. This is going to be an annual exercise. An outreach event to inform regulated community about changes and to have them familiarized with permit conditions will be scheduled every year before permit issuance. LWT permitting activities will be performed by the DERM team.		
		DERM continues oversight of monthly reports submitted by haulers to identify commingling of septage and FOG waste.	8. DERM continues oversight of septage and FOG commingling and exercises enforcement actions accordingly.			
			 Continued to receive eManifest from LWTs. LWTs not submitting eManifest were advised that their operating permit would not be renewed. 	Continue compliance assistance and enforcement for LWTs not using eManifest and/or operating without a valid operating permit.		

	Table A-2.1 New CMOM Programs					
Paragraph	Project Name	Project Description	Actions Completed During Previous Two (2) Calendar Quarters	Anticipated Actions to Be Performed in the Next Two (2) Calendar Quarters		
			10. Continued to perform and track FOG Construction Inspections, and to document inspection results to improve FOG Plan Review procedures.	10. Continue to perform and track FOG Construction Inspections Document inspection results to improve FOG Plan Review procedures.		
			11. Continued to track FOG Hot Spots and identify sources(s) and root cause(s). Continued to collect monthly accelerated FOG maintenance reports from utilities.	11. Continue to track FOG Hot Spots and identify sources(s) and root cause(s). Take enforcement as required to remedy FOG Ho Spots. Complaints will be reviewed and prioritized for inspections accordingly.		
			12. Continued to work with equipment manufacturers to get FOG Control Devices approved for FOG2.0.	12. Continue to work with equipment manufacturers to get FOG Control Devices approved for FOG2.0.		
19(a)	Paragraph 19(a) of the CD. DERM is responsible for implementing and managing the FOG Control Program which regulates industrial and commercial sources of FOG. The Program involved the review, evaluation and revision of Country's previous FOG Control Program. An updated FOG Control Program and accompanying FOG Ordinance were approved EPA and FDEP on September 7, 2017 and	The Fats, Oils and Grease (FOG) Control Program is being implemented in accordance with Paragraph 19(a) of the CD. DERM is responsible for implementing and managing the FOG Control Program which regulates industrial and commercial sources of FOG. The Program involved the review, evaluation and revision of the County's previous FOG Control Program. An updated FOG Control Program and accompanying FOG Ordinance were approved by EPA and FDEP on September 7, 2017 and enacted by The Board of County Commissioners on February 21, 2018. The FOG Ordinance became effective March 5, 2018.	Waste Transportation & Disposal Guidance Manual were not completed due to lack of staff.	13. Continue to random/flagged/other waste sampling reports and cross-referencing eManifest records to identify potential sources of non-complying waste, according with the LW-ST2.0 Liquid Waste Transportation & Disposal Guidance Manual. Also, review monthly FOG facility effluent sampling data for parameter trends. Also includes updating training requirements for disposal facilities. Implementation subject to staff availability.		
			14. Continued to track/record Key Performance Indicators and Performance Measures to evaluate and improve the FOG Control Program, to be used for the 6th FOG Control Program Annual Review Report.	14. Continue to track/record Key Performance Indicators and Performance Measures to evaluate and improve the FOG Control Program, to be used for the 7th FOG Control Program Annual Review Report.		
			 Preparation for the development of training programs for the 2024 permitting cycle for LWTs and Disposal Facilities. 	15. Develop or approve training programs for the 2024 permitting cycle for LWTs and Disposal Facilities.		
			16. Continued the Public Outreach program in collaboration with WASD.	16. Continue preparing and implementing Public Outreach program. Content for outreach material was designed by staff and sent to RER communications Department to develop door hangers and mail out materials. Distribution will be started as soon as finished.		
			17. Contacted local business improvement districts (BIDs) to improve the outreach for businesses. Invited to quarterly virtual outreach events.	17. Coordinate meetings with local business improvement districts (BIDs) to improve the outreach for businesses.		
		18. Continued working in collaboration with municipalities to reduce FOG impact in the Collection system, including sharing information and resources. Specifically City of Miami Beach, Town of Medley, North Miami, Coral Gables, and Opa-Locka.	18. Continue working in collaboration with municipalities to reduce FOG impact in the Collection system, including sharing information and resources. Specifically City of Miami Beach, Town of Medley, North Miami, Coral Gables, and Opa-Locka.			

	Table A-2.1 New CMOM Programs				
Paragraph	Project Name	Project Description	Actions Completed During Previous Two (2) Calendar Quarters	Anticipated Actions to Be Performed in the Next Two (2) Calendar Quarters	
			19. Continued quarterly coordination meetings with the disposal facility (WASD) for the Liquid Waste Transporters program.	19. Continue quarterly coordination meetings with the disposal facility (WASD) for the Liquid Waste Transporters program.	
			20. Continued enforcement (and compliance assistance) with FSEs to procure compliance with the current regulations. This includes unpermitted facilities, as well as existing facilities with FOG discharges over the minimum allowed, or not complying with operating permit conditions.	20. Continue enforcement (and compliance assistance) with FSEs to procure compliance with the current regulations. This includes unpermitted facilities, as well as existing facilities with FOG discharges over the minimum allowed, or not complying with operating permit conditions.	
		The Fats, Oils and Grease (FOG) Control Program is being implemented in accordance with	current 8,136 GDO permitted facilities. The program is in the process of filling vacant positions and pending	21. Continue to perform annual routine inspections to the current GDO permitted facilities. The program is in the process of filling vacant positions and pending approval of additional staff.	
19(a)	Fats, Oils and Grease Control Program (Continued) (Continued) Paragra Frogram comme involve County update accomme EPA ar	Paragraph 19(a) of the CD. DERM is responsible for implementing and managing the FOG Control Program which regulates industrial and commercial sources of FOG. The Program	22. DERM has started the implementation of the use of realtime level monitoring systems (e.g., SmartLevelTM/SmartCover). Hot Spots inspections are being performed by the SSO Response & Prevention Program in close coordination with the FOG Program Supervisors.	22. DERM will continue the implementation of realtime level monitoring systems (e.g., SmartLevelTM/SmartCover). Hot Spots inspections will continue to be performed by the SSO Response & Prevention Program in close coordination with the FOG Program Supervisors.	
		enacted by The Board of County Commissioners	23. Planned to implement inspections to residential areas identified by the Utilities as potential sources of FOG blockages.	23. Implement inspections to residential areas identified by the Utilities as potential sources of FOG blockages. Scheduled to start by 2023 by the SSO Response and Prevention Team.	
		on February 21, 2018. The FOG Ordinance became effective March 5, 2018.	reported as closed. Estimated that 50% of the total 3,701 facilities were expected to be inspected by 2022-2023,	24. Begin confirmation inspections to facilities reported as closed. Estimated that 50% of the total 3,701 facilities are expected to be inspected by 2023-2024, pending approval of additional staff. FOG Control Inspection Team currently working on Routine Inspections and complaint response. 25. Continue reviewing OL/CU/LBTR applications for FSEs to assure compliance with FOG Control Program regulations.	
		26. Continued reviewing construction plans for FSEs, to assure compliance with current regulations codified under 24-42.6(8) and (9).	26. Continue reviewing construction plans for FSEs, to assure compliance with current regulations codified under 24-42.6(8) and (9).		
			27. FOG Accelerated Maintenance Application was completed and implemented. Pending further testing by Municipalities.	27. Complete update and re-implementation of FOG Accelerated Maintenance Application. Pending ITD completion.	
			28. Performed inspections in response to SSOs due to grease.	28. Continue inspections in response to SSOs due to grease.	

	Table A-2.1 New CMOM Programs					
Paragraph	Project Name	Project Description	Actions Completed During Previous Two (2) Calendar Quarters	Anticipated Actions to Be Performed in the Next Two (2) Calendar Quarters		
19(b)	Sewer Overflow Response Plan	The SORP is a program for identifying and reporting SSOs. The SORP is being implemented in accordance with Paragraph 19(b). This Plan will establish timely and effective methods and means of responding to, cleaning up, and/or minimizing the impact of SSOs; timely reporting of the location, volume, cause, impact, and other pertinent SSO information to the appropriate regulatory agencies; and timely and effective notification of SSOs to potentially impacted public. In addition, the plan involves a reevaluation of the County's previous program.	Continued noiging monthly SSO evaluation meetings Continued use of the Consolidated SSO Database Continued development of the Building Backup Application.	Work on the program will include the activities listed in the CMOM Implementation Schedule and will continue.		
19(c)	Information Management System Program	The IMS Program is being developed in accordance with Paragraph 19(c). This Program will aid County managers and field supervisors to adequately track scheduled operational and maintenance activities; evaluate operations, maintenance, customer service and Sewer System rehabilitation activities and improve overall Sewer System performance.	Work on the program was ongoing: 1. Continued working on transitioning PCTS software from Proliance to e-Builder, to enhance Construction Contracts Management project close-out business practices. 2. Continued the development of CMOM performance measures and KPI tracking. Draft SORP KPIs have beer developed, with the development of the GSSOMP KPIs in process. 3. Continued enhancements of EAMS to improve maintenance processes and activities, including implementation of PFAC codes, maintenance checklists, incorporating monitored data for automating schedules, and deployment of mobile devices.	4.Continue MOR and DMR reporting implementation		
19(c)(x)	Geographic Information Systems Program	The GIS Program is being developed in accordance with Paragraph 19(c)(x). This Program will improve the existing map of the County's entire WCTS. The scope of work for this Program involves completing the estimated 1800 GIS backlog projects and estimated 2000 reported GIS data inconsistencies prior to June 7, 2017.		1. Finalizing GraniteNet video migration and preparing for new version 5.7 containing fixes and updates for previous issues. 2. The GIS integration of all projects conveyed and activated are being tracked. The metrics will be reported in the 2023 Semi-Annual Report. 3. Completed updates to current automated process. The GIS Hydraulic Model integration of all projects conveyed and activated are being tracked. Model data continues to be updated automatically monthly. Reviewing additional requirements as needed for modernization. The metrics will be reported in the 2023 Semi-Annual Report No. 2. 4. Developing and testing automated processes for updating Asbuilt submittals based on requirements for AutoCAD templates. Completed schema and finalizing automated processes. 5. Completed additional enhancements to the field cloud solution. Developing solution for simplifying source data updating process. Field staff training on-going.		

	Table A-2.1 New CMOM Programs				
Paragraph	Project Name	Project Description	Actions Completed During Previous Two (2) Calendar Quarters	Anticipated Actions to Be Performed in the Next Two (2) Calendar Quarters	
19(d)	Sewer System Asset Management Program	The Sewer System Asset Management Program is being developed in accordance with Paragraph 19(d). This Program will maintain a desired level of service for the County's Sewer System considering life cycle cost to ensure compliance with regulatory requirements and the CD.	Work on the program was ongoing: 1. Work with WASD staff and outside consultants to develop scope for the capture of asset inventory and condition assessment for the Pump Stations Division 2. Work with WASD staff and outside consultants to capture of asset inventory at the Wastewater Treatment Plants 3. Work with EAMS Division to facilitate input of asset inventory and conditions assessments within the department's asset management systems	Continue gathering asset inventory and conditions assessments and input information within the department's asset management systems. Work on the program will include the activities listed in the CMOM Implementation Schedule and will continue.	
19(e)	Gravity Sewer System Operations and Maintenance Program	The Gravity Sewer System Operations and Maintenance Program is being developed in accordance with Paragraph 19(e) of the CD. This Program will address SSOs, particularly those caused by FOG, roots and/or debris obstructions. The program will facilitate proper operation and maintenance activities associated with gravity mains in the WCTS.	Work on the program was ongoing: 1. Continued to deploy Smart Covers to "hot spots" to closely monitor and prevent SSOs. 2. CCTV contract to inspect gravity sewer mains for Pump Station 0002 is ongoing 3. WPO identified defects are in the process of repair. 4. Deploy of wastewater AMI on VFD	Work on the program will include the activities listed in the CMOM Implementation Schedule and will continue.	
19(f)	Pump Station Operations and Preventative Maintenance Program	The Pump Station Operations and Preventive Maintenance Program is being developed in accordance with Paragraph 19(f) of the CD. This Program will facilitate proper operation and maintenance activities associated with the Pump Stations within the WCTS.	Work on the Program was ongoing: 1. Finishing and approving the scope of work for the asset inventory and condition assessment for the Pump Stations Division (Work with WASD staff and outside consultants). 2. Completion of SOPs and work instructions for the following units within Pump Station Division: • Diesel Maintenance Unit: (5) SOPs and (4) work instructions • Wet-Well Rehabilitation Unit: (3) SOPs Work performed and completed by Quality Assurance & Quality Control Division in conjunction with Pump Stations Division	Projects and activities anticipated to be performed: 1. Begin the project for asset inventory and condition assessment (58 pump stations). 2. Continue the development of SOPs and work instructions for the following units within Pump Station Division: • Structural Trade • Submersible Repair Unit	

		Т	able A-2.1 New CMOM Programs	
Paragraph	Project Name	Project Description	Actions Completed During Previous Two (2) Calendar Quarters	Anticipated Actions to Be Performed in the Next Two (2) Calendar Quarters
19(g)	Force Main Operations, Preventative Maintenance and Assessment/ Rehabilitation Program	The Force Main Operations, Preventative Maintenance and Assessment/Rehabilitation Program is being developed in accordance with Paragraph 19(g) of the CD. This program will facilitate proper operations and maintenance activities associated with Force Mains within the WCTS. It will also help produce a criticality assessment of the structural integrity of its Force Mains and the risk of Force Main critical failure. The Force Main Rehabilitation/Replacement Program includes standard procedures for repairing, rehabilitating and replacing force mains.	Work on the Program was ongoing: 1. The Force Main Assessment Program is pending approval of the Criticality Assessment and Prioritization Report (submitted to the EPA/FDEP on July 17, 2018). 2. ARV program is ongoing.	Work on the Program will include the activities listed in the CMOM Implementation Schedule and will continue. Finalize the establishment of SOPs for the evaluation of soils, develop specifications for the use of inert materials, and develop standards for corrosion control options.
19(h)	WWTP Operations and Maintenance Program	The WWTP Operations and Maintenance Program is being developed in accordance with Paragraph 19(h) in the CD. This program will facilitate proper operation, maintenance and equipment replacement activities associated with the WWTPs.	waste trucks as a standard practice. The random sample collection practice and procedures used at the SDWWTP are in accordance with EPA's Handbook Guidance Manual for Control of Hauled Wastes EPA 833 B 98 003, Section 24-42.4 of the Miami-Dade Code, and the Hauled Waste Guidance Manual.	Work on the Program will include the activities listed in the CMOM Implementation Schedule. Over the next two quarters, the plants are working on three rehabilitation jobs as part of CMOM and Consent Decree. Continue gathering asset information to add or correct the inventory and input information within the department's asset management systems. RER-DERM/WASD Coordination Meetings will be held each quarter to discuss Hauled Waste Program and any issues or concerns related to illicit hauled waste or discharges to the plant or collection system. There will not be any new facilities or new assets coming online during the next two quarters of the year.
19(j)	Financial Analysis Program	The Financial Analysis Program is being implemented in accordance with Paragraph 19(j) of the CD. The purpose of this program is to effectively establish and track the sufficiency of funds for operations and maintenance, capital projects financing, and debt service coverage associated with the Sewer System, including, without limitation, the continued Work pursuant to the CD.	Work on the program was ongoing. Financial Analysis Program Report, which includes the expenditures for both operating and capital from FYTD October 2022 through March 2023 can be found in Appendix C.	Work on the program will include the activities listed in the CMOM Implementation Schedule and will continue.

	Table A-3.1 South District WWTP Capital Improvement Projects					
Project Number	Project Name	Project Description	Actions Completed During Previous Two (2) Calendar Quarters	Anticipated Actions to Be Performed in the Next Two (2) Calendar Quarters		
1.1	Headworks	The SDWWTP Headworks project will be performed pursuant to Paragraph 19(i) and Appendix D. This project involves routine repairs on existing bar screen mechanisms in headwork structure prior to aerated grit chambers. Failure of bar screen mechanism could result in the blinding of the bar screen and cause an overflow of raw sewage from the plant headworks structure towards nearby surface waters, especially during peak wet weather.	November 6, 2019, ahead of CD compliance date of February 23, 2020.	N/A		
1.2	Oxygen Production	The SDWWTP Oxygen Production project will be performed pursuant to Paragraph 19(i) and Appendix D. The purpose of this project is to construct a new electrical building which include new electrical equipment, procure and install a new compression unit #4 and retrofit existing air compression unit #3.	On July 14, 2021, the County notified EPA and FDEP of a Potential Delay and February 25, 2022 a Failure to Meet Compliance Date for CD CIP 1.2 – Oxygen Production at SDWWTP due to delays in the field conditions, equipment manufacturing delays and system integration of this project during the construction phase. The installation for the electrical wiring to Compressor No. 3 controls/power and feeder terminations of Substation No. 20 was completed and the start-up of Compressor No. 3 is scheduled to commence on July 17, 2023.	Construction will continue.		
1.3	Oxygenation Trains	The SDWWTP Oxygen Trains project will be performed pursuant to Paragraph 19(i) and Appendix D. The purpose of this project is to retrofit aeration mixers and rehabilitate and apply surface coating to the structure. This project was split into three child projects: (1) for the structural rehab of the trains, (2) for the electrical building expansions and mixer upgrades (OOL) and (3) oxygenation train - SS 5/6 and SS 15/16 (OOL).	1.3(1) Construction Train 4 Oxygenation Tanks Structural Rehab completed July 31, 2020. 1.3(2) Permitting for Electrical Building Expansion and Oxygenation Trains Mixer Upgrades was completed and construction for the Electrical Building and Mixer Upgrades in Construction. 1.3(3) Contractor Notice to Proceed was issued on May 2, 2022. Construction is currently still ongoing.	 1.3(1) Structural Rehabilitation of the oxygen trains has been completed. 1.3(2) Construction for the Electrical Building Expansion and mixer upgrade is ongoing. 1.3(3) Oxygenation train - SS 5/6 and SS 15/16 is in construction. 		
1.4	Chlorine Building	The SDWWTP Chlorine Building project will be performed pursuant to Paragraph 19(i) and Appendix D. This project involves replacement of motor control centers, relocation of electrical panels and roof repairs of the old chlorine building where flushing water pumps are to remain.	This project reached substantial completion on January 27, 2022, ahead of the CD compliance date of August 7, 2023.	N/A		

	Table A-3.1 South District WWTP Capital Improvement Projects					
Project Number	Project Name	Project Description	Actions Completed During Previous Two (2) Calendar Quarters	Anticipated Actions to Be Performed in the Next Two (2) Calendar Quarters		
1.5	Effluent Pump Station	The SDWWTP Effluent Pump Station project will be performed pursuant to Paragraph 19(i) and Appendix D. This project involves an upgrade of the existing obsolete pump control systems, upgrade of the pumps drives and motors, and structural rehabilitation of pump station wet well, i.e. Chambers 1 through 4. This project has been split into three (3) separate child projects: (1) structural rehabilitation of the effluent pump wet wells; (2) the building improvements and equipment for the remaining pumps (1-6); (3) the electrical equipment associated with pumps 7, 8 and 9.	EPA and FDEP of a Potential Delay and on April 7, 2022 submitted a Request for Time	1.5(1) N/A 1.5(2) N/A 1.5(3) N/A		
1.6	Gravity Sludge Thickeners	The SDWWTP Gravity Sludge Thickeners project will be performed pursuant to Paragraph 19(i) and Appendix D. The objective of this project is to provide a combined Thickening and Dewatering facility under one common building. The existing sludge concentrators will be abandoned and a centrifuge thickening system will be utilized. This project is being performed under Design-Build delivery method.	Design Build project Notice to Proceed was issued on July 6, 2020. Currently the project is in design-build phase, transitioning from 60% design towards 100% NFC and construction started with building's foundation and shell work. On December 28, 2022, the County requested a Time Extension and Project Status Update to EPA and FDEP.	Design/Build Construction will continue.		
1.7	Digesters and Control Buildings	The SDWWTP Digester and Control Buildings project will be performed pursuant to Paragraph 19(i) and Appendix D. The project involves the rehabilitation or replacement of digester roofs for Clusters 1 and 2; digester tank cleaning, structural rehabilitation and coating, sludge mixers improvement. This will prevent the loss of digestion capacity and the decline in biogas/methane production for power generation. In addition, it will decrease the amount of unstable sludge that will require landfill disposal. This project also includes the construction of a new Substation 7 & 8, a new Acid Phase Building and new Gas Flares.	Construction continued.	Construction will continue.		
1.8	Dewatering Facility	The SDWWTP Dewatering Facility project is being performed pursuant to Paragraph 19(i) and Appendix A. The purpose of this project is to replace the existing interim dewatering building with a new permanent dewatering facility. This will improve sludge dewatering and decrease solids accumulation in the secondary treatment process and prevent effluent limit violations. This project is being performed under Design-Build delivery method.		Design/Build Construction will continue.		

	Table A-3.1 South District WWTP Capital Improvement Projects					
Project Number	Project Name	Project Description	Actions Completed During Previous Two (2) Calendar Quarters	Anticipated Actions to Be Performed in the Next Two (2) Calendar Quarters		
1.9	FOG Removal Facility	The SDWWTP FOG Removal Facility project is being performed pursuant to Paragraph 19(i) and Appendix D. The current FOG separation tank is not capable of adequately handing solids load, resulting in excess odors and unanticipated manual labor to remove large amounts of grit, settled soils and hardened grease. The purpose of this project is to improve separation operations to the existing FOG removal facility. This will result in the conveyance of oils and floating grease to a beneficial use option process and the removal of excess grit and settled solids. A new FOG facility is currently under design.	This project reached substantial completion on March 26, 2019, ahead of the CD Compliance Date of May 24, 2019.	N/A		
1.10	Odor Control	The SDWWTP Odor Control project is being performed pursuant to Paragraph 19(i) and Appendix D. The purpose of this project is to upgrade the odor control facilities serving Headworks Plant 1 and Plant 2.	This project reached substantial completion on April 19, 2023, ahead of the Compliance Date of April 25, 2023.			
1.11	General Electrical	The SDWWTP General Electrical project is being performed pursuant to Paragraph 19(i) and Appendix D. This project involves the rehabilitation and replacement of electrical equipment, controls and wiring as needed throughout the plant. This project schedule has been broken down into multiple child/sub projects to better reflect the way the work is being executed: 1.1) SDWWTP Substation 9-12; 1.2) Generator Repairs; 2) Replacement of primary feeders from Main Switchgear A & B to Effluent Pump Station Pumps 1-6 (Part of 1.05(2))	1.11(1.1) Notice to Proceed was issued on September 08, 2020. Construction continued. 1.11(1.2) Award was rescinded due to unacceptable bid. Procurement (Re-bid) completed. Construction continued. 1.11(2) This project reached substantial completion on April 21, 2022.	1.11(1.1) Construction will continue. 1.11(1.2) Construction will continue. 1.11(2) N/A.		
1.12	Chlorine Contact	The SDWWTP Chlorine Contact Chamber Structural project is being performed pursuant to Paragraph 19(i) and Appendix D. This project involves the structural rehabilitation and coating of chlorine contact chambers 1 through 4. This project was split into two child projects: 1.12(1) Chlorine Contact Chamber Actuator Replacement; and 1.12(2) Chlorine Contact Chamber Structural Rehab & Sluice Gates Replacement.	1.12(1) Actuator Replacement reached substantial completion on June 5, 2018. 1.12(2) Structural Rehab. of Contact Chambers # 3 and #4 completed on July 9, 2020. Procurement for Structural Rehab. of Contact Chamber #2 completed, NTP issued on November 30, 2020. Project reached substantial completion on April 5, 2021.	N/A		

	Table A-3.2 Central District WWTP Capital Improvement Projects					
Project Number	Project Name	Project Description	Actions Completed During Previous Two (2) Calendar Quarters	Anticipated Actions to Be Performed in the Next Two (2) Calendar Quarters		
2.1	Electrical Improvements	The CDWWTP Electrical Improvements project is being performed pursuant to Paragraph 19(i) and Appendix D. This project involves the rehabilitation and replacement of electrical controls and wiring as needed throughout the plant. This project schedule has been broken down into multiple components to reflect more accurately reflect the way the work is being executed: 1) CDWWTP General Electric In-house Construction - Substations 1 and 2. 2) Substations 3, 4A, 4B, 5 & 6 – This work is part of Project 2.27(2). 3) Substations 9 & 10 - This work is part of Project 2.10(1). 4) Substations 11 & 12 – This work is part of project 2.11. 5) Substations 15 & 16 – This work is part of Project 2.15(1). 6) Substations 17 & 18 – This work is part of Project 2.19(2a). 7) Substations 7A, 8A, 9A & 10A	Note: The majority of this work will be done in conjunction with other CD projects. 2.1(1) Construction was completed on May 5, 2016. 2.1(2) Construction completed. 2.1(3) Project Completion Date is currently under review. 2.1(4) Construction completed. 2.1(5) Construction completed. 2.1(6) Construction was completed on October 4, 2019. 2.1(7) Construction completed.	2.1(2) N/A		
2.2	Building Improvements	The CDWWTP Building Improvements project is being performed pursuant to Paragraph 19(i) and Appendix D. The project involves the repair of maintenance, operations control and administration buildings at the plant. It includes the repair of the roofs and the staff facility. This project has been split into child projects.1a) Building Improvements - Administration Building Asbestos Abatement. 1b) Administration Building Interior Improvements 1c) Miscellaneous Roof Improvements 2) Remodel Bathrooms, Locker Rooms & Showers.	on January 17, 2020. 2.2(1a) Completed on June 1, 2015. 2.2(1b) Construction was completed on January 17, 2018.	N/A		
2.3	Headworks Plant 1	The CDWWTP Headworks/Grit Basin Plant 1 project is being performed pursuant to Paragraph 19(i) and Appendix D. The existing screening facilities at the CDWWTP influent pump station are inefficient. This results in the accumulation of rags and plastics in plant processes which sometimes leads to pump, mixer and clarifier collection mechanism failure.	This project reached substantial completion on March 7, 2019, ahead of the CD Compliance Date of March 16, 2019.	N/A		
2.4	Headworks Plant 2	The CDWWTP Headworks/Grit Basin project is being performed pursuant to Paragraph 19(i) and Appendix D. The existing screening facilities at the CDWWTP influent pump station are inefficient. This results in the accumulation of rags and plastics in plant processes which sometimes leads to pump, mixer and clarifier collection mechanism failure.	This project reached substantial completion on August 13, 2019, ahead of CD Compliance Date of August 23, 2019.	N/A		
2.5	Oxygenation Trains Plant 1	The CDWWTP Oxygenation Trains Plant 1 project is being performed pursuant to Paragraph 19(i) and Appendix D. The project involves the retrofitting of the aeration mixers, structural rehabilitation and surface coating application. Mixer retrofits were completed in early 2014. Structural rehabilitation work for Train #2 and Train #3 were performed by WASD in-house forces during the dry seasons.	This project reached substantial completion on June 22, 2018, ahead of the CD Compliance Date of April 12, 2019.	N/A		

	Table A-3.2 Central District WWTP Capital Improvement Projects					
Project Number	Project Name	Project Description	Actions Completed During Previous Two (2) Calendar Quarters	Anticipated Actions to Be Performed in the Next Two (2) Calendar Quarters		
2.6	Oxygenation Trains Plant 2	The CDWWTP Oxygenation Trains Plant 2 project is being performed pursuant to Paragraph 19(i) and Appendix D. The project involves the retrofitting of the aeration mixers, structural rehabilitation and surface coating application.	Construction completed.	N/A		
2.7	Secondary Clarifiers Plant 1		2.7(1) Procurement continued. 2.7(2) Mechanism upgrade work postponed for Tank #3 due to rephasing. Expected to commence in 2024. 2.7(3) Structural rehabilitation of Tank #3 postponed due to rephasing. Expected to commence in 2024.	2.7(1) Procurement will continue.2.7(2) Construction on hold.2.7(3) Procurement on hold.		
2.8	Secondary Clarifiers Plant 2		2.8(1) Construction continued. 2.8(2) Mechanism Upgrade for Tank #4 completed on April 28, 2023. 2.8(3) Tank#4 was completed on January 25, 2023.	2.8(1) Construction will continue.2.8(2) Mechanism Upgrade for Tank #1 pending construction.2.8(3) Tank #1 pending construction.		
2.9	RS Pump Stations Plant 1	The CDWWTP RS Pump Stations Plant 1 project is being performed pursuant to Paragraph 19(i) and Appendix D. This project involves the replacement of return sludge pump, piping, motor control centers and structural repairs to the pump stations. Work on this project will be performed in conjunction with Project 2.7.	Procurement continued.	Procurement will continue.		
2.10	RS Pump Stations Plant 2	pursuant to Paragraph 19(i) and Appendix D. This project involves the replacement of return sludge pump, piping, motor control centers and	2.10(1) This project reached substantial completion on March 15, 2023, ahead of the Compliance Date of December 1, 2024. 2.10(2) Construction of RAS Header Pipe was completed on July 7, 2017.	2.10(1) N/A 2.10(2) N/A		
2.11	Effluent Dump	The CDWWTP Effluent Pump Station project is being performed pursuant to Paragraph 19(i) and Appendix D. The purpose of this project is to replace the pump motors and related electrical equipment in the effluent pump station.	Consent Decree construction completion was achieved on June 17, 2021.	N/A		

	Table A-3.2 Central District WWTP Capital Improvement Projects					
Project Number	Project Name	Project Description	Actions Completed During Previous Two (2) Calendar Quarters	Anticipated Actions to Be Performed in the Next Two (2) Calendar Quarters		
2.12	Sludge Thickeners Plant 1	The CDWWTP Sludge Thickeners Plant 1 project is being performed pursuant to Paragraph 19(i) and Appendix D. This project involves the replacement of the thickened sludge pumps, sanitary sewer pumps, HVAC and electrical systems in the concentrator pump station. The objective of this project is to provide a combined Thickening and Dewatering facility under one common building. The existing sludge concentrators will be abandoned and a centrifuge thickening system will be utilized. This project will be performed in conjunction with projects 2.13 and 2.16 under a design-build delivery method.	Design Build project Notice to Proceed was issued on July 6, 2020. Currently the project is in Design-Build phase, transitioning from 60% design towards 100% NFC and construction started with building's foundation and shell work. On December 28, 2022, the County requested a Time Extension and Project Status Update to EPA and FDEP.	Design-Build Construction will continue.		
2.13	Sludge Thickeners Plant 2	The CDWWTP Sludge Thickeners Plant 2 project is being performed pursuant to Paragraph 19(i) and Appendix D. This project involves the replacement of the thickened sludge pumps, sanitary sewer pumps, HVAC and electrical systems in the concentrator pump station. The existing sludge concentrators will be abandoned and a centrifuge thickening system will be utilized. This project will be performed in conjunction with projects 2.12 and 2.16 under a design-build delivery method.	Design Build project Notice to Proceed was issued on July 6, 2020. Currently the project is in design-build phase, transitioning from 60% design towards 100% NFC and construction started with building's foundation and shell work On December 28, 2022, the County requested a Time Extension and Project Status Update to EPA and FDEP.	Design-Build Construction will continue.		
2.14	Digesters Plant 1	The CDWWTP Digesters Plant 1 project is being performed pursuant to Paragraph 19(i) and Appendix D. This project involves the complete rehabilitation of sludge digester clusters, i.e. roofs, concrete structures, recirculation and transfer pumps, mixers, and electrical pumps. This will prevent the loss of digestion capacity and the decline in biogas/methane production for power generation. In addition, it will decrease the amount of unstable sludge that will require landfill disposal. This project has been split into 2 different child projects; 2.14(1) refers to digesters in Cluster 1 and 2.14(2) refers to digesters in Cluster 2.	On May 21, 2018, the County requested a Material Change to CD to cancel this project. Request under EPA/FDEP consideration.	Pending consideration of EPA/FDEP once Plant 2 Cluster 1 is completed.		
2.15	Digesters Plant 2	The CDWWTP Digesters Plant 2 project is being performed pursuant to Paragraph 19(i) and Appendix D. This project involves the complete rehabilitation of sludge digester clusters, i.e. roofs, concrete structures, recirculation and transfer pumps, mixers, and electrical pumps. This will prevent the loss of digestion capacity and the decline in biogas/methane production for power generation. In addition, it will decrease the amount of unstable sludge that will require landfill disposal. This project has been split into four (4) different child projects; 2.15(1) refers to digesters in cluster 1; 2.15(2) refers to digesters in Cluster 2; 2.15(3) refers to digesters in Cluster 3; and 2.15(4) refers to digesters in Cluster 4.	Status Update for CD 2.15 Digesters Plant 2	2.15(1) Construction will be completed. 2.15(2) Construction will completed. 2.15(3) Procurement will completed and construction will commence.		

	Table A-3.2 Central District WWTP Capital Improvement Projects					
Project Number	Project Name	Project Description	Actions Completed During Previous Two (2) Calendar Quarters	Anticipated Actions to Be Performed in the Next Two (2) Calendar Quarters		
2.16		The CDWWTP Dewatering Building project is being performed pursuant to Paragraph 19(i) and Appendix D. The purpose of this project is to construct a new combined thickening and dewatering facility and sludge cake conveyance system to the sludge storage buildings. This project is being performed under design-build delivery method.	Design Build project Notice to Proceed was issued on July 6, 2020. Currently the project is in Design-Build phase, transitioning from 60% design towards 100% NFC and construction started with building's foundation and shell work. On December 28, 2022, the County requested a Time Extension and Project Status Update to EPA and FDEP.	Design-Build Construction will continue.		
2.17	Chlorination Facilities	The CDWWTP Chlorination Facilities project is being performed pursuant to Paragraph 19(i) and Appendix D. This project involves the design and construction of a new bulk sodium hypochlorite storage and dosing system in separate outdoor structures to replace the existing chlorine gas system.	This project reached substantial completion on July 27, 2018 ahead of the CD compliance date of October 15, 2018.	N/A		
2.18	Odor Control Systems	The CDWWTP Cogeneration Facility Improvements project is being performed pursuant to Paragraph 19(i) and Appendix D. This involves the replacement of the motor control center of the odor control buildings including air-conditioned electrical rooms. It also involves replacement of odor control chemical pumps, piping, valves and gas stripping tower media. This project will be completed in conjunction with other related projects. A portion of this project 2.18(1) Headworks Odor Controls System, will be performed earlier in coordination with the Headworks projects (2.3/2.4). The remainder will be performed in coordination with the Design-Build Dewatering project (2.16).	a Time Extension and Project Status Update to EPA and FDEP.	2.18(1) N/A 2.18(2) Design-Build Construction will continue.		
2.19	Co-Gen Facility	The CDWWTP Cogeneration Facility Improvements project is being performed pursuant to Paragraph 19(i) and Appendix D. The project involves the installation of two new cogeneration engines, cogeneration building improvements, replacement of biogas pipeline and installation of biogas conditioning system. Thus, this project has been split into separate "child" projects: 1) Co-Gen Generator Replacement, 2a) Co-Gen Biogas Treatment Facilities, and 2b) Co-Gen Restroom and Building Rehab.	2.19(1) Project completed on January 27, 2016. 2.19(2a) Project paused at testing/commissioning stage due to lack of bio gas availability from Digester Clusters. EPA and FDEP notified of the delay on January 10, 2020 and May 21, 2020. 2.19(2b) Project completed on May 18, 2020.	` '		
2.20	Septage Uploading	The CDWWTP Septage Unloading project is required under Paragraph 19(i) and Appendix D. The CD scope of this project included the construction of a new septage handling station to remove FOG from the main wastewater treatment stream and treat either through digestion or an off-site third part facility. However, the violation associated with this project was resolved by requiring all hauled waste to be sent to the South District WWTP as of January 2013.	Motion to delete Project 2.20 Septage Uploading at CD WWTP has been approved by the Court on December 28, 2016.	N/A		

	Table A-3.2 Central District WWTP Capital Improvement Projects					
Project Number	Project Name	Project Description	Actions Completed During Previous Two (2) Calendar Quarters	Anticipated Actions to Be Performed in the Next Two (2) Calendar Quarters		
2.21	Pump Station 1	The CDWWTP Pump Station No. 1 project is being performed pursuant to Paragraph 19(i) and Appendix D. The purpose of this project is to rehabilitate the pump station for the odor control system and rehabilitate the bar screen mechanisms.	Construction was completed on December 19, 2019, ahead of the CD compliance date of February 26, 2021.	N/A		
2.22	Pump Station 2	The CDWWTP Pump Station No. 2 project is being performed pursuant to Paragraph 19(i) and Appendix D. This project involves the rehabilitation of the pump station odor control system, rehabilitation of bar screen mechanism, and replacement pump stations flow metering to improve maintenance accessibility.	The flowmeter installation on this project located in the roadway is scheduled for installation in August 2023.	Construction will be completed.		
2.23	O ₂ Plant Process Controls Phase 2	The CDWWTP O_2 Plant Process Controls project is being performed pursuant to Paragraph 19(i) and Appendix D. Existing oxygen production systems are either failing or obsolete. The purpose of this project is to replace existing oxygen production systems.	Construction was completed on April 25, 2016, ahead of the CD compliance date March 9, 2017.	N/A		
2.24	Gas Monitoring	The CDWWTP Gas Monitoring project is being performed pursuant to Paragraph 19(i) and Appendix D. The purpose of this project is to monitor gas levels and place alarms in hazardous areas.	Construction was completed on September 29, 2017.	N/A		
2.25		The CDWWTP Ventilation Improvements project is being performed pursuant to Paragraph 19(i) and Appendix D. The purpose of this project is to improve ventilation in hazardous areas. This project schedule has been broken down into multiple components to more accurately reflect the way the work is being executed: 1) HVAC Improvements for air scrubber (Project 2.12, 2.13 and 2.16) 2) Headworks HVAC Improvements (Project 2.3/2.4). 3) Digester Control Building HVAC Improvements (Project 2.15(1)). 4) Pump Station 1 HVAC Improvements (Project 2.21). 5) Pumps Station 2 HVAC Improvements (Project 2.22).	2.25(1) HVAC Improvements for Air Scrubber Building - (Deleted) due to the Air Scrubber Building will not be used after the Construction of the new Thickening and Dewatering Building under CD 2.12/2.13/2.16 and 2.18(2). 2.25(2) Construction completed. 2.25(3) Construction completed. 2.25(4) Construction completed. 2.25(5) Construction completed.	2.25(2) N/A 2.25(3) N/A 2.25(4) N/A		
2.26	Rehabilitation of Walkways and Stairways	The CDWWTP Rehabilitation of Walkways and Stairways project is being performed pursuant to Paragraph 19(i) and Appendix D. This project involves the replacement of corroded walkways, stairways, railings, grating throughout the plant. Work is being performed by WASD in-house resources.	Construction continued.	Construction will continue.		
2.27	Oxygen Production	The CDWWTP Oxygen Production project is being performed pursuant to Paragraph 19(i) and Appendix D. The existing units are near the end of useful life and prone to failure. The purpose of this project is to construct a new 80 ton/day oxygen production cryogenic tower and air compression unit to provide full redundancy. This project was split into two (2) "child" projects: 1) Oxygen Production Site Preparation, and 2) Oxygen Production Design-Build.	2.27(1) Oxygen Production Site Preparation was completed on June 29, 2017. 2.27(2) Design-Build completed.	2.27(1) N/A 2.27(2) N/A		

	Table A-3.2 Central District WWTP Capital Improvement Projects					
Project Number	Project Name	Project Description	Actions Completed During Previous Two (2) Calendar Quarters	Anticipated Actions to Be Performed in the Next Two (2) Calendar Quarters		
2.28		The CDWWTP Building Improvements project was performed pursuant to Paragraph 19(i) and Appendix D. The old radio communication system was obsolete and it was difficult to procure parts. The purpose of the project was to upgrade the SCADA remote telemetry units to maintain operational sustainability.		N/A		
2.29	High Strength Influent Impact Study	The CDWWTP High Strength Influent Impact Study was performed pursuant to Paragraph 19(i) and Appendix D. The CDWWTP was experiencing an increase in TSS and BOD loading. This study investigated the sources and conceptualized solutions to eliminate or mitigate the change in plant influent characteristics.	Completed. Work started February 2013 and was completed June 5, 2014, ahead of the CD compliance date June 24, 2014.	N/A		

	Table A-3.3 North District WWTP Capital Improvement Projects					
Project Number	Project Name	Project Description	Actions Completed During Previous Two (2) Calendar Quarters	Anticipated Actions to Be Performed in the Next Two (2) Calendar Quarters		
3.1	Headworks and Sludge Degritting Transfer	The NDWWTP Headworks and Sludge Degritting and Transfer project is being performed pursuant to Paragraph 19(i) and Appendix D. This project is a two-phase approach to improve the existing screening facilities at the NDWWTP. In Phase 1, bar screens are replaced with perforated plate screens and Phase 2 involves the upgrade of the pretreatment buildings for fire code compliance and replacement of primary sludge grit separation equipment.	Construction was completed on December 6, 2017, ahead of the CD compliance date of April 7, 2018.	N/A		
3.2	Primary Clarifiers and Odor Control	The NDWWTP Primary Clarifiers and Odor Control project is being performed pursuant to Paragraph 19(i) and Appendix D. This project involves the rehabilitation of the structures of the primary clarifiers, replacement of the mechanisms, installation of new flat type covers at each clarifier. It also involves the rehabilitation of the mechanical and odor control systems at the plant. This project was split into 2 child projects: 1) Replace Primary Clarifiers for Mechanisms #4 & 6, and 2) Primary Clarifiers and Odor Control (Remaining Scope of Work).	3.2(1) Construction was completed on February 20, 2019. 3.2(2) Construction completed on September 14, 2022, ahead of the Compliance Date of April 6, 2023.	3.2(1) N/A 3.2(2) Construction was completed and substantial completion was achieved on September 14, 2022.		
3.3	Oxygenation Trains	The NDWWTP Oxygenation Trains project is being performed pursuant to Paragraph 19(i) and Appendix D. The purpose of this project is to rehabilitate the structures of the aeration tanks and its mechanical and electrical systems.	Project is being procured as Design-Build along with CD 3.4. On November 4, 2022, the County notified EPA and FDEP of a Force Majeure Delay impacting CD Appendix D, CIP CD 3.3 Oxygenation Trains, and CD 3.4 Oxygen Production during the County's competitive procurement process. The two (2) responsive bidders elected to formally withdraw their bids during the final stages of contract negotiations. Procurement will continued.	Procurement will continue.		
3.4	Oxygen Production	The NDWWTP Oxygen Production project is being performed pursuant to Paragraph 19(i) and Appendix D. This project involves the rehabilitation of the structure of the oxygen plant and its mechanical and electrical systems.	Project is being procured as Design-Build along with CD 3.3. On November 4, 2022, the County notified EPA and FDEP of a Force Majeure Delay impacting CD Appendix D, CIP CD 3.3 Oxygenation Trains, and CD 3.4 Oxygen Production during the County's competitive procurement process. The two (2) responsive bidders elected to formally withdraw their bids during the final stages of contract negotiations. Procurement will continued.	Procurement will continue.		
3.5	Secondary Clarifiers	The NDWWTP Secondary Clarifiers project is being performed pursuant to Paragraph 19(i) and Appendix D. This project involves the rehabilitation of the structure of the secondary clarifiers and its mechanical and electrical systems. This project was split into 2 child projects: 3.5(1) Replace Mechanisms # 1-10; and 3.5(2) Secondary Clarifiers Remaining Scope of Work.	3.5(1) This child project was completed on March 30, 2017. 3.5(2) Construction continued.	3.5(1) N/A 3.5(2) Construction will continue.		

	Table A-3.3 North District WWTP Capital Improvement Projects					
Project Number	Project Name	Project Description	Actions Completed During Previous Two (2) Calendar Quarters	Anticipated Actions to Be Performed in the Next Two (2) Calendar Quarters		
3.6	Disinfection	The NDWWTP Disinfection project is being performed pursuant to Paragraph 19(i) and Appendix D. This project involves the replacement of the chlorine gas storage, liquid chlorination and dosing system with bulk sodium hypochlorite storage and dosing system in the existing chlorine building.	Construction was completed on March 5, 2022.	N/A		
3.7	Effluent Disposal	The NDWWTP Effluent Disposal project is being performed pursuant to Paragraph 19(i) and Appendix D. This project involves the installation of standby pumps to ensure effluent disposal capacity and the structural rehabilitation of the ocean outfall pump station wet well. All of the 3.07 work has been combined into a single project. The Deep Injection Well (DIW) mechanical and electrical equipment is being managed by WASD Plant Staff. The CD scope is limited to pumps 5-6, where pumps 1-4 will be funded through the overall WASD CIP.	The Ocean Outfall Pump Station rehabilitation was completed in March 2015. Construction of DIW Pump Station was completed on June 29, 2018.	N/A		
3.8	Plant Wide Electrical	The NDWWTP Plant Wide Electrical project is being performed pursuant to Paragraph 19(i) and Appendix D. This project involves the rehabilitation and replacement of electrical controls and wiring as needed at the NDWWTP. This project schedule has been broken down into multiple child/sub projects to better reflect the way the work is being executed: 1) NDWWTP General Electrical In House Construction Feeders 1 and 2 have been replaced. 2) Electrical Feeders 3-6 Feeders 3-6 will be replaced in conjunction with Project 3.1. 3) Electrical Feeders 7-8 Feeders 7 and 8 will be replaced along with Projects 3.3 & 3.4. 4) Electrical Feeders 9-10 & 13-14 Feeders 11 & 12 were completed due to recent upgrades performed on the deep injection well pump motors.	3.8(1) General Electrical In-house construction (Feeders 1-2) was completed on January 15, 2016. 3.8(2) Electrical Feeders 3-6 (Project 3.1) was completed on December 6, 2017. 3.8(3) Electrical Feeders 7-8 designed continued (scope considered under CD 3.3 and CD 3.4) 3.8(4) Procurement completed, NTP issued on September 21, 2020. Construction completed.			
3.9	Flood Mitigation	The NDWWTP Flood Mitigation project is being performed pursuant to Paragraph 19(i) and Appendix D. The purpose of this project is to mitigate the flood potential in the Generator and Electrical Building at the NDWWTP.	This project was completed on June 24, 2016, ahead of the CD compliance date of August 13, 2017.	N/A		
3.10	Yard Piping Replacement	The NDWWTP Yard Piping Replacement project is being performed pursuant to Paragraph 19(i) and Appendix D. The purpose of this project is to replace the wastewater piping that interconnects unit processes throughout the plant.	This project was completed on May 24, 2016, ahead of the CD compliance date of December 4, 2021.	N/A		
3.11	SCADA RTU Upgrades	The NDWWTP SCADA RTU Upgrades project is being performed pursuant to Paragraph 19(i) and Appendix D. The current radio communication system is obsolete and it is difficult to procure parts. The purpose of the project is to upgrade the SCADA remote telemetry units to maintain operational sustainability.	This project was completed on November 26, 2014, ahead of the CD compliance date March 24, 2015.	N/A		

	Table A-4.1 Wastewater Collection and Transmission Lines					
Project Number	Project Name	Project Description	Actions Completed During Previous Two (2) Calendar Quarters	Anticipated Actions to Be Performed in the Next Two (2) Calendar Quarters		
4.1	Collection System I/I Repairs	The Collection System I/I Repairs project is being performed in accordance with Paragraph 19(i) and Appendix D of the CD. The project targets defective gravity sewers with excessive inflow/infiltration. It involves rehabilitation of the Collection System, i.e. dig & replace mainlines and laterals, manhole replacement, cured-in-place liners and sectional liners and will be performed concurrently with other work.	Work on this project is ongoing.	Work on this project will continue.		
4.2	Government Cut FM Phase 1 & 2	The Government Cut Force Main (FM) Phases 1 & 2 project was performed in accordance with Paragraph 19(i) and Appendix D. The purpose of this two-phase project is to replace critically damaged sections of 54-inch force main to avert catastrophic failures in Government Cut. This project involved the replacement of 54 inch FM with 60 inch FM from the water shaft in Government Cut to mainland Miami Beach.	Project was completed on the CD compliance date of September 30, 2013.	N/A		
4.3	Government Cut FM Phase 3	The Government Cut FM Phases 3 project is being performed in accordance with Paragraph 19(i) and Appendix D. The Government Cut FM Phase 3 (Norris Cut Utility Relocation Project) is comprised of the following; the existing 54" force main underneath Norris Cut between Fisher Island and the Central District Wastewater Treatment Plant (CDWWTP), on Virginia Key, will be replaced with a new 60" force main lowered to elevation minus (-) 67.50 feet mean sea level. A new 8" force main will be constructed from Pump Station 170, on Fisher Island, connecting to the new 60" force main near the tunnel receiving shaft. The 60" pipeline alignment will be constructed via segmental tunnel trenchless technology, and open cut trenching method. The 8" pipeline alignment will be constructed via horizontal directional drilling (HDD) trenchless methodology.	Project was completed on November 23, 2016, ahead of the CD compliance date of April 8, 2017.	N/A		
4.4	North Dade 72 inch PCCP FM Rehabilitation	This North Dade Force Main Rehabilitation project is being performed in accordance with Paragraph 19(i) and Appendix D. The project replaces a damaged section of 72-inch force main that has experienced catastrophic failure. The rehabilitation involves 3.5 miles of 72 inch PCCP FM located between NW 17 Avenue and NE 10 Avenue in North Dade.	Construction was completed on May 5, 2016, ahead of the CD compliance date of March 5, 2018.	N/A		
4.5	South Dade 54 inch PCCP FM Rehabilitation	This South Dade Force Main Rehabilitation project is being performed in accordance with Paragraph 19(i) and Appendix D. The project involves the rehabilitation of 2.5 miles of 54 inch PCCP FM from SW 112 Avenue and SW 280 Street to SW 107 Avenue and SW 248 Street in South Dade. It replaces sections of the 54-inch force main that has critically damaged pipe segments.	Project was completed on September 14, 2018, ahead of the CD compliance date of December 23, 2018.	N/A		
4.6	Replacement of Tamiami Canal Aerial Crossing FMs at NW 37th Avenue	This Tamiami Force Main Replacement project is being performed in accordance with Paragraph 19(i) and Appendix D. This project replaces corroded twin 24 inch FM's crossing the Tamiami Canal at NW 37 Avenue, just south of NW 21 Street in the Tamiami area. The twin 24-inch force mains have experienced failures and are in need of replacement.	Construction was completed on May 27, 2014, ahead of the CD compliance date of October 29, 2016.	N/A		

		Table A-4.1 Wastewater Collection and	Transmission Lines	
Project Number	Project Name	Project Description	Actions Completed During Previous Two (2) Calendar Quarters	Anticipated Actions to Be Performed in the Next Two (2) Calendar Quarters
4.7	Rehabilitation of 18 DIP FM in Miami Lakes	This Miami Lakes Force Main Replacement project is being replaced in accordance with Paragraph 19(i) and Appendix D. The purpose of this project is to replace severely corroded 18 inch pipe that has had multiple failures. It replaces one mile of 18 inch DIP FM located at NW 60 Avenue and NW 138 Street.	Construction was completed on December 7, 2015, ahead of the CD compliance date of April 9, 2017.	N/A
4.8	Rehabilitation of 54 inch PCCP FM in the City of Miami	This City of Miami Force Main Rehabilitation project is being performed pursuant to Paragraph 19(i) and Appendix D. A section of 54 inch force main in the City of Miami is deteriorated and has experienced failures. The project involves the rehabilitation of 2 miles of 54 inch PCCP FM by cured-in-place liner located on NW 2 Street between NW 67 Avenue and NW 37 Avenue in the City of Miami.	Construction of CD CIP 4.8 was completed on June 16, 2017.	N/A
4.9	Replace Approximately 30 miles of AC FM Transmission System	This Force Main Transmission System Replacement project is being performed pursuant to Paragraph 19(i) and Appendix D. The purpose of this project is to replace asbestos cement force mains that have experienced failures and are difficult to locate in the field. This includes approximately 30 miles of AC FM transmission system. This project has been divided into multiple sub/child projects. See individual status of each project in Table A-4.2.	Design, permitting, procurement and construction were completed. See individual status of each project in Table A-4.2.	N/A
4.10		The Opa-Locka Airport PCCP Force Main Replacement project is being performed pursuant to Paragraph 19(i) and Appendix D. This project involves the rehabilitation of 2.5 miles of 48 inch PCCP force main running along the Biscayne Canal between NW 57th Avenue & NW 32nd Avenue. The length has been determined to have approximately one quarter of its line segments distressed based on in-situ condition assessments. This project has been split into four (4) child/sub projects. 1) Includes rehab of an existing 48" FM east of the Opa-Locka Airport. 2) Includes two (2) miles of open cut 54" DIP FM pipe along airport.	4.10(1) Construction was completed on October 27, 2017. 4.10(2) Construction was completed on May 11, 2018.	N/A

	Table A-4.2 Project 4.9 Replacement of Approximately 30 Miles AC FM Transmission System						
Line Number	Diameter	From Location	To Location	Actions Completed During Previous Two (2) Calendar Quarters	Anticipated Actions to Be Performed in the Next Two (2) Calendar Quarters		
1	12	SW 112 Ave. & SW 104 St.	SW 112 Ave. & SW 112 St.	This project was complete on June 5, 2020.	N/A		
2	8	NE 14 Ave. & 191 St.	NE 14 Ave. & Miami Gardens Dr.	This project was complete on June 5, 2020.	N/A		
3	6	PS 356	NW 53 Ct. & NW 195 Dr.	This project was completed on August 11, 2014.	N/A		
4	8	NW 53 Ct. & NW 195 Dr.	NW 52 Ct. & NW 191 Dr.	This project was completed on August 11, 2014.	N/A		
5	10	NW 52 Ct. & NW 191 St.	NW 52 Ct. & NW 188 Dr.	This project was completed on August 11, 2014.	N/A		
6	6	PS 362	NW 52 Ct. & NW 190 Dr.	This project was completed on August 18, 2017.	N/A		
7	10	NW 52 Ct. & NW 190 St.	NW 52 Ave. & NW 189 Ter.	This project was completed on August 18, 2017.	N/A		
8	10	NW 52 Ct. & NW 188 St.	NW 52 Ave. & NW 183 St.	This project was completed on August 11, 2014.	N/A		
9	8	PS 385	NW 29 Ct. & NW 199 St.	This project was completed on August 7, 2015.	N/A		
10	12	NW 29 Ct. & NW 199 St.	NW 30 Pl. & NW 199 St.	This project was completed on August 7, 2015.	N/A		
11	8	NW 29 Ct. & NW 199 St.	NW 28 Ave. & NW 199 St.	This project was completed on August 7, 2015.	N/A		
12	6	PS 374	NW 28 Ave. & NW 199 St.	This project was completed on August 7, 2015.	N/A		
13	12	NW 30 Pl. & NW 199 St.	NW 37 Ave. & NW 199 St.	This project was completed on August 7, 2015.	N/A		
14	8	PS 368	NW 37 Ave. & NW 194 Ter.	This project was completed on June 3, 2015.	N/A		
15	4	PS 375	NW 29 Pl. and NW 191 St.	This project was completed on June 3, 2015.	N/A		
16	10	PS 427	NW 29 Pl. and NW 191 St.	This project was completed on June 3, 2015.	N/A		

	Table A-4.2 Project 4.9 Replacement of Approximately 30 Miles AC FM Transmission System						
Line Number	Diameter	From Location	To Location	Actions Completed During Previous Two (2) Calendar Quarters	Anticipated Actions to Be Performed in the Next Two (2) Calendar Quarters		
17	10	NW 29 Pl. and NW 191 St.	NW 32 Ave. & NW 191 St.	This project was completed on June 3, 2015.	N/A		
18	6	PS 376	NW 32 Ave. & NW 191 St.	This project was completed on June 3, 2015.	N/A		
19	6	PS 377	NW 36 Ave. & NW 183 St.	This project was completed on June 3, 2015.	N/A		
20	8	PS 366	NW 42 Pl. & NW 199 Ter.	This project was completed on March 6, 2017.	N/A		
21	10	NW 42 Pl. & NW 199 Ter.	NW 39 Ct. & NW 199 St.	This project was completed on March 6, 2017.	N/A		
22	6	PS 358	PS 352	This project was completed on March 1, 2017.	N/A		
23	8	PS 1022	PS 1072	This project was completed on June 15, 2018.	N/A		
24	8	PS 353	NW 48 Ct. & NW 178 Ter.	This project was completed on October 27, 2016.	N/A		
25	10	NW 52 Ave. & NW 173 Dr.	NW 52 Ave. & NW 178 Ter.	This project was completed on April 3, 2017.	N/A		
26	6	PS 354	NW 52 Ave. & NW 173 Dr.	This project was completed on April 3, 2017.	N/A		
27	4	Pvt. PS @ SW 149 Ter.	MH 14 @ PS 719	This project was complete on June 5, 2020.	N/A		
28	8	PS 786	MH 5 @ PS 785	This project was complete on June 5, 2020.	N/A		
29	12	PS 811	SW 107 Ave. & SW 76 St.	This project was completed on September 12, 2019.	N/A		
30	12	PS 811	SW 102 Ave. & SW 81 St.	This project was completed on September 12, 2019.	N/A		
31	10	PS 812	SW 102 Ave. & SW 84 St.	This project was completed on September 12, 2019.	N/A		
32	12	SW 107 Ave. & SW 104 St.	SW 107 Ave. & Kendale Blvd.	This project was completed on October 13, 2017.	N/A		

	Table A-4.2 Project 4.9 Replacement of Approximately 30 Miles AC FM Transmission System						
Line Number	Diameter	From Location	To Location	Actions Completed During Previous Two (2) Calendar Quarters	Anticipated Actions to Be Performed in the Next Two (2) Calendar Quarters		
33	4	Pvt. PS @ 114 Ave. & SW 169 St.	MH 59 @ SW 103 Ave.	This project was completed on August 12, 2016.	N/A		
34	10	PS 709	Homestead Ave. & Kumquat St.	This project was completed on April 21, 2020.	N/A		
35	6	SW 110 Ave. & Banyan St.	SW 95 Ave. & SW Banyan St.	This project was completed on April 21, 2020.	N/A		
36	4	PS 721	US1 & Banyan St.	This project was completed on April 21, 2020.	N/A		
37	4	PS 749	PS 731	This project was completed on April 21, 2020.	N/A		
38	4	PS 747	US1 & East Indigo St.	This project was completed on April 21, 2020.	N/A		
39	10	SW 102 Ave. & SW 176 St.	Homestead Ave. & West Jessamine	This project was completed on April 21, 2020.	N/A		
40	8	PS 745	SW 102 Ave. & SW 175 St.	This project was completed on April 21, 2020.	N/A		
41	4	PS 731	SW Duval Ave. & West Indigo St.	This project was completed on April 21, 2020.	N/A		
42	10	SW 102 Ave. & West Jessamine	US1 & SW 184 St.	This project was completed on April 21, 2020.	N/A		
43	12	Homestead Ave. & 180 St.	Railroad St. & SW 184 St.	This project was completed on April 21, 2020.	N/A		
44	8	PS 810	SW 118 Pl. & SW 72 St.	This project was complete on June 5, 2020.	N/A		
45	12	PS 793	SW 118 Pl. & SW 72 St.	This project was complete on June 5, 2020.	N/A		
46	6	PS 724	SW 106 Ave. & SW 155 St.	This project was complete on April 21, 2020.	N/A		
47	8	PS 869	SW 122 Ave. & SW 88 St.	This project was completed on February 1, 2017.	N/A		
48	10	PS 1017	SW 123 Pl. & SW 268 St.	This project was completed on September 12, 2019.	N/A		
49	10	PS 1029	SW 132 Ave. & 268 St.	This project was completed on September 12, 2019.	N/A		
50	8	SW 137 Ave. & SW 268 St.	SW 128 Ave. & 268 St.	This project was completed on September 12, 2019.	N/A		

	Table A-4.2 Project 4.9 Replacement of Approximately 30 Miles AC FM Transmission System						
Line Number	Diameter	From Location	To Location	Actions Completed During Previous Two (2) Calendar Quarters	Anticipated Actions to Be Performed in the Next Two (2) Calendar Quarters		
51	10	PS 1028	SW 137 Ave. & 288 St.	This project was completed on September 12, 2019.	N/A		
52	10	PS 1027	SW 132 Ave. & 280 St.	This project was completed on September 12, 2019.	N/A		
53	8	PS 1018	MH 44A @ SW 132 Ave.	This project was completed on September 12, 2019.	N/A		
54	12	SW 137 Ave. & SW 72 St.	SW 142 Ave. & SW 72 St.	This project was complete on June 5, 2020.	N/A		
55	12	SW 142 Ave. & SW 72 St.	SW 147 Ave. & SW 72 St.	This project was complete on June 5, 2020.	N/A		
56	8	PS 864	SW 147 Ave. & SW 72 St.	This project was complete on June 5, 2020.	N/A		
57	8	SW 142 Ave. & Kendale Lakes Blvd.	SW 140 Ave. & Kendale Lakes Blvd.	This project was complete on June 5, 2020.	N/A		
58	10	SW 140 Ave. & Kendale Lakes Blvd.	SW 137 Ave. & Kendale Lakes Blvd.	This project was complete on June 5, 2020.	N/A		
59	12	SW 137 Ave. & Kendale Lakes Blvd.	SW 137 Ave. & SW 81 St.	This project was complete on June 5, 2020.	N/A		
60	8	PS 1013	PS 1012	This project was completed on August 21, 2019.	N/A		
61	10	PS 1012	SW 144 Ave. & SW 280 St.	This project was completed on August 21, 2019.	N/A		
62	8	PS 1011	SW 144 Ct. & SW 280 St.	This project was completed on August 21, 2019.	N/A		
63	10	SW 147 Ave. & SW 288 St.	SW 134 Pl. & SW 288 St.	This project was completed on September 12, 2019.	N/A		
64	6	PS 1009	SW 147 Ave. & SW 296 St.	This project was complete on June 5, 2020.	N/A		
65	6	PS 1006	PS 1005	This project was complete on December 12, 2019.	N/A		

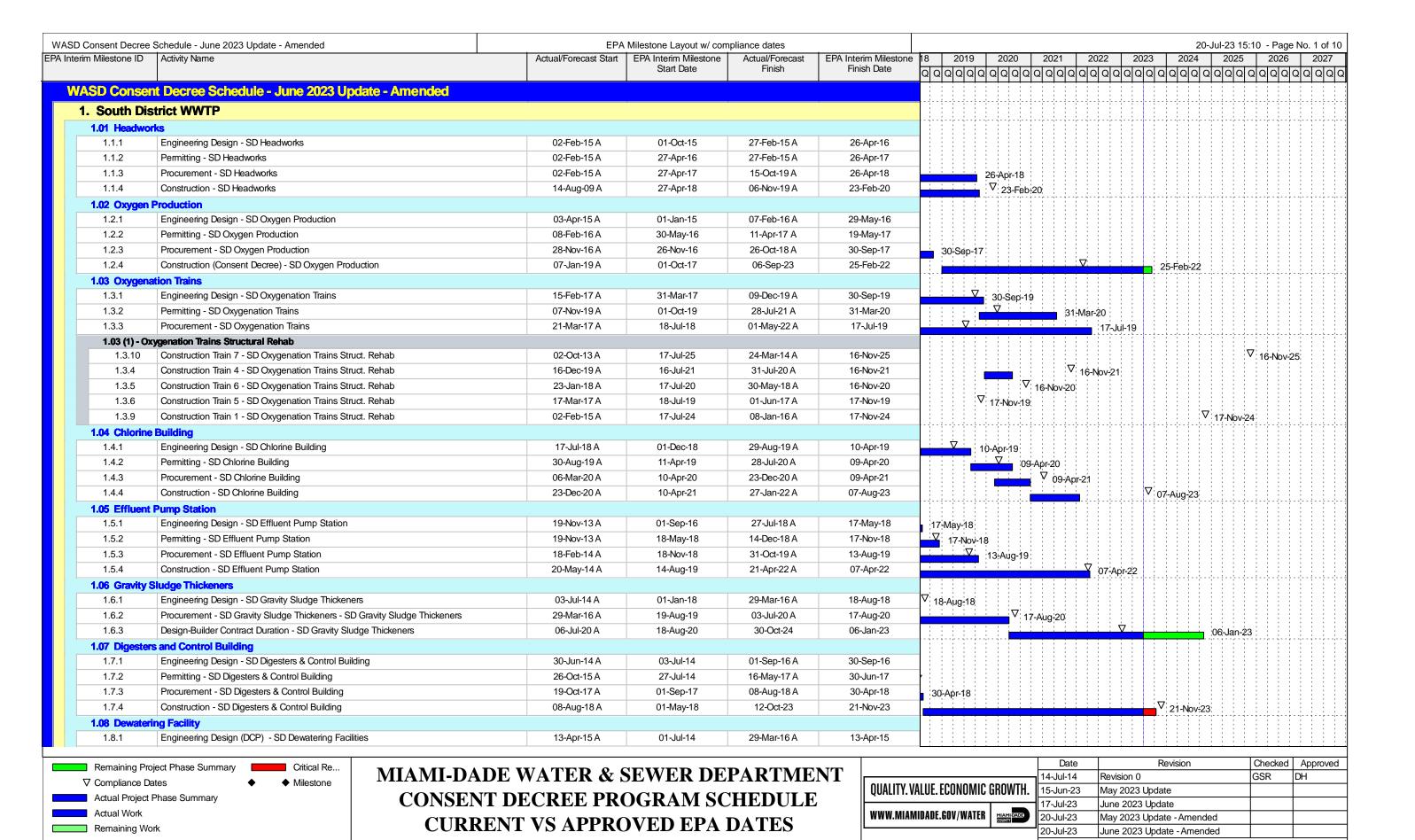
	Table A-4.2 Project 4.9 Replacement of Approximately 30 Miles AC FM Transmission System							
Line Number	Diameter	From Location	To Location	Actions Completed During Previous Two (2) Calendar Quarters	Anticipated Actions to Be Performed in the Next Two (2) Calendar Quarters			
66	8	PS 1002	SW 152 & SW 304 St.	This project was complete on June 5, 2020.	N/A			

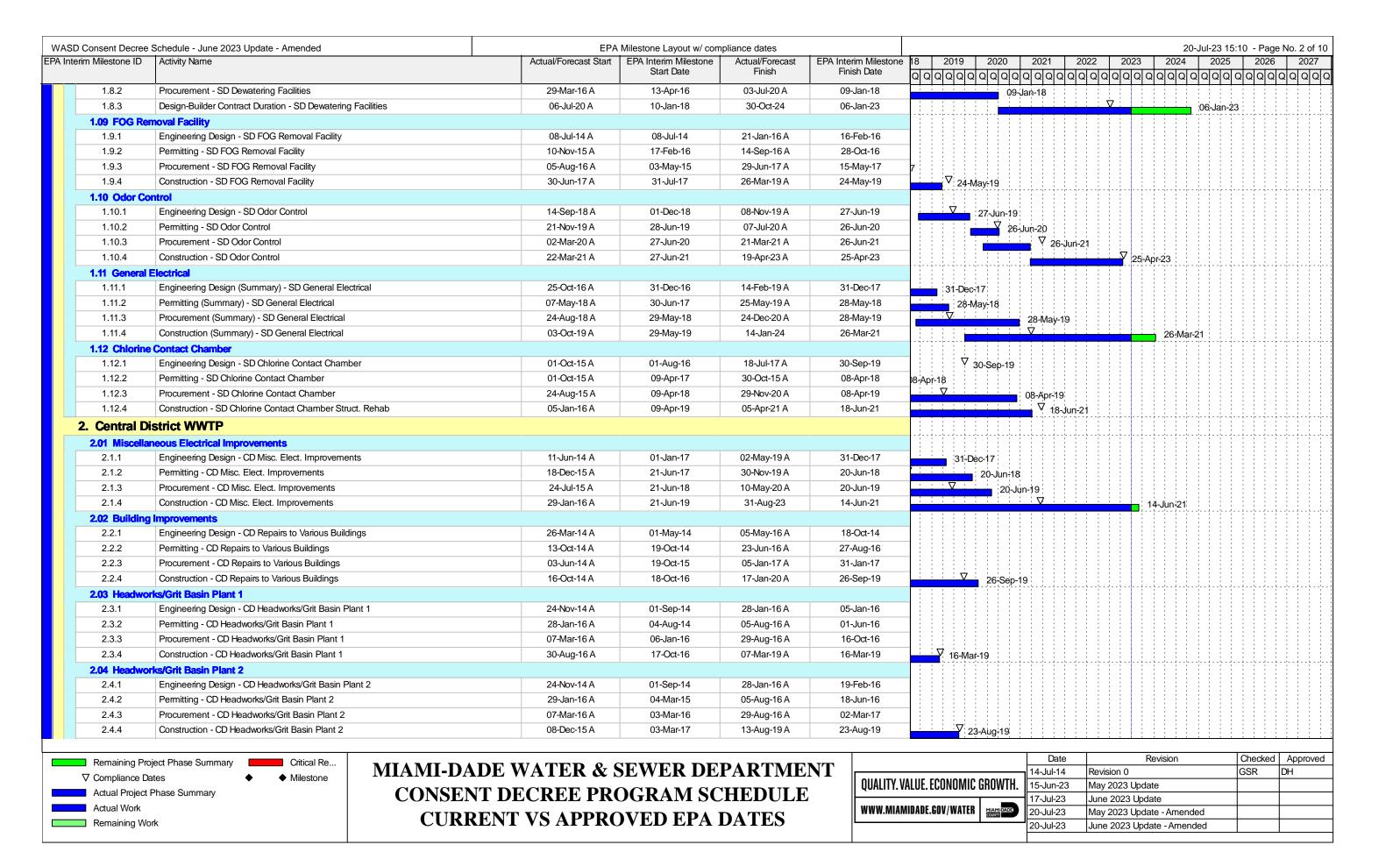
	Table A-5.1 Sewer Pump Station Systems					
Project Number	Project Name	Project Description	Actions Completed During Previous Two (2) Calendar Quarters	Anticipated Actions to Be Performed in the Next Two (2) Calendar Quarters		
5.1	Upgrade of PS No. 0418	The Upgrade of PS No. 0418 project is being performed pursuant to Paragraph 19(i) and Appendix D. The station has reached the end of its useful life and a booster station is needed to relieve pressures in the Doral area. The purpose of this project is to convert PS No. 0418 into a booster type station.	Construction completion was achieved on November 8, 2019.	N/A		
5.2	Decommissioning of PS No. 0691	The Upgrade of PS No. 0691 project is being performed pursuant to Paragraph 19(i) and Appendix D. The existing equipment of the PS is beyond its useful life and capacity increase is required to handle increased Homestead flows. This project involves the replacement of pumping and electrical equipment in PS No. 0691. In February 2016, the County transmitted a request for modification to EPA and FDEP. The County requested to modify the scope of work to include completion of Homestead Pump Station No.1 and decommissioning of PS 0691 in lieu of upgrading PS No. 0691. EPA and FDEP approved the request for modification in April 2016.	PS No. 0691 was decommissioned on November 8, 2019.	N/A		
5.3	Upgrade of PS No. 0692	The Upgrade of PS No. 0692 project is being performed pursuant to Paragraph 19(i) and Appendix D. The existing equipment of the PS is beyond its useful life and capacity increase is required to handle increased Homestead flows. This project involves the replacement of pumping and electrical equipment in PS No. 0692.	The County notified EPA and FDEP on May 5, 2020 and on June 16, 2020 of Delay, Force Majeure, and Failure to Meet the Compliance Date. Construction completed November 17, 2020.	N/A		
5.4	Replacement of Switchgear PS No. 0414	The Replacement of Switchgear PS No. 0414 project is being performed pursuant to Paragraph 19(i) and Appendix D. The existing pump station equipment has reached the end of its useful life and a booster station is needed to relieve the pressures and reroute flow away from PS No. 1310 and PS No. 0300. The purpose of this project is to convert PS No. 0414 into a booster type station and rehabilitate and replace the entire facility equipment (pumps, motors, electrical equipment, HVAC, valves, and piping).	Construction was completed on June 11, 2019, ahead of the CD compliance date of June 15, 2019.	N/A		
5.5	Replacement of Switchgear and Rehabilitation of Wet Well PS No. 0415	The Replacement of Switchgear and Rehabilitation of Wet Well PS No. 0415 project is being performed pursuant to Paragraph 19(i) and Appendix D. The existing pump station equipment has reached the end of its useful life and the wet well structure is badly deteriorated due to H ₂ S. This project involves the rehabilitation and replacement of the entire facility equipment (pumps, motors, electrical equipment, HVAC, odor control, valves, piping and wet well) in PS No. 0415.	Construction completion was achieved on November 13, 2019.	N/A		
5.6	Replacement of Switchgear PS No. 0416	The Replacement of Switchgear PS No. 0416 project is being performed pursuant to Paragraph 19(i) and Appendix D. The existing equipment of the PS is beyond its useful life. This project involves the replacement of electrical switchgear in PS No. 0416.	Construction was completed on June 11, 2019, ahead of the CD compliance date of June 13, 2019.	N/A		
5.7	Replacement of Switchgear and Rehabilitation of Wet Well PS No. 0417	The Replacement of Switchgear and Rehabilitation of Wet Well PS No. 0417 project is being performed pursuant to Paragraph 19(i) and Appendix D. The existing equipment of the PS is beyond its useful life and the wet well structure is badly deteriorated due to H ₂ S. This project involves the rehabilitation and replacement of the entire facility equipment (pumps, motors, electrical equipment, HVAC, odor control, valves, piping and wet well) in PS No. 0417.	Construction completed July 1, 2020.	N/A		
5.8	Replacement of Electrical and Mechanical Equipment PS No 0107	The Replacement of Electrical and Mechanical Equipment PS No. 0107 project is being performed pursuant to Paragraph 19(i) and Appendix D. The existing equipment is beyond of the PS is beyond its useful life and parts are not readily available for the load cell type controllers. This project involves the replacement of pumping and electrical equipment of PS No. 0107.	Construction was completed on February 23, 2018, ahead of CD compliance date of January 27, 2019.	N/A		

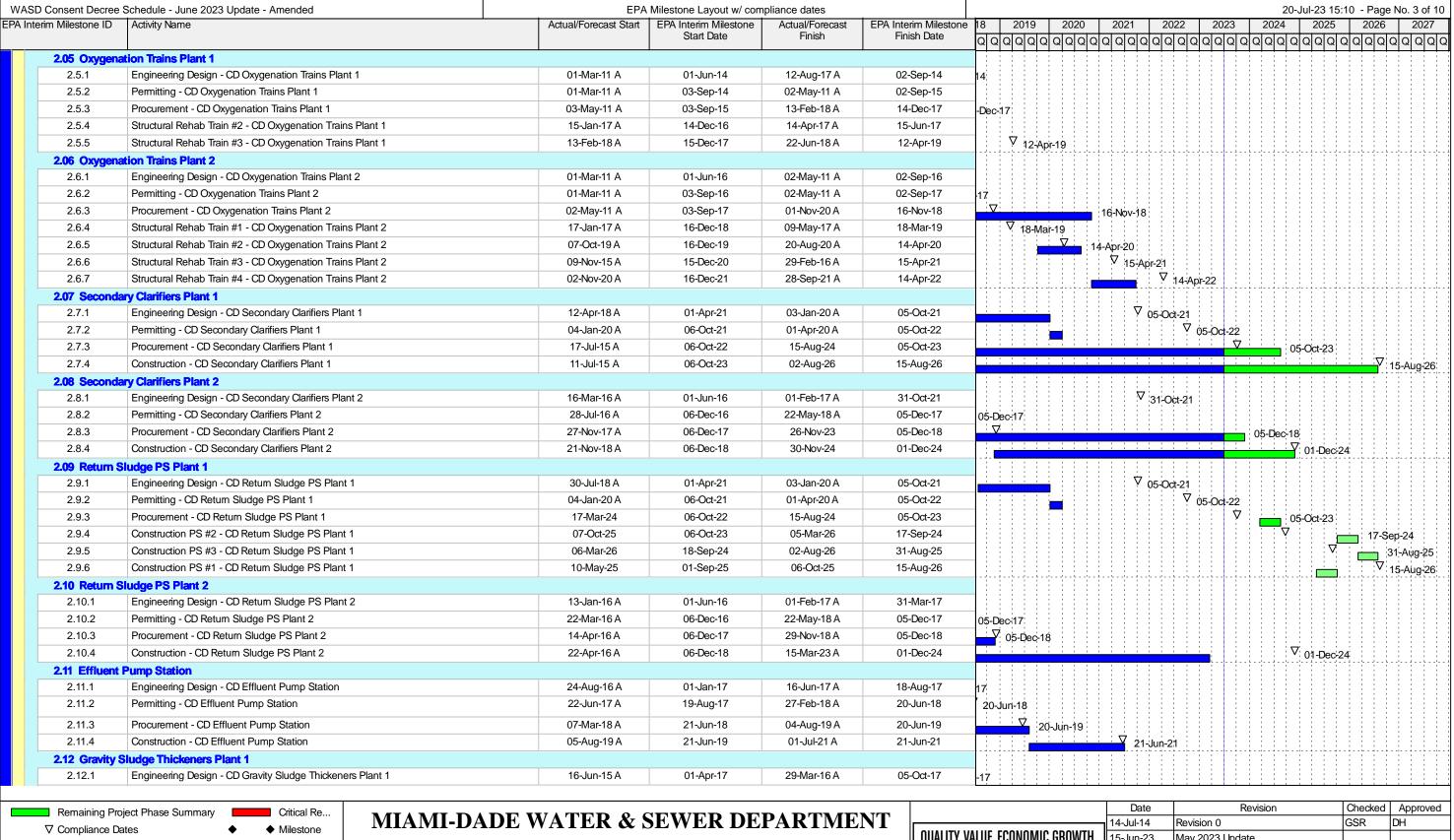
	Table A-5.1 Sewer Pump Station Systems					
Project Number	Project Name	Project Description	Actions Completed During Previous Two (2) Calendar Quarters	Anticipated Actions to Be Performed in the Next Two (2) Calendar Quarters		
5.9	Pumping and Electrical	The Replacement of Pumping and Electrical Equipment PS No. 0301 project is being performed pursuant to Paragraph 19(i) and Appendix D. The existing pump station equipment has reached the end of its useful life and a new pump station is needed to address future capacity needs, sea level rise and storm surge. Phase 1 of the project involves the replacement of the pumps, electrical equipment and generators, in addition to rehabilitation of the HVAC equipment of PS No. 0301. Phase 2 will include the construction of a new submersible pump station.		N/A		
5.10		The Upgrade of PS No. 0488 project is being performed pursuant to Paragraph 19(i) and Appendix D. The existing equipment is beyond its useful life. This project involves the conversion of the PS a submersible type station.	This project was completed on December 8, 2016, ahead of the CD compliance date of May 9, 2018.	N/A		
5.11	Installation of 60 inch FM from Kendall Dr. to PS No. 0536	Currently, there is a pressure differential and increase flow transfer between PS No. 0559 and PS No. 0536. The purpose of this project was originally to install a 60 inch FM from Kendall Dr. to PS No. 0536 to eliminate the 42 inch reduction in the 60 inch FM. System reviews and analysis has determined that the installation of a 48 inch cross connection between the existing 72 inch effluent FM to an existing 48 inch force main will accomplish the desired reduction in pressure differential.	Construction was completed on February 13, 2019, ahead of CD compliance date of May 18, 2019.	N/A		
5.12	Replacement of	The Replacement of Switchgear PS No. 0187 project is being performed pursuant to Paragraph 19(i) and Appendix D. The existing PS equipment is beyond its useful life and parts are not readily available. This project involves the demolition of the four (4) existing 450 hp pumps (3 two-speed, and 1 with Anvic Drive) and the installation of four (4) new 450 hp pumps and motors, with new VFDs, replacement of electrical switchgear, HVAC and lighting upgrades, expansion of Electrical Room, generator upgrades, and replacement of plug valves and control valves.	Construction was completed on March 25, 2019, ahead of the CD compliance date of March 26, 2019.	N/A		
5.13	Emergency	The Refurbish Emergency Generators and Controls at regional PSs project is being performed pursuant to Paragraph 19(i) and Appendix D. The emergency backup generators are unreliable due to the age of the controllers and the condition of the wiring on the engines. The purpose of this project is to refurbish emergency generators and controls at regional PSs.	Construction was completed on February 4, 2016, ahead of the CD compliance date of July 20, 2016.	N/A		
5.14	Upgrade of PSs	The Upgrade of PSs No. 0086 and 0492 project was performed and completed pursuant to Paragraph 19(i) and Appendix D. The project was designed to increase reliability and extend the service life of the pump station. The pump stations also exceeded the Adequate Transmission Capacity Criteria with a NAPOT of greater than 10 hours. For this project, PS No. 0086 was converted to a submersible type pump station with an existing wet well and the electrical controls and instrumentation were upgraded. The electrical controls and instrumentation for PS No. 0492 were upgraded. It was also rehabilitated to a new submersible type pump station.	of December 31, 2013.	N/A		

	Table A-5.1 Sewer Pump Station Systems					
Project Number	Project Name	Project Description	Actions Completed During Previous Two (2) Calendar Quarters	Anticipated Actions to Be Performed in the Next Two (2) Calendar Quarters		
5.15	Upgrade of PSs Nos. 0065, 0201, 0334, 0374, 0607	The Upgrade of PSs No. 0065, 0201, 0334, 0374, 0607 project is being performed pursuant to Paragraph 19(i) and Appendix D. The pump stations exceed the Adequate Transmission Capacity Criteria with a NAPOT of greater than 10 hours. The PS No. 0065 is being upgraded to include new submersible pumps in the existing dry well, installation of larger suction and discharge piping, and an electrical upgrade. The PS No. 0201 is being upgraded to include new submersible pumps, installation of a new valve box, an electrical upgrade and 48 l/l repairs for a flow of 176 gpm. The PS No. 0334 project involves the conversion to a new submersible type pump station, an electrical upgrade and the installation of 2,200 L.F. of new 8 inch FM. The PS No. 0374 is being upgraded to include new submersible pumps, installation of a new valve box, an electrical upgrade and the installation of 320 L.F. of new 8 inch FM. The PS No. 0607 project involves the conversion to a new submersible type pump station and an electrical upgrade.	This project was completed on December 30, 2015, ahead of the CD compliance date December 31, 2015.	N/A		
5.16	Upgrade of PSs Nos.0198, 0437, 0466, 0680	The Upgrade of PSs No. 0198, 0437, 0466, 0680 project is being performed pursuant to Paragraph 19(i) and Appendix D. These pump stations exceed the Adequate Transmission Capacity Criteria with a NAPOT of greater than 10 hours. The PS No. 0198 is being upgraded to include new submersible pumps in a new triplex wet well, an electrical upgrade and flow isolation. PS No. 0437 is being upgraded to include new dry pit submersible pumps, replacement of roughly 100 linear feet of 10" force main to the street connection, and electrical upgrades. PSW0466 is being upgraded to include refurbishment of the existing wet well and repairs to pipes and valves. PS No. 0680 is being upgraded to include new submersible pumps, new valve box, electrical upgrades and a new generator with sub-base tank. This project has been divided into four (4) child projects. With the following current statuses: 1) Pump Station No. 0198 Compliance Project. The CD Compliance deadline of December 31, 2016 was not achieved. The PMCM and WASD are working with the Contractor to try and complete the remaining work. 2) Pump Station No. 0437 Upgrade. 3) Pump Station No. 0466 Compliance Project. 4) Pump Station No. 0680 Upgrade.		N/A		
5.17	Upgrade of PSs Nos. 0037, 0351, 0370, 0403	The Upgrade of PSs No. 0037, 0351, 0370, 0403 project is being performed pursuant to Paragraph 19(i) and Appendix D. The pump stations exceed the Adequate Transmission Capacity Criteria with a NAPOT of greater than 10 hours. The PS No. 0037 project involves the conversion to a new submersible type pump station and an electrical upgrade. The PS No. 0351 is being upgraded to include new submersible pumps, installation of a new valve box, an electrical upgrade and the replacement of 360 L.F. of 4 inch with 8 inch FM. The PS No. 0370 project involves the conversion to a new submersible type pump station, an electrical upgrade and the installation of 760 L.F. of new 8 inch FM. The PS No. 0403 project involves the conversion to a new submersible type pump station, an electrical upgrade and the installation of an on-site generator. This project is split into four (4) different sub/child projects (one per pump station). 5.17(1) Pump Station 0037 Compliance Project 5.17(2) Pump Station No. 0351 Upgrade 5.17(3) Pump Station No. 0370 Upgrade and Installation of FM 5.17(4) Pump Station 0403 Upgrade	This project was completed on April 30, 2018, ahead of CD compliance date of November 20, 2018. 5.17(1) PS No. 0037: Construction was completed on November 14, 2017. 5.17(2) PS No. 0351: Construction was completed on December 1, 2017. 5.17(3) PS No. 0370: Construction was completed on January 11, 2018. 5.17(4) PS No. 0403: Construction was completed on April 30, 2018.	N/A		

		Table A-5.1 Sewer Pump Station Systems		
Project Numbe	Project Name	Project Description	Actions Completed During Previous Two (2) Calendar Quarters	Anticipated Actions to Be Performed in the Next Two (2) Calendar Quarters
5.18	Upgrade of PSs Nos. 0441, 0491, 0710, 0827, 0852, 1236	submersible pumps, installation of a new valve vault, an electrical upgrade and the replacement	November 15, 2019. 5.18(3) Construction was completed on August 14, 2019. 5.18(4) Construction was completed on November 18, 2019. 5.18(5) Construction was completed on	N/A
5.19	SCADA RTU Upgrades	The SCADA RTU Upgrades project is being performed pursuant to Paragraph 19(i) and Appendix D. The current radio communication system is obsolete and it is difficult to procure parts. The purpose of the project is to upgrade the SCADA remote telemetry units for 635 pump stations to maintain operational sustainability.	Construction was completed on November 23, 2015 ahead of the CD compliance date March 18, 2016.	N/A







Remaining Project Phase Summary

∇ Compliance Dates

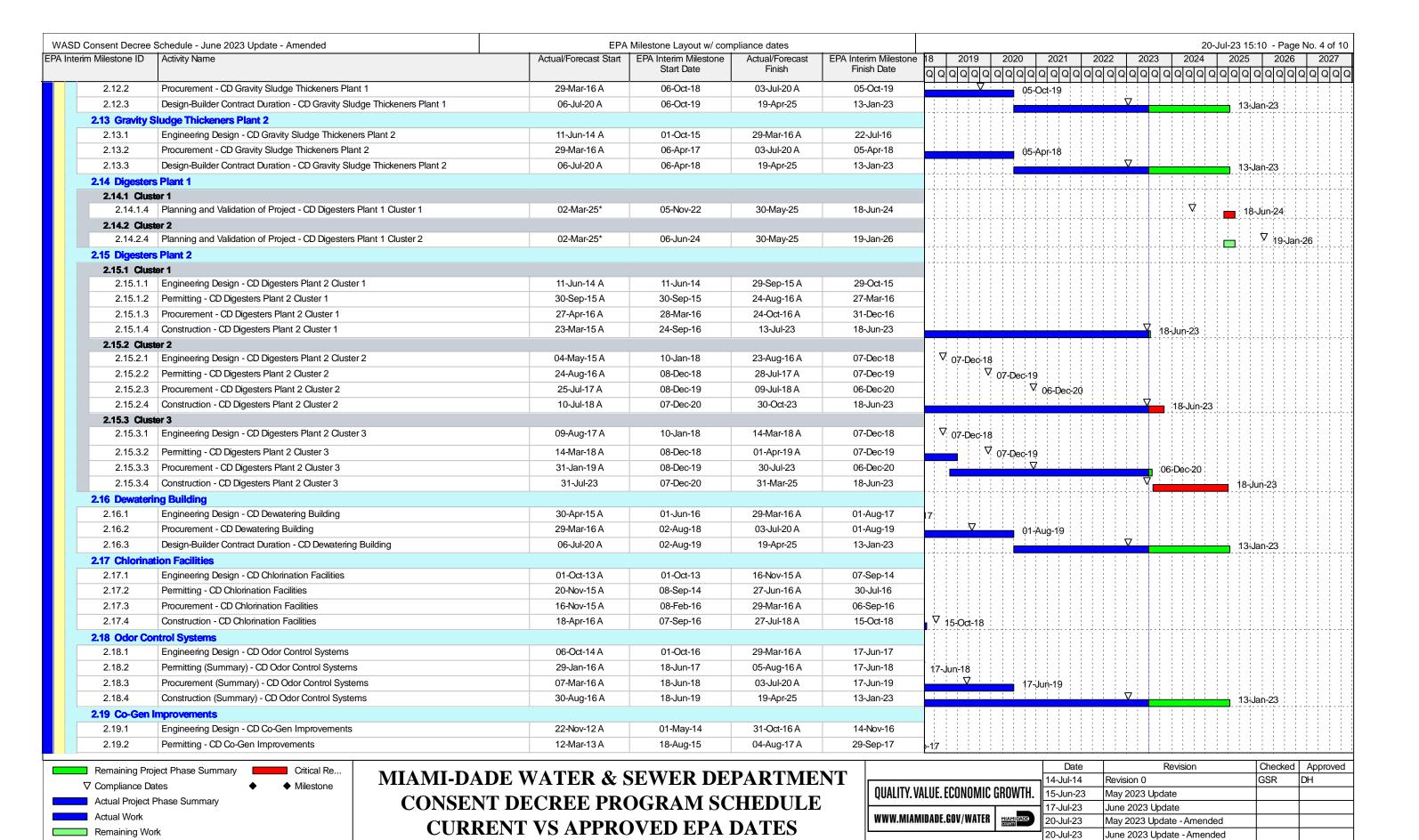
Actual Project Phase Summary

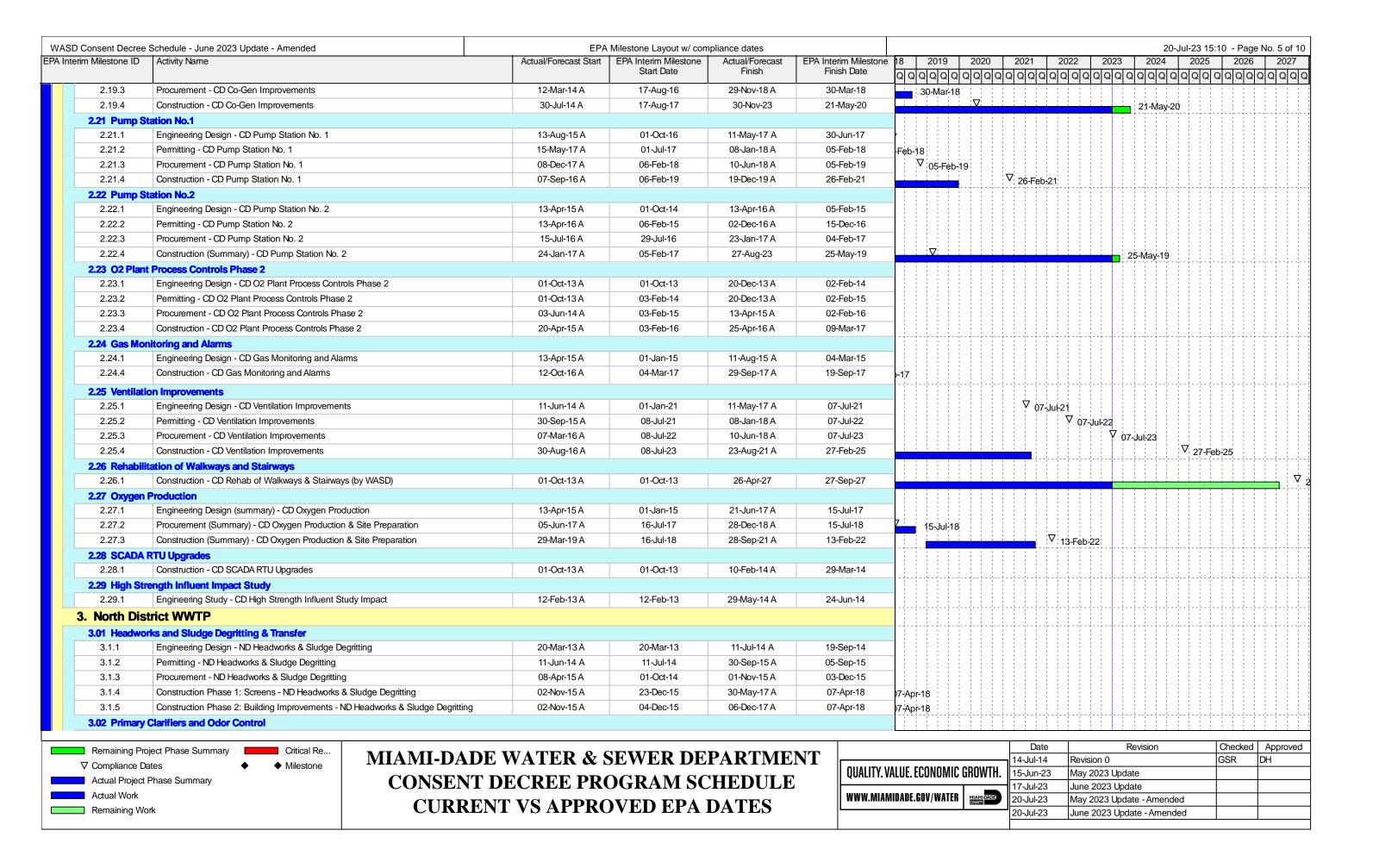
Actual Work

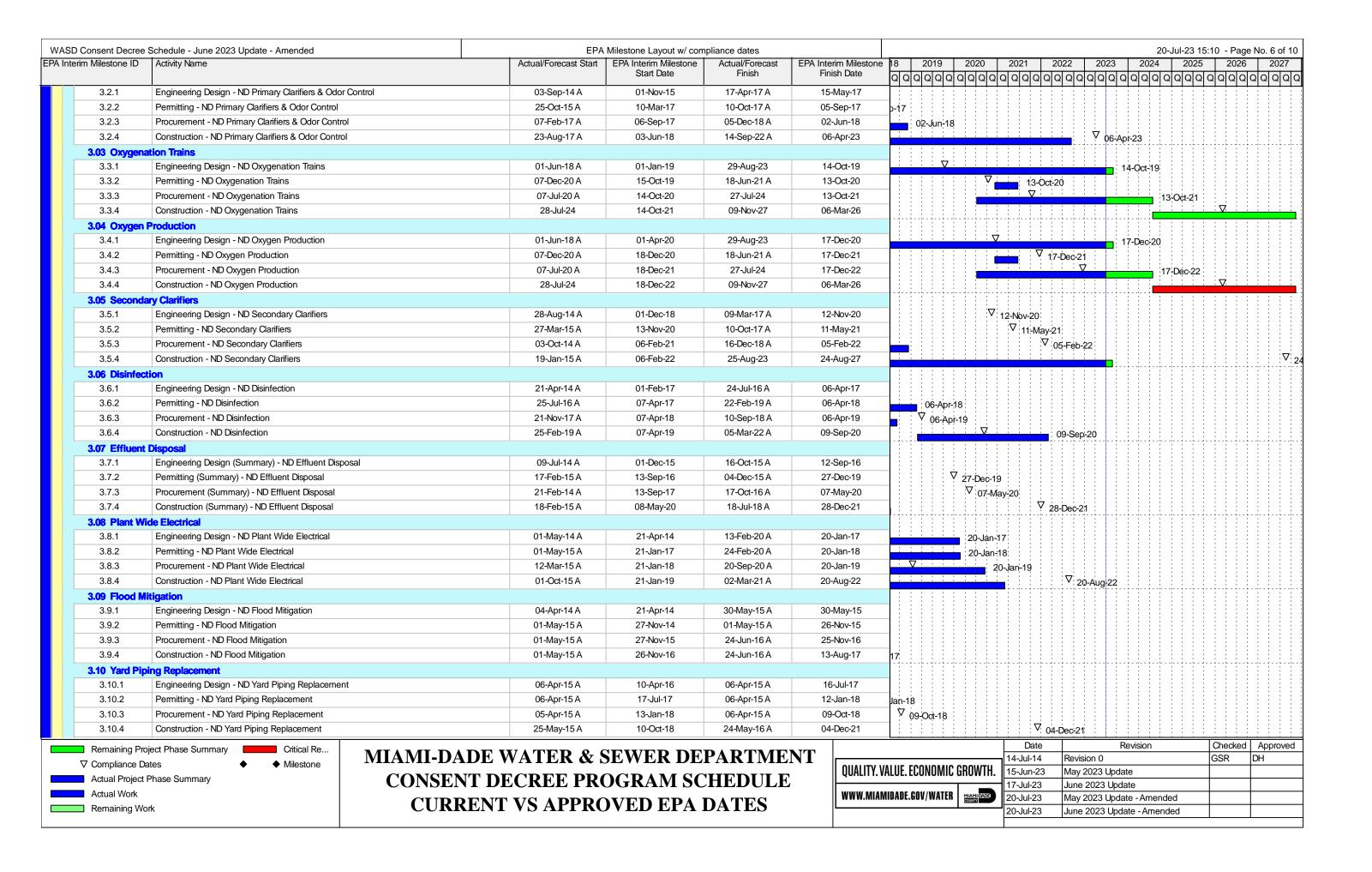
Remaining Work

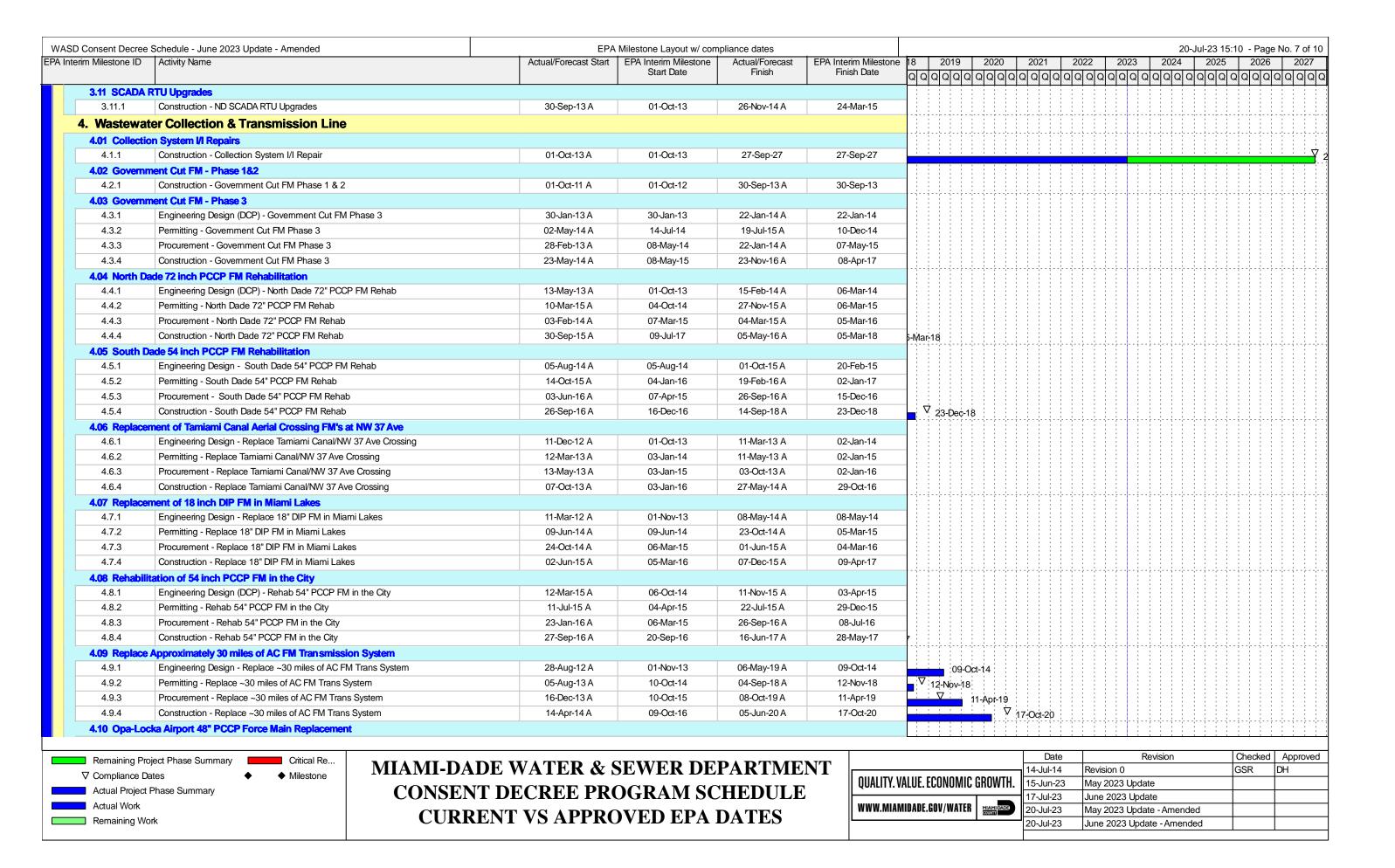
MIAMI-DADE WATER & SEWER DEPARTMENT CONSENT DECREE PROGRAM SCHEDULE CURRENT VS APPROVED EPA DATES

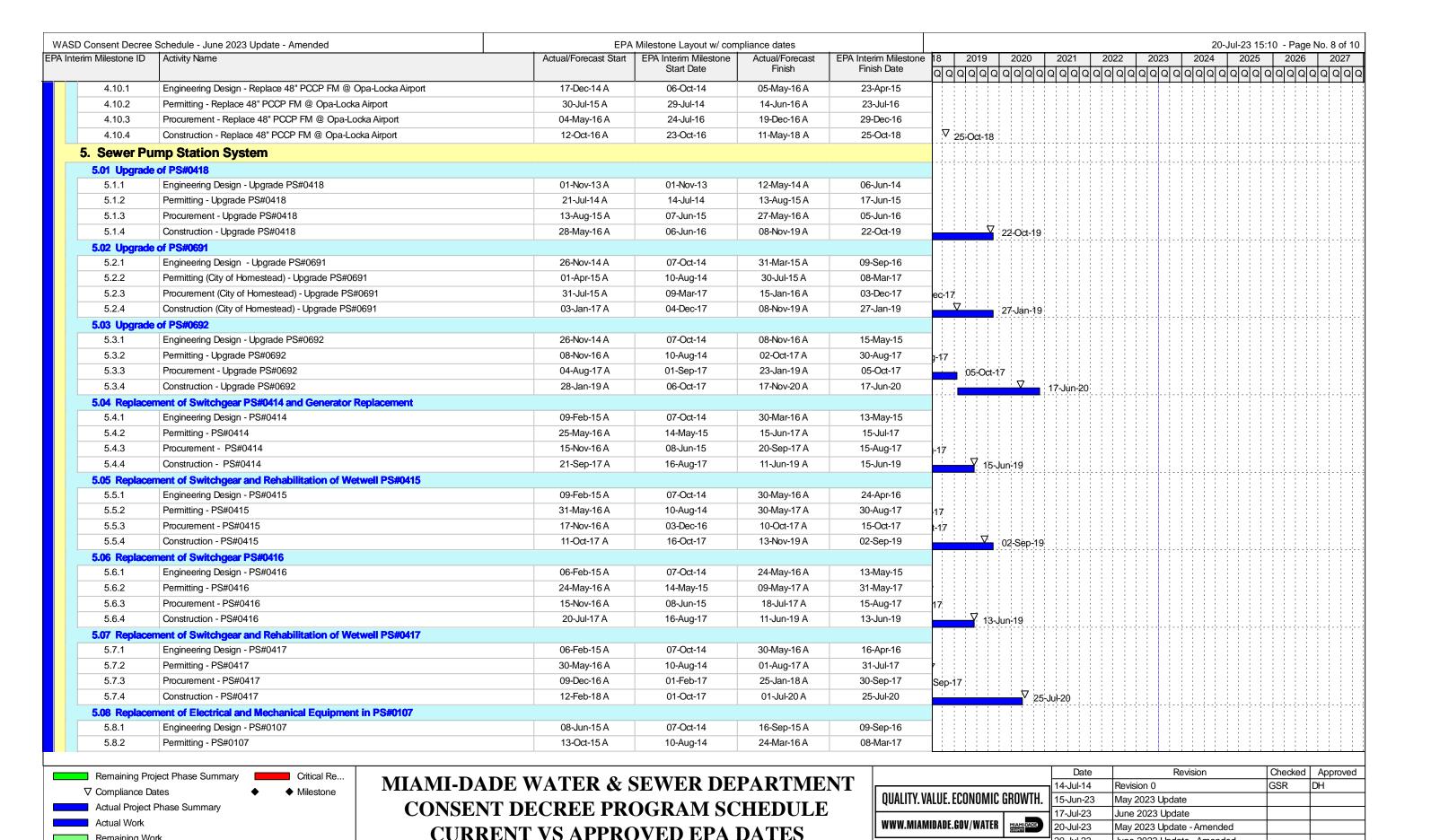
		Date	Revision	Checked	Approved
		14-Jul-14	Revision 0	GSR	DH
		15-Jun-23	May 2023 Update		
		17-Jul-23	June 2023 Update		
WWW.MIAMIDADE.GOV/WATER MIAMIDADE GOURTI		20-Jul-23	May 2023 Update - Amended		
		20-Jul-23	June 2023 Update - Amended		







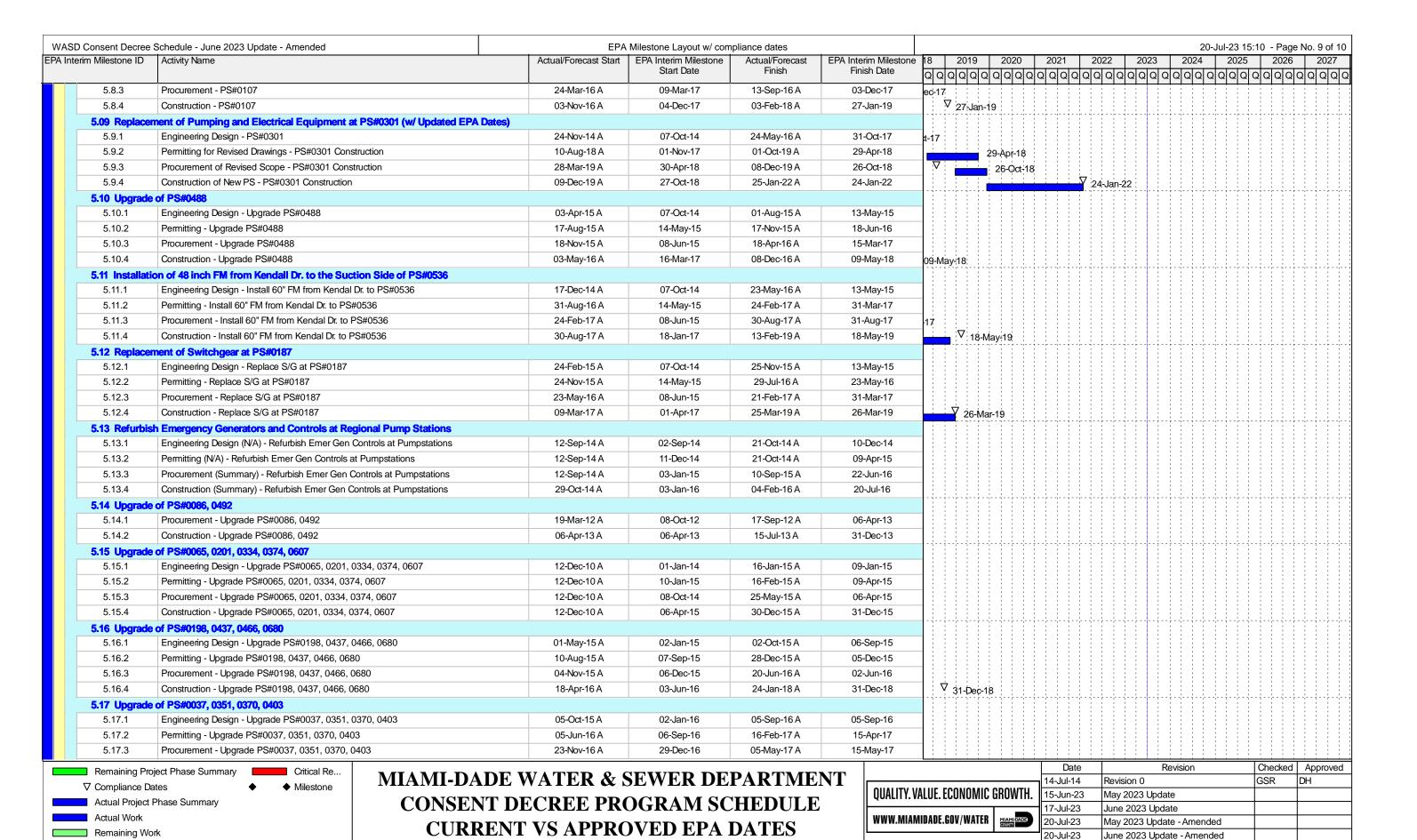




20-Jul-23

June 2023 Update - Amended

Remaining Work



WASD Consent Decree Schedule - June 2023 Update - Amended		EPA	Milestone Layout w/ com	pliance dates		20-Jul-23 15:10 - Page				- Page N	No. 10 of 10							
EPA Ir	nterim Milestone ID	Activity Name	Actual/Forecast Start	EPA Interim Milestone	Actual/Forecast	EPA Interim Milestone	18	2019)	2020	2021	2022	2023	20)24	2025	2026	2027
				Start Date	Finish	Finish Date	QQ	QQQ	QQ	QQQ	<u> </u>			QQQ	QQC		QQQ	20000
	5.17.4	Construction - Upgrade PS#0037, 0351, 0370, 0403	12-Apr-17 A	16-May-17	30-Apr-18 A	20-Nov-18	Ī∇	20-Nov	-18									
	5.18 Upgrade	of PS#0441, 0491, 0710, 0827, 0852, 1236																
	5.18.1	Engineering Design - Upgrade PS#0441, 0491, 0710, 0827, 0852, 1236	09-Mar-17 A	15-Mar-17	23-Aug-17 A	30-Sep-17	-17											
	5.18.2	Permitting - Upgrade PS#0441, 0491, 0710, 0827, 0852, 1236	10-Jul-17 A	01-Oct-17	13-Jun-18 A	30-Jan-18		lan-18										
	5.18.3	Procurement - Upgrade PS#0441, 0491, 0710, 0827, 0852, 1236	06-Feb-18 A	08-Oct-17	23-Aug-18 A	06-Apr-18		3-Apr-18										
	5.18.4	Construction - Upgrade PS#0441, 0491, 0710, 0827, 0852, 1236	12-Dec-17 A	06-Apr-18	18-Nov-19 A	13-Dec-19	<u> </u>	: : :	√ 1	13-Dec-19								
	5.19 SCADA	RTU Upgrades					1									1		
	5.19.1	Construction - PS SCADA RTU Upgrades	01-Oct-13 A	01-Oct-13	23-Nov-15 A	18-Mar-16	1 :											
	6. Suppleme	ental Environmental Project																-,,,,
	6.0.1	Engineering Design - SEP	08-Jun-15 A		23-Nov-16 A	08-Apr-17												
	6.0.4	Construction Summary - SEP	14-Dec-15 A		26-Dec-18 A	18-Nov-19												

Remaining Project Phase Summary

∇ Compliance Dates

Actual Project Phase Summary

Actual Work

Remaining Work

MIAMI-DADE WATER & SEWER DEPARTMENT CONSENT DECREE PROGRAM SCHEDULE CURRENT VS APPROVED EPA DATES

ı		SSC - 8007710771007	14-Jul-14	Revision 0		
	QUALITY. VALUE. ECONOMIC G	GROWTH.	15-Jun-23	May 2023 U		
			17-Jul-23	June 2023 l		
	WWW.MIAMIDADE.GOV/WATER	MIAMI-DADE COUNTY	20-Jul-23	May 2023 U		
	L		20-Jul-23	June 2023 L		

	Date	Revision	Checked	Approved
٦	14-Jul-14	Revision 0	GSR	DH
	15-Jun-23	May 2023 Update		
1	17-Jul-23	June 2023 Update		
	20-Jul-23	May 2023 Update - Amended		
_	20-Jul-23	June 2023 Update - Amended		

Appendix C CMOM Program: Financial Analysis Program Report

MIAMI-DADE WATER AND SEWER DEPARTMENT

Consolidated Financial Projection - Wastewater Systems (\$000) Fiscal Year 23 Actuals (October - March 2023) (On an accrual basis)

Semi-Annual

In Thousands Audited Unaudited Oct-Sep Oct-Mar

FY 21-22	FY 22-23
Actual	Actual
\$473,058	\$243,619
\$4,222	\$14,668
\$16,190	\$0
\$79,795	\$0
\$573,265	\$258,287
(\$293,563)	(\$152,530)
(\$198,608)	(\$123,927)
(\$79,000)	\$0
(\$2,094)	(\$2,055)
\$0	\$0
(\$573,265)	(\$278,512)
\$0	(\$20,225)
0.00%	0.00%
	\$473,058 \$4,222 \$16,190 \$79,795 \$573,265 (\$293,563) (\$198,608) (\$79,000) (\$2,094) \$0 (\$573,265)

^{*} Unaudited ACTUAL Note: Transfers to capital funds and to/from water and sewer occur at year-end flow of funds entry that record through the audit process.

Water and Wastewater Reserve Balances Projected Fiscal Year-End In Thousands

Reserve Required By Bond Ordinance Water and Wastewater	\$82,900	\$85,884
Water and Wastewater Rate Stabilization Fund Balance	\$30,534	\$30,534
Water and Sewer General Reserve Fund Beginning Balance	\$79,708	\$81,362
Water and Wastewater Systems Transfer to/(from) General Reserve *	\$1,654	\$0
Water and Sewer General Reserve Fund Ending Balance	\$81,362	\$81,362

Miami-Dade Water and Sewer Department Statement of Revenues, Expenses and Changes in Net Position WASTEWATER - Wastewater Funds

For 6 Months Ending March 31, 2023

Report Id: WGLZ11B Run on: 04/13/23 08:40 AM

	Unaudited FY 2023			FY 2	N22
	Actual	Budget	Variance Fav/(Unfav)	Actual	Variance Fav/(Unfav)
OPERATING REVENUES					
Retail Water	-		-	-	-
Retail Wastewater	182,064,578.58	181,088,112.00	976,466.58	172,100,647.19	9,963,931.39
Wholesale Water	-	-	-	-	-
Wholesale Wastewater	51,957,086.69	45,850,434.00	6,106,652.69	43,425,237.54	8,531,849.15
Other Revenues	9,597,445.95	6,638,707.00	2,958,738.95	6,534,337.14	3,063,108.81
TOTAL OPERATING REVENUES	243,619,111.22	233,577,253.00	10,041,858.22	222,060,221.87	21,558,889.35
OPERATING & MAINTENANCE EXPENSES					
Water Source of Supply	-	•	-	-	-
Water Pumping	-	-	-	-	-
Water Treatment and Purification	-	-	-	-	-
Water Transmission and Distribution	-	-	-	-	-
Sewer Collection	18,601,476.25	18,016,212.57	(585,263.68)	16,279,599.06	(2,321,877.19)
Sewer Pumping	31,411,413.23	28,227,133.25	(3,184,279.98)	26,192,616.13	(5,218,797.10)
Sewer Treatment and Disposal	65,669,223.37	57,820,632.82	(7,848,590.55)	59,283,511.94	(6,385,711.43)
Customer Accounting	1,900,104.39	2,132,283.25	232,178.86	1,944,301.45	44,197.06
Customer Service	6,781,963.94	6,047,380.18	(734,583.76)	5,259,999.73	(1,521,964.21)
General and Administration	28,165,309.69	32,990,323.06	4,825,013.37	24,472,880.16	(3,692,429.53)
Fringes and Overhead	-	•	-	-	-
Stores Overhead	-	-	-	-	-
Vehicle Overhead	-	-	-	-	-
TOTAL OPERATING & MAINTENANCE EXPENSES	152,529,490.87	145,233,965.13	(7,295,525.74)	133,432,908.47	(19,096,582.40)
OPERATING INCOME BEFORE DEPRECIATION	91,089,620.35	88,343,287.87	2,746,332.48	88,627,313.40	2,462,306.95
Depreciation	79,167,730.91	-	(79,167,730.91)	79,218,573.88	50,842.97
OPERATING INCOME (LOSS)	11,921,889.44	88,343,287.87	(76,421,398.43)	9,408,739.52	2,513,149.92
NON-OPERATING REVENUE (EXPENSE)					
Customer Connection Fees	15,725,430.64	-	15,725,430.64	17,142,566.18	(1,417,135.54)
Other Revenue	332,602.12	-	332,602.12	96,961.39	235,640.73
Other Expense	-	-	-	-	-
Change in Fair Value	-	-	-	-	-
Interest Income	13,132,672.26	-	13,132,672.26	813,639.01	12,319,033.25
Interest Expense	(51,799,787.57)	-	(51,799,787.57)	(54,957,181.19)	3,157,393.62
Capitalized Interest	-	-	-	-	-
Amortization of Debt Issue	(2,952,595.92)	-	(2,952,595.92)	(3,067,709.52)	115,113.60
Operating Disaster Revenue	-	-	-	-	-

Miami-Dade Water and Sewer Department Statement of Revenues, Expenses and Changes in Net Position WASTEWATER - Wastewater Funds

For 6 Months Ending March 31, 2023

Report Id: WGLZ11B Run on: 04/13/23 08:40 AM

		Unaudited FY 2023		FY 20	122
		1 1 2023	Variance	1120	Variance
	Actual	Budget	Fav/(Unfav)	Actual	Fav/(Unfav)
Operating Grants	-	- Duaget		- Actual	-
Job Order Recovery	488,876.58	-	488,876.58	314,443.36	174,433.22
Job Order Expenses	(800,142.57)	-	(800,142.57)	(456,263.92)	(343,878.65)
Gen Fund Admin Support Fee	-	-	-	-	-
Non-Operating Transfers	-	-	-	-	-
Non-Operating Activity	-	-	-	-	-
Non-O&M Activity	-	-	-	-	-
TOTAL NON-OPERATING REVENUE (EXPENSE)	(25,872,944.46)	-	(25,872,944.46)	(40,113,544.69)	14,240,600.23
INCOME (LOSS) BEFORE CAPITAL CONTRIBUTIONS	(13,951,055.02)	88,343,287.87	(102,294,342.89)	(30,704,805.17)	16,753,750.15
Capital Contributions	7,043,943.67		7,043,943.67	6,546,603.72	497,339.95
INCREASE (DECREASE) IN NET POSITION	(6,907,111.35)	88,343,287.87	(95,250,399.22)	(24,158,201.45)	17,251,090.10

Report Id: WFR018 Run on: 07/10/23 12:46 PM

		Annual	YEAR-TO-DATE (OCTOBER - MARCH 2			VEAR-TO-DATE (1231
		Budget 2023	Actual 2023	Budget 2023	Actual 2022	Budget 2022	
OPERATING 8	MAINTENANCE EXPENSES						
100057	OM Activity - GL use only (SC)	581,560	493,665	290,780	668,932	288,500	
225002	Sewer Collection & Trans (SC)	-	-	230,700	-	134,327	
226002	Sewer Collection & Trans (SC)	20,350	16,339	5,344	109,990	103,428	
260004	Security Services (SC)	850,000	481,649	399,075	371,409	327,530	
260110	Communications (SC)	303,906	250,040	152,316	137,041	151,768	
260402	Damages (SC)	-	-	-	6,886	14,575	
350105	Construction Mgmt (SC)	-	319,606	-	212	-	
520101	Install. of Elect Equip (SC)	-	1,053	-	-	-	
520121	Maint. of Elect Equip (SC)	-	1,957	-	-	-	
520521	Grounds Installs/Landscp (SC)	-	2,168	-	503	-	
520601	Indoor Air Qly Insp Compl (SC)	-	4 000	-	40.040	11,698	
520621 520661	Install Mech/Hvac-Refr Eq (SC) Maint. of Mech Hvac Equip (SC)	-	4,296	-	10,818	- 50	
520777	Maint. of Plumbing Equip (SC)		_		927	50	
520871	Misc Projects/Tasks (SC)		_		167	_	
520913	Painting (SC)	_	2,150	_	-	_	
520921	Structural Misc Task (SC)	_	88	_	3,451	_	
620004	Sewer Collection & Trans (SC)	895,000	244,241	420,203	241,900	234,886	
630117	Sewer Collection & Trans (SC)	-	-	-	-	1,170	
711301	Sewer Meter Related Work (SC)	1,079,070	576,290	538,645	431,417	525,412	
711302	Maint Swr Meter Vaults (SC)	-	185	-	-	-	
810002	Sewer Collection Actv (SC)	-	121,113	-	2,670	-	
811015	Telemetering/SCADA (SC)	76,900	13,967	74,303	13,034	74,059	
840001	Admin. & General (SC)	7,728,253	3,183,898	3,574,336	3,659,784	1,634,306	
840002	Facilities Maint (SC)	13,800	13,278	6,479	7,158	11,230	
840101	Cleaning (SC)	3,367,629	2,016,725	1,647,113	1,952,654	1,605,978	
840102 840103	Evaluation/Review (SC) Force Main Inspection (SC)	850,879	454,005	427,050	479,728 10,761	343,383 42,351	
840103	Inspection-Repair Shop (SC)	966,306	855,079	458,109	543,591	389,789	
840105	Joint Grouting (SC)	102,500	610,131	51,004	68,376	36,344	
840106	Lateral TV Inspection (SC)	245,509	543,307	122,845	470,188	100,350	
840107	Manhole Inspections (SC)	-	30,427	-	6,726	-	
840108	Manhole Sealing (SC)	-	349,049	-	493,878	171,345	
840109	Metering-Conductivity (SC)	467,000	13,688	219,257	71,588	121,975	
840110	Metering-Night Flow (SC)	-	166,008	-	144,907	-	
840112	Special Projects Inspect (SC)	4,280,994	625,078	2,148,627	272,130	2,280,578	
840114	Smoke Test (SC)	1,200	22,064	563	50,021	561	
840117	I/I Contract - Inspection (SC)	1,700,000	-	798,150	(297,215)	935,800	
840118	Sect Metal Sleeve Main Li (SC)	-	6,398	-	9,837	-	
840119	Deroot Main Line (SC)	-	30,184	-	13,237 18,355	-	
840120 840121	Descale Main Line (SC) Heavy Clean Main Line (SC)		29,666 45,339		28,270	-	
840122	Gravity Main CCTV Insp (SC)	327,700	1,191,698	163,463	1,199,143	14,500	
840123	Grout Latrl Annular Space (SC)	021,100	110,075	100,400	(897)		
840124	Smart Cover Inspections (SC)	_	43,464	-	7,559	_	
840125	General Inspections (SC)	-	3,568	-	11,357	-	
840126	Customer Complaints (SC)	-	28,816	-	1,895	-	
840127	Critical Asset Pipes (SC)	-	7,970	-	6,307	-	
840128	City Permitting and Insp (SC)	-	11,846	-	10,538	-	
840129	Canal Crossing Inspection (SC)	-	11,685	-	-	-	
840201	Air Rel Valve Maint & Ble (SC)	-	25,277	-	4,885	-	
840202	Aut Air Rel Valve Install (SC)	-	-	-	991	-	
840203	Autom Air Rel Valve Rep (SC)	-	59,313	-	66,879	-	
840204 840205	Dye Tests (SC)	-	24,046 2,433	-	14,844 1,132	-	
840206	Force Main Installation (SC) Force Main Repairs (SC)	2,053,600	504,759	986,612	503,573	1,095,947	
840207	Gravity Main Installation (SC)	2,000,000	46,061	300,012	(12)	1,030,047	
840208	Gravity Main Point Reps (SC)	4,291,016	1,169,562	2,097,342	1,188,147	3,125,974	
840209	Lateral Location (SC)	,,	-	-	709	-, -==,	
=					:		

Report Id: WFR018 Run on: 07/10/23 12:46 PM

		Annual	YEAR-TO-DATE (OCTOBER - MARCH 2023)			
		Budget	Actual	Budget	Actual	Budget
		2023	2023	2023	2022	2022
840210	Lateral Point Repairs (SC)	2,551,200	1,698,987	1,197,788	1,165,448	864,664
840211	Maint./Rep-Rep Shop (SC)	288,100	61,213	138,635	120,671	159,337
840212	Manhole Installation (SC)	-	5,637	-	(31)	-
840213	Manhole-Repairs (SC)	-	342,024	-	283,663	730,158
840214	Restoration (SC)	-	605,209	-	661,507	1,450
840215	Sewer Lateral Inspection (SC)	-	1,506	-	-	-
840216	Sewer Lateral Install. (SC)	-	705	-	3,650	-
840217	System Valve Exercising (SC)	4,186,398	1,046,522	2,097,667	885,357	2,328,760
840218	System Valve Installation (SC)	-	4,676	-	92,290	-
840219	System Valve Repair (SC)	-	5,916	-	7,295	-
840221	Special Projects-M&R Sec(SC)	-	1,144	-	(304)	-
840240	Assisting Other Divisions (SC)	-	1,999	-	20,050	-
840241	Smart Cover Maint/Repairs (SC)	4.050	62,067	-	19,541	-
850129	Metering (SC)	1,050	166	507	82	636
Sewer Coll	ection	37,229,920	18,601,476	18,016,213	16,279,599	17,862,820
100058	OM Activity - GL use only (SP)	913,965	767,247	456,983	1,034,781	453,000
210003	Pump Stations (SP)	510,305	74,704	400,000	1,004,701	400,000
225001	Sewer Pumping (SP)	_	685		_	140,441
226003	Sewer Pumping (SP)	56,950	1,180	26,738	_	3,636
229001	Sewer Pumping (SP)	-	-	20,700	9,471	-
260005	Security Services (SP)	660,000	424,375	309,870	269,205	280,740
260120	Communications (SP)	361,849	256,558	181,561	239,789	130,549
350102	Construction Mgmt (SP)		16,154	· -	11,747	· -
520002	Admin. & General (SP)	25,000	(3,066)	11,738	, -	12,000
520102	Install. of Elect Equip (SP)	_	612	-	-	-
520301	Fueling/Recovery Deliv (SP)	-	54,427	-	56,305	19,132
520522	Grounds Installs/Landscp (SP)	-	390	-	361	-
520542	Grounds Maint. Services (SP)	171,571	79,593	86,111	123,820	111,659
520622	Install Mech/Hvac-Refr Eq (SP)	-	3,862	-	3,754	-
520642	Maintenance Contracts (SP)	-	-	-	-	234
520662	Maint. of Mech Hvac Equip (SP)	1,550	4,596	728	11,947	702
520778	Maint. of Plumbing Equip (SP)	119,271	63,309	59,862	15,228	52,379
520872	Misc Projects/Tasks (SP)	-	11,446	-	148	-
520902	Carpentry (SP)	-	-	-	554	-
520914	Painting (SP)		-	-	404	-
520922	Structural Misc Task (SP)	718,753	331,530	360,742	45,350	319,587
630112	Hazardous Waste Disposal (SP)	5,000	517	2,348	-	2,500
630114	Sewer Pumping (SP)	163,100	28,817	76,575	6,624	41,202
811016	Telemetering/SCADA (SP)	2,306,904	1,417,090	1,163,710	1,313,766	549,659
830001	Adm&Gnl (SP)	2,031,630	1,192,784	984,934	1,043,520	803,831
830002	Adm&Gnl-Admin Support (SP)	775,805	265,456	389,345	326,564	964,936
830003 830004	Adm&Gnl-Training (SP) Adm&Gnl-Supv (SP)	7,000 105,969	18,263 57,039	3,299 53,169	23,218 72,095	11,854 68,395
830005	Adm&Gnl-Supv (SP)	307,800	465,561	145,738	518,046	201,866
830100	Odor Control (SP)	307,000	2,646	145,736	310,040	201,000
830101	Odor Ctrl-Maintenance (SP)	_	44,854	-	-	-
830102	Odor Ctrl-Other (SP)		1,254		_	
830200	Operations (SP)	_	58,189	_	37,150	_
830201	OP-Shutdowns (SP)	_	-	_	-	106
830203	OP-Supv (SP)	1,818,517	964,708	912,212	657,156	453,527
830204	OP-Engineering (SP)	-	7,750	-	-	374
830205	OP-Operations (SP)	4,900	- ,, 00	2,413	155	47
830206	OP-Other (SP)	9,158,308	1,842,374	4,593,516	1,391,695	4,411,511
830300	Equipment (SP)	9,495,000	5,245,458	4,669,178	2,993,834	3,769,351
830301	Equip-Routine (SP)	7,561,650	2,838,684	3,782,421	1,770,139	3,168,580
830302	Equip-Preventive (SP)	1,044,918	638,249	521,046	747,911	487,652
830303	Equip-Predictive (SP)	10,900	2,656	5,124	732	4,882
830304	Equip-Corrective (SP)	9,888,700	9,073,542	4,707,144	8,797,114	4,665,549
830305	Equip-Engineering (SP)	2,200	184	1,033	326	94
830306	Equip-Supervision (SP)	1,249,298	795,987	626,244	833,566	400,256

Report Id: WFR018 Run on: 07/10/23 12:46 PM

		Annual	YEAF	023)		
		Budget	Actual	Budget	Actual	Budget
		2023	2023	2023	2022	2022
830307	Equip-Other (SP)	63,200	205,784	29,980	179,338	258,017
830401	GroundsRoutine (SP)	8,400	1,745	3,944	-	3,275
830404	GroundsCorrective (SP)	200	-	100	-	468
830405	GroundsEngineering (SP)	-	-	-	-	608
830407	GroundsOther (SP)	-	-	-	-	50
830500	Structures (SP)	54,300	104,334	25,518	20,110	24,618
830501	Struct-Routine (SP)	53,400	194,174	25,105	160,330	40,830
830502	Struct-Preventive (SP)	23,000	442,256	10,924	433,710	-
830503	Struct-Predictive (SP)	1,900	-	900		424
830504	Struct-Corrective (SP)	323,200	344,399	157,589	514,937	141,113
830505	Struct-Engineering (SP)	700	-	335	160	- 075 040
830506	Struct-Supervision (SP)	687,773	359,529	345,071	317,694	275,918
830507	Struct-Other (SP)	4,105,198	865,056	2,049,862	938,948	1,988,186
830603	RemAct/Spil-Shutdowns (SP)	-	577	-	-	59
830605	RemAct/Spil-Clean up (SP)	-	971	400.070	-	-
830700 830703	Inspection (SP)	240,948	114,432	120,870	114,456	10.525
	Insp-ET's (SP)	67,900 5,600	136,986	31,940	172,406 20,919	19,535
830704 830705	Insp-Prop Pump Stations (SP) Insp-Donations (SP)		17,610	2,638 470	20,919	4,144
830802		1,000	-	470	-	- 50 001
830900	Gas Monit Calib-Materials (SP) Emergency (SP)	5,600	-	2,748	1,162	59,891 11,233
830901	Emerg - Hurrican Preparat (SP)	46,600	109,877	22,846	1,028	3,983
830902	Emerg-Hurricane Recovery (SP)	483,900	53,926	240,199	(63)	5,905
830904	Emergency - Run Generator (SP)	7,500	1,138	3,750	4,054	15,118
830906	Emergency - OPP (SP)	13,100	1,130	6,544	14,658	369
830907	Assist other Division (SP)	144,400	62,199	71,572	164,412	40,008
850130	Utilities Monitoring (SP)	1,527,500	1,027,458	755,939	683,925	725,059
850203	Assistance to Other Div (SP)	25,200	1,027,400	12,594	-	50
850209	Maint/Rep-Diesel Eqp/Gens(SP)	213,820	239,410	100,419	30,553	47,250
850213	Maint/Rep-Pump Stations (SP)	144,350	79,888	70,766	63,405	74,281
850220	Maint/Rep-Struct/Grounds (SP)	100	- 0,000	47	-	47
850222	Underground Piping/Valves (SP)	250	_	117	_	538
850226	Telemetering/SCADA (SP)	1,100	_	516	-	515
850228	Odor Control (SP)	100	-	47	-	468
Sewer Pun	nping	57,216,748	31,411,413	28,227,133	26,192,616	25,266,286
100059	OM Activity - GL use only (ST)	2,777,386	1,414,890	1,377,727	1,872,998	869,000
113002	Sewer System Damages (ST)	-		-	77,736	58,731
210001	Sewer Trmnt & Disposal (ST)	1,001,500	14,201	470,204	(100,965)	1,404,168
225003	Sewer Treatment Activity (ST)	633,218	223,719	317,644	392,853	243,670
226001	Sewer Treatment Activity (ST)	1,841,458	1,675,357	924,006	368,435	142,416
227001 228001	Sewer Treatment Activity (ST)	2,900	549 173,344	1,362	436,512	525,882
	Sewer Treatment Activity (ST)	639,392	173,344	320,817	113,606	101,305
229002	Sewer Treatment Activity (ST)	2,000,000	950,069	- 020 000	425,918	632,173
260006 330004	Security Services (ST) Sewer System Damages (ST)	2,000,000	•	939,000	596,904	1,029,380
350107	Construction Mgmt (ST)	-	91,881	-	-	-
520302	Fueling/Recovery Deliv (ST)	2,000	46,771	1,000	25,898	4,121
520463	Fire Protection System (ST)	2,000	64,373	1,000	984	7,121
520501	Grounds Contract Services (ST)	262,453	127,426	131,701	163,542	191,456
520523	Grounds Installs/Landscp (ST)	4,000	4,846	1,878	2,486	2,340
520543	Grounds Maint. Services (ST)	1,634,428	841,236	819,184	622,328	750,198
520623	Install Mech/Hvac-Refr Eq (ST)	1,004,420	14,955		1,709	700,100
520663	Maint. of Mech Hvac Equip (ST)	447,100	615,414	211,957	568,265	575,395
520873	Misc Projects/Tasks (ST)		1,082		5,831	-
520974	Rentals-Other Divisions (ST)		197,964		259,937	
620001	Sewer Treatment Plant (ST)	_	-	_	864,130	938,607
630119	Sewer Treatment Plant (ST)	281,100	126,554	131,976	91,974	135,458
640021	Sewer Disposal Monitoring (ST)	500,500	-	250,235	_	_
740001	LabS Treat & Disp Exp (ST)	3,712,430	1,712,515	1,837,995	1,655,666	1,771,759
810003	Sewer Treatment Actv (ST)	709,000	308,306	332,876	(20,475)	280,740
	. , ,					

Report Id: WFR018 Run on: 07/10/23 12:46 PM

		Annual	YEAR-TO-DATE (OCTOBER - MARCH 2023)			
		Budget	Actual	Budget	Actual	Budget
		2023	2023	2023	2022	2022
811017	Telemetering/SCADA (ST)	3,866,534	1,721,260	1,962,064	1,507,363	2,261,704
811018	Main/Rep-Rad/Com Eq (ST)	84,000	18,023	39,999	20,241	25,262
811021	Instl/Rep/Cam/Surv Eq (ST)	243,858	137,701	122,328	128,144	105,583
850001	Admin. & General (ST)	40,583,627	24,474,716	20,255,120	22,917,023	18,303,293
850002	Adm&Gnl-CMMS (ST)	421,520	216,543	211,548	210,442	239,757
850003	Adm&Gnrl-Supervision (ST)*	-	-	-	-	47
850004	Adm & Gnl-Permitting (ST)	49,700	15,617	23,349	5,241	53,036
850005	CDL Random Testing (ST)	-	300	-	-	50
850006	Training (ST)	19,300	13,709	9,061	19,039	13,119
850103	Emerg Power Generation (ST)	10,200	2,643	5,094	724	590
850104	Odor Control (ST)	7,908,808	5,146,285	3,940,443	3,013,926	3,364,123
850105	Effluent Pumping (ST)	100	9,769	47	-	468
850106	Pumping Stations (ST)	400	-	188	-	948
850109	Training (ST)	41,700	1,733	20,798	34,911	22,146
850111	Purchased Treatment (ST)	1,000	-	470	-	14,177
850112	Reuse Facility (ST)	250	-	117	-	639
850114	Sludge Cons & Diges Ops (ST)	300,200	171,904	140,944	53,981	928
850115	Dewatering (ST)	3,055,250	1,616,712	1,455,979	1,648,695	1,465,699
850116	Solids Handling (ST)	9,186,450	5,087,515	4,579,541	4,700,824	4,552,609
850117	Headworks (ST)	100	-	47	-	47
850119	Secondary Clarification (ST)	1,150	4,673	540	13,130	915
850120	O2 Generation (ST)	409,470	241,862	193,865	601,534	143,623
850121	Non Emer Power Generation (ST)	342,607	91,189	171,919	98,459	121,980
850122	Final Station (ST)	200	-	94	-	94
850123	Deep Well Injection (ST)	2,300,200	-	1,079,944	-	14,552
850124	Tanker Duty (ST)	-	-	-	-	295
850125	Biosolids Processing (ST)	350	-	164	-	167
850127	Vessel Cleaning (ST)	180,520	14,129	90,244	173,000	23,829
850128	Special Projects (ST)	86,200	32,220	43,063	31,135	63,273
850202	Other Maintenance (ST)	496,470	455,941	233,746	326,986	264,111
850204	Assistance to Other Div (ST)	3,900	9,488	1,906	8,918	13,956
850206	Emerg Actv/Emg Gen-Stby (ST)	1,300	135,792	610	28,740	101,968
850208	Maint/Rep-Co-Generation(ST)	737,214	682,532	360,611	634,681	390,794
850210	Maint/Rep-Diesel Eqp/Gens(ST)	3,288,955	1,588,798	1,619,668	1,158,568	1,397,557
850211	Maint/Rep-Plant Equipment (ST)	17,623,315	10,871,138	8,708,130	9,525,872	8,084,634
850212	Maint/Rep-Instr/Ctrls/Mtrs(ST)	282,910	160,441	132,835	176,511	142,411
850214	Maint/Rep-Pump Stations (ST)	550	-	258	-	889
850215	Maint/Rep-Radio/Comm (ST)	300	-	141	-	140
850216	Maint/Rep-Cryogenic Plant (ST)	214,550	39,920	106,702	119,723	118,885
850217	Maint/Rep-Sldg Concnt/Digs(ST)	196,850	26,635	98,170	28,906	161,616
850218	Maint/Rep-Sldg Dewatering(ST)	136,000	9,696	64,218	21,879	1,616,918
850219	Maint/Rep-Sludge Handling (ST)	24,350	3,472	12,035	10,205	7,132
850221	Maint/Rep-Struct/Grounds (ST)	4,509,907	2,332,015	2,245,856	1,964,601	2,088,603
850223	Underground Piping/Valves (ST)	142,386	47,444	71,040	64,263	121,427
850225	Remedial Action/Spills (ST)	200	-	94	-	515
850227	Telemetering/SCADA (ST)	100	28,698	47	27,483	47
850230	Special Projects (ST)	3,523,547	1,652,953	1,748,033	1,582,094	1,471,453
Sewer Trea	atment and Disposal	116,725,368	65,669,223	57,820,633	59,283,512	56,432,808
TOTAL O&	M EXPENSES	515,305,260	261,789,555	257,736,478	233,334,522	239,561,481
TOTAL DI	RECT O&M WASTEWATER SYSTEM		115,682,113		101,755,727	
I O I AL DI	EXPENSES (SC, SP, ST)		Oct-Mar		Oct-Mar	
			FY 2023		FY 2022	

Miami- Dade Water and Sewer Department Wastewater Capital Expenditures by Project/Sub-Projects Data for 10/1/2022 through 3/31/2023

WASD Project #	OMB Project Name	WASD Subproject #	WASD Subproject Name	Total Semi Annual 10/2022 to 03/2023
1002	NORTH DISTRICT UPGRADES- WASTEWATER TREATMENT PLANT	101947	NDWWTP FA MONITORING WELLS TO MEET FDEP REQ.	\$ 6,275.42
1002	NORTH DISTRICT UPGRADES- WASTEWATER TREATMENT PLANT	102220	NT-3C - NDWWTP - EDB # 3 (Replacement Electrical Bldg.)(WIFIA 2)	\$ 607,226.33
1002	NORTH DISTRICT UPGRADES- WASTEWATER TREATMENT PLANT CENTRAL DISTRICT UPGRADES- WASTEWATER	102221	NDWWTP EFFLUENT PUMP STATION AND ELECTRICAL ANNEX	\$ 3,801.68
1003	TREATMENT PLANT CENTRAL DISTRICT OFGRADES- WASTEWATER CENTRAL DISTRICT UPGRADES- WASTEWATER	102205	2.21.02 PS 1 SEAWALL AND HARDENING PROJECT (FEMA) CD2.22.02 - PS 2 BEAUTIFICATION AND HARDENING CITY OF	\$ 79,598.35
1003	TREATMENT PLANT	102206	MIAMI (FEMA) CDWWTP - STORM HARDENING OF NEW HYPOCHLORITE	\$ 336,261.85
1003	CENTRAL DISTRICT UPGRADES- WASTEWATER TREATMENT PLANT	102223	BUILDING. MWH PLANS ALREADY AT 90% READY FOR PERMITTING	\$ 4,797.84
1003	CENTRAL DISTRICT UPGRADES- WASTEWATER TREATMENT PLANT	103024	CT-4 - CDWWTP - NEW MATERIALS MANAGEMENT BUILDING	\$ 354,935.39
1006	SOUTH DISTRICT WASTEWATER TREATMENT PLANT PROJECTS SOUTH DISTRICT UPGRADES - WASTEWATER	102102	SDWWTP FA MONITORING WELL REPLACEMENT	\$ 1,650,683.18
1007	TREATMENT PLANT SOUTH DISTRICT UPGRADES - WASTEWATER	102184	SDWWTP FOG RECOVERY STATION SDWWTP- POLYMER BUILDING AND MAIN SWITCH GEAR	\$ 63,310.96
1007	TREATMENT PLANT NORTH DISTRICT FORCEMAIN NETWORK	103050	BUILDING HVAC WASD SERVICE AREA WEST OF I-75 AND NORTH OF NW 170 ST.	\$ 58,420.91
1008	REHABILITATION AND UPGRADES	101768	(ADM AREA)	\$ 519,253.04
1008	NORTH DISTRICT FORCEMAIN NETWORK REHABILITATION AND UPGRADES	101924	INSTALLATION OF A REDUNDANT SEWER FM FROM WEST SIDE OF INTERCOASTAL WATERWAY AT NE 163 ST TO NDWWTP	\$ 52,749.04
1008	NORTH DISTRICT FORCEMAIN NETWORK REHABILITATION AND UPGRADES	101985	LEHMAN CAUSEWAY	\$ 1,467,829.82
1008	NORTH DISTRICT FORCEMAIN NETWORK REHABILITATION AND UPGRADES NORTH DISTRICT FORCEMAIN NETWORK	102072	NL-1A TO PHASE 1 & 2: 60" FM FROM BISCAYNE BLVD. TO N. MIAMI AVE. Phase 1 & 2 OJUS SANITARY SEWER WITHIN THE OJUS URBAN AREA DISTRICT	\$ 9,593,463.33
1008	REHABILITATION AND UPGRADES NORTH DISTRICT FORCEMAIN NETWORK	102245	(DIRECTOR) REPLACE 18" DIP FM FROM PS 499 NORTH ON ISLAND BLVD TO PS	\$ 1,454,971.26
1008	REHABILITATION AND UPGRADES NORTH DISTRICT FORCEMAIN NETWORK	103018	471	\$ 553,516.05
1008	REHABILITATION AND UPGRADES NORTH DISTRICT FORCEMAIN NETWORK	103032	AVENTURA TRANSMISSION MAIN FORCE MAIN REPLACEMENT FROM PS0491 TO MANHOLE ON 137	\$ 595,123.16
1008	REHABILITATION AND UPGRADES CENTRAL DISTRICT FORCEMAIN NETWORK	103036	AT COLLINS AVE.	\$ -
1009	REHABILITATION AND UPGRADES- INCLUDES CONNECT TO PROTECT	103035	CONNECT TO PROTECT - CONVERSION PROJECT 12,000 HOMES - PHASE 1	\$ 1,012,743.92
1010	SOUTH DISTRICT FORCEMAIN NETWORK REHABILITATION AND UPGRADES	102208	FORCEMAIN REHABILITATION AND REPLACEMENT PROGRAM (previously Rehab of 2.5mi of 54-in pipe 4.05 (2))	\$ -
1011	FLOW REDUCTION PROGRAM (FRP)	100050		\$ 1,075,829.43
1011	FLOW REDUCTION PROGRAM (FRP)	100890	REHABILITATION OF SEWER MAINS DUE TO I/I - CURED-IN-PLACE LINING REHABILITATION OF SEWER MAINS - Dig and Replace, (Previously	\$ 166,703.65
1011	FLOW REDUCTION PROGRAM (FRP) FLOW REDUCTION PROGRAM (FRP)	102800 103019	called Collection System I/I Repairs) REHABILITATION OF SEWER MAINS - DIg and Replace, (Previously called Collection System I/I Repairs)	\$ 841,388.44 \$ 589,141.14
1011	FLOW REDUCTION PROGRAM (FRP)	103019	REHABILITATION OF SEWER MAINS - Basin 1 - All Technologies	\$ 24,187.99
1011	FLOW REDUCTION PROGRAM (FRP)	103028	REHABILITATION OF SEWER MAINS - Basin 2 - All Technologies	\$ 54,589.59
1013	WASTEWATER FACILITIES MAINTENACE, UPGRADES AND STORM/CONNECTIVITY IMPROVEMENTS	101461	WASTEWATER- STORM SHELTER AND PRIMARY CONTROL CENER	\$ 11,375.52
1013	WASTEWATER FACILITIES MAINTENACE, UPGRADES AND STORM/CONNECTIVITY IMPROVEMENTS	103005	SOUTH MIAMI HEIGHTS TRAILER INSTALLATION AND SITE DEVELOPMENT	\$ 149,307.97
1018	PEAK FLOW MANAGEMENT FACILITIES	101774	FORCE MAIN IN DORAL 36-INCH DIAMETER SANITARY SEWER FM IN 107 AVE FROM NW 7 St. TO NW 25 STREET	\$ 202,691.67
1019 1019	SANITARY SEWER SYSTEM EXTENSION SANITARY SEWER SYSTEM EXTENSION	100877 101733	SANITARY SEWER SYSTEM EXTENSION SANITARY SEWER SYSTEM EXTENSION FOR JPA''S	\$ 1,114,725.23 \$ 43,401.72

WASD Project #	OMB Project Name	WASD Subproject #	WASD Subproject Name		Total Semi Annual .0/2022 to 03/2023
1021	PUMP STATION GENERATORS AND	103021	HARDENING OF 10 PUMP STATIONS (PS		0.004.44
	MISCELLANEOUS UPGRADES WASTEWATER SYSTEM MAINTENANCE AND		54,112,300,311,348,536,683,1043,1044, 1310) (FEMA)	\$	9,884.14
1024	UPGRADES	100622	WASTEWATER SYSTEM UPGRADES	\$	11,392,606.40
1025	LIFT STATION UPGRADES AND STRUCTURAL	100623			
	MAINTENANCE IMPROVEMENTS		LIFT STATION STRUCTURAL MAINTENANCE & UPGRADES	\$	2,823,967.40
1027	WASTEWATER EQUIPMENT AND VEHICLES	100625	MISCELLANEOUS TOOLS AND EQUIPMENT	\$	126.30
1027	WASTEWATER EQUIPMENT AND VEHICLES	101729	VEHICLES/TRANSPORTATION EQUIPMENT	\$	2,976,768.48
1027	WASTEWATER EQUIPMENT AND VEHICLES WASTEWATER TREATMENT PLANTS	101730 100627	HEAVY CONSTRUCTION EQUIPMENT	\$	1,817,433.03
1029	REPLACEMENT AND RENOVATION WASTEWATER TREATMENT PLANTS	101732	WASTEWATER TREATMENT PLANTS REHABILITATION	\$	9,968,835.90
1040	REPLACEMENT AND RENOVATION OCEAN OUTFALL LEGISLATION PROGRAM	101867	SECURITY PROJECTS CT-2A-1 - HLD Facilities (WIFIA 4)	\$	509,082.11
1040	OCEAN OUTFALL LEGISLATION PROGRAM	102006	NT-2C - NDWWTP - HLD Facilities (WIFIA 4)	\$	462,141.47 1,295,770.05
1040	OCEAN OUTFALL LEGISLATION PROGRAM	102007	NE-2 - NDWWTP - Municipal Injection Wells (WIFIA 1)	\$	12,167,223.34
1040	OCEAN OUTFALL LEGISLATION PROGRAM	102007	NE-1 - NDWWTP - Municipal Injection Well PS (WIFIA 4)	\$	663,743.39
1040	OCEAN OUTFALL LEGISLATION PROGRAM	102009	CE-1 - CDWWTP - Municipal Injection Well PS (WIFIA 4)	\$	832,769.84
1040	OCEAN OUTFALL LEGISLATION PROGRAM	102010	CE-2 - CDWWTP - Municipal Injection Wells (WIFIA 1)	\$	7,302,825.06
1040		102090			
1040	OCEAN OUTFALL LEGISLATION PROGRAM	102080	NT-3 - NDWWTP - EDB # 2 (Electrical Bldg. for HLD)(WIFIA 2)	\$	389,543.74
1040	OCEAN OUTFALL LEGISLATION PROGRAM	102096	CDWWTP PUMP STATION FOR CENTRATE WELL (CE-3)	\$	222,491.18
1040		102138	OWNERS REPRESENTATIVE SERVICES FOR OOL PROGRAM AND		
	OCEAN OUTFALL LEGISLATION PROGRAM		WASTEWATER SYSTEM	\$	(3,969,386.70)
1040	OCEAN OUTFALL LEGISLATION PROGRAM	102222	CT-3C-A - CDWWTP - EDB #2 (HLD)(WIFIA 2)	\$	1,224,089.32
1040	OCEAN OUTFALL LEGISLATION PROGRAM	103006	CDWWTP - Preliminary Site Preparation (CT-2B)	\$	18,038.57
1040	OCEAN CHITEALL LEGISLATION DROCDANA	103007	CT 2D CDMMATD 02 Tasia and Casandam Classificat (MISIA A)	۸.	54 247 40
1040	OCEAN OUTFALL LEGISLATION PROGRAM	102014	CT-3B - CDWWTP - O2 Train and Secondary Clarifiers (WIFIA 4)	\$	51,247.48
1040	OCEAN OUTFALL LEGISLATION PROGRAM	103014	NT-2B- NDWWTP - Site Prep & Stormwater (WIFIA 4)	>	176,562.16
1041	GENERAL OBLIGATION BOND (GOB)	103037	WASTEWATER INFRASTRUCTURE REPLACEMENT UPGRADE - GOB	\$	
	CONSENT DECREE: WASTEWATER TREATMENT		WASTEWATER IN RASTROCTORE REFEACEMENT OF GRADE - GOD	Ų	-
1044	PLANTS PROJECTS	102501	SDWWTP - Oxygen Production	\$	1,649,760.51
	CONSENT DECREE: WASTEWATER TREATMENT		on the configuration of the co	Υ	1,043,700.31
1044	PLANTS PROJECTS	102503	SDWWTP - Chlorine Building	\$	144,328.24
1044	CONSENT DECREE: WASTEWATER TREATMENT	102504			·
1044	PLANTS PROJECTS	102504	SDWWTP - Effluent Pump Station	\$	819,125.52
1044	CONSENT DECREE: WASTEWATER TREATMENT	102506			
1011	PLANTS PROJECTS	102300	SDWWTP - Digesters and Control Buildings	\$	1,476,135.17
1044	CONSENT DECREE: WASTEWATER TREATMENT	102507			
	PLANTS PROJECTS		SDWWTP - Dewatering Facility	\$	12,501,523.97
1044	CONSENT DECREE: WASTEWATER TREATMENT	102509	CDMMATD Odor Control		4 004 000 07
	PLANTS PROJECTS CONSENT DECREE WASTEWATER TREATMENT		SDWWTP - Odor Control	\$	1,894,860.97
1044	CONSENT DECREE: WASTEWATER TREATMENT PLANTS PROJECTS	102510	SDWWTP - General Electrical	\$	1,674,147.13
	CONSENT DECREE: WASTEWATER TREATMENT		3DWWTF - General Electrical	Ş	1,074,147.13
1044	PLANTS PROJECTS	102600	CDWWTP - Electrical Improvements	\$	304,415.09
	CONSENT DECREE: WASTEWATER TREATMENT			т .	20.1,120.00
1044	PLANTS PROJECTS	102602	CDWWTP - Headworks Plant 1	\$	38,849.37
1044	CONSENT DECREE: WASTEWATER TREATMENT	102603			
1044	PLANTS PROJECTS	102003	CDWWTP - Headworks Plant 2	\$	2,681.95
1044	CONSENT DECREE: WASTEWATER TREATMENT	102606			
	PLANTS PROJECTS	102000	CDWWTP - Secondary Clarifiers Plant 1	\$	2,880.37
1044	CONSENT DECREE: WASTEWATER TREATMENT	102607			
	PLANTS PROJECTS		CDWWTP - Secondary Clarifiers Plant 2	\$	919,058.26
1044	CONSENT DECREE: WASTEWATER TREATMENT	102608	CDW/WTD DC Rump Stations Plant 1	\$	E4E 72
	PLANTS PROJECTS CONSENT DECREE: WASTEWATER TREATMENT		CDWWTP - RS Pump Stations Plant 1	Ş	545.73
1044	PLANTS PROJECTS	102609	CDWWTP - RS Pump Stations Plant 2	\$	1,278,218.44
	CONSENT DECREE: WASTEWATER TREATMENT		CDWWII NOT ump stations riunt 2	Y	1,270,210.44
1044	PLANTS PROJECTS	102610	CDWWTP - Effluent Pump Station	\$	116,096.99
45.0	CONSENT DECREE: WASTEWATER TREATMENT	4.000		-	
1044	PLANTS PROJECTS	102614	CDWWTP - Digesters Plant 2	\$	(91,633.13)
1044	CONSENT DECREE: WASTEWATER TREATMENT	102615			
1044	PLANTS PROJECTS	102615	CDWWTP - Dewatering Building	\$	16,011,048.44
1044	CONSENT DECREE: WASTEWATER TREATMENT	102616			
1077	PLANTS PROJECTS	102010	CDWWTP - Chlorination Facilities	\$	697.47

WASD Project #	OMB Project Name	WASD Subproject #	WASD Subproject Name		Total Semi Annual 0/2022 to 03/2023
1044	CONSENT DECREE: WASTEWATER TREATMENT PLANTS PROJECTS	102618	CDWWTP - Co-Gen Facility	\$	934,010.19
1044	CONSENT DECREE: WASTEWATER TREATMENT PLANTS PROJECTS	102620	CDWWTP - Pump Station 1	\$	27,694.31
1044	CONSENT DECREE: WASTEWATER TREATMENT PLANTS PROJECTS	102621	CDWWTP - Pump Station 2	\$	124,083.82
1044	CONSENT DECREE: WASTEWATER TREATMENT PLANTS PROJECTS	102624	CDWWTP -Ventilation Improvements	\$	388.42
1044	CONSENT DECREE: WASTEWATER TREATMENT PLANTS PROJECTS	102625	CDWWTP - REHABILITATION OF WALKWAYS AND STAIRWAYS	\$	47,065.39
1044	CONSENT DECREE: WASTEWATER TREATMENT PLANTS PROJECTS	102626	CDWWTP - Oxygen Production	\$	439,255.41
1044	CONSENT DECREE: WASTEWATER TREATMENT PLANTS PROJECTS	102628	CONSENT DECREE PROGRAM MANAGEMENT & CONSTRUCTION MANAGEMENT	\$	(11,884,601.95)
1044	CONSENT DECREE: WASTEWATER TREATMENT PLANTS PROJECTS	102700	NDWWTP - Headworks and Sludge Degritting Transfer	\$	17,112.27
1044	CONSENT DECREE: WASTEWATER TREATMENT PLANTS PROJECTS	102701	NDWWTP - Primary Clarifiers and Odor Control	\$	3,507,549.56
1044	CONSENT DECREE: WASTEWATER TREATMENT PLANTS PROJECTS	102703	NDWWTP - Oxygen Production	\$	120,992.14
1044	CONSENT DECREE: WASTEWATER TREATMENT PLANTS PROJECTS	102704	NDWWTP - Secondary Clarifiers	\$	2,540,372.18
1044	CONSENT DECREE: WASTEWATER TREATMENT PLANTS PROJECTS	102705	NDWWTP - Disinfection	\$	266,982.62
1045	CONSENT DECREE: WASTEWATER COLLECTION	102808	NOWWIT - DISHIFECTION	٠,	200,362.02
1045	AND TRANSMISSION LINES PROJECTS	102008	Replace Approximately 25 miles of AC force mains	\$	1,993.68
1045	CONSENT DECREE: WASTEWATER COLLECTION AND TRANSMISSION LINES PROJECTS	102809	Opa-Locka Airport 48" PCCP force main replacement	\$	9,290.12
1046	CONSENT DECREE: SEWER PUMP STATION PROJECTS	102902		\$	·
1046	CONSENT DECREE: SEWER PUMP STATION PROJECTS	102903	Upgrade of PS#0692 Replacement of Switchgear PS#0414	\$	308,383.41
1046	CONSENT DECREE: SEWER PUMP STATION PROJECTS	102908	Replacement of Plumbing and Electrical Equipment at PS#0301	\$	85,948.69 304,837.19
1046	CONSENT DECREE: SEWER PUMP STATION PROJECTS	102911		\$	5,243.35
1046	CONSENT DECREE: SEWER PUMP STATION PROJECTS	102916	Replacement of Switchgear at PS#0187 Upgrade of PS #0037, 0351, 0370, 0403	\$	9,780.72
1047	WASTEWATER COMMERCIAL CORRIDORS ECONOMIC DEVELOPMENT (CONNECT 2 PROTECT PROGRAM)	103000	WASTEWATER COMMERCIAL CORRIDORS ECONOMIC DEVELOPMENT - GRAVITY AND FORCE MAINS	\$	5,381,321.05
1047	WASTEWATER COMMERCIAL CORRIDORS ECONOMIC DEVELOPMENT (CONNECT 2 PROTECT PROGRAM)	103001	WASTEWATER COMMERCIAL CORRIDORS ECONOMIC DEVELOPMENT - PUMP STATIONS	\$	165,347.02
1048	SOUTH DISTRICT EXPANSION WASTEWATER TREATMENT PLANT CAPACITY	102055	ST-1B - SDWWTP - Step Feed & Oxygenation Train Rehab(WIFIA 3)	\$	18,478,409.20
1048	SOUTH DISTRICT EXPANSION WASTEWATER TREATMENT PLANT CAPACITY	102056	ST-2A SDWWTP - Headworks and Oxygenation Train(WIFIA 3)	\$	26,459,480.62
1048	SOUTH DISTRICT EXPANSION WASTEWATER TREATMENT PLANT CAPACITY	102150	SE-2 - SDWWTP - Municipal Injection Wells (WIFIA 1)	\$	40,969.11
1048	SOUTH DISTRICT EXPANSION WASTEWATER TREATMENT PLANT CAPACITY	103009	SDWWTP - Chlorine Contact & Wells PS (ST-2C)(WIFIA 3)	\$	2,931,052.08
1048	SOUTH DISTRICT EXPANSION WASTEWATER TREATMENT PLANT CAPACITY	103010	SDWWTP - Clarifiers and HLD (ST-2B)(WIFIA 3)	\$	14,553,497.07
1048	SOUTH DISTRICT EXPANSION WASTEWATER TREATMENT PLANT CAPACITY	103011	SDWWTP - Electrical Building (ST-2D-A)(WIFIA 2)	\$	9,536,954.36
1048	SOUTH DISTRICT EXPANSION WASTEWATER TREATMENT PLANT CAPACITY	103015	ST- 2E - SDWWTP - RAS Piping(WIFIA 3)	\$	225,413.46

WASD Project #	OMB Project Name	WASD Subproject #	WASD Subproject Name	otal Semi Annual 2022 to 03/2023
1048	SOUTH DISTRICT EXPANSION WASTEWATER TREATMENT PLANT CAPACITY	103041	ST-2D-B - SDWWTP - Substations 5/6 & 15/16 (WIFIA 2)	\$ 7,200,956.50
1048	SOUTH DISTRICT EXPANSION WASTEWATER TREATMENT PLANT CAPACITY	103042	CE-5 Additional Municipal Injection Wells (WIFIA 3)	\$ 2,523,771.63
1049	PUMP STATION REHABILITATION AND RESILIENCE PROGRAM (PSRRP)	101454	PUMP STATION IMPROVEMENT PROGRAM	\$ 2,525,197.79
1049	PUMP STATION REHABILITATION AND RESILIENCE PROGRAM (PSRRP)	101837	REPLACEMENT OF MOTOR CONTROL CENTERS AND SWITCHGEAR AT REGIONAL PUMP STATIONS	\$ 17,807.04
1049	PUMP STATION REHABILITATION AND RESILIENCE PROGRAM (PSRRP)	101934	REPLACEMENT OF VARIABLE REQUENCY DRIVES (VFD)	\$ 9,642.32
1049	PUMP STATION REHABILITATION AND RESILIENCE PROGRAM (PSRRP)	102045	P.S. 2 BASIN UPGRADE - PHASE 1 LOCAL	\$ 9,452.44
1049	PUMP STATION REHABILITATION AND RESILIENCE PROGRAM (PSRRP)	102126	RELOCATION OF 20 PUMP STATIONS	\$ 124,118.01
1049	PUMP STATION REHABILITATION AND RESILIENCE PROGRAM (PSRRP)	102160	CONVERSION OF CAN PUMP STATIONS TO SUBMERSIBLE	\$ 320,010.13
1049	PUMP STATION REHABILITATION AND RESILIENCE PROGRAM (PSRRP)	102163	PS NO. 0559 - REPLACEMENT OF MECH & ELECTRICAL EQUIPMENT	\$ -
1049	PUMP STATION REHABILITATION AND RESILIENCE PROGRAM (PSRRP)	102192	OUT OF COMPLIANCE PUMP STATIONS	\$ 1,838,146.86
1049	PUMP STATION REHABILITATION AND RESILIENCE PROGRAM (PSRRP)	102201	PS#0300 - REPLACEMENT OF MECHANICAL & ELECTRICAL EQUIPMENT	\$ 40,402.40
1049	PUMP STATION REHABILITATION AND RESILIENCE PROGRAM (PSRRP)	102202	PS# 425 FEMA - REPLACEMENT OF ELECTRICAL AND MECHANICAL EQUIPMENT (previously for PS# 306)	\$ 130,531.06
1049	PUMP STATION REHABILITATION AND RESILIENCE PROGRAM (PSRRP)	103022	Pump Station Upgrades due to Aging Infrastructure	\$ 272,901.67
				\$ 201,418,570.37

Appendix D Supplemental Environmental Project: Connection Database

Folio	Address	Owner	Folio Number	Property Type	ACCOUNT IN CC&B	TYPE OF ACCT	NORC Letter Sent	NORC No.	Connection deadline	s Connected	Violation Number & Type	Certified Receipt Confirmation	C. Date of Delivery	RER Received C Returned	Notes
FOLIO 74	2717 NW 34 ST MIAMI FL 331 42	SITE INVEST LLC	3031270010860	INDUSTRIAL	VES	WAREHOUSE	YES	5119	7/29/2019	P2020032908 – final 6/3/20)	Violation Humber & Type	Number (USPS)	c. Date of Delivery	Card	Hotes
PHASE 1	3255 NW 38 ST MIAMI FL 33142	DANDY SAND INVESTMENTS LLC	3031210140580	INDUSTRIAL	NO.	N/A	YES	5601	7/29/2019	C2019113753 - P2019069995					
FINALI	3233 NW 36 31 WHAWH FE 33142	DAND I SAND INVESTIGENTS LEC	3031210140380	INDUSTRIAL	NO	N/A	11.5	3001		C2013113733 - F2013003333					
PHASE 1	3298 NW 38 ST MIAMI FL 33142	3 CS DEVELOPMENT GROUP LLC	3031210140430	INDUSTRIAL	NO	N/A	YES	5602		N/A Total demo C2019101607 - P2020014854	#F2008108198 & #F2018004650				9020 FAILURE TO OBTAIN 40 YR. BUILDING RE- CERTIFICATION: SEC. 8-11 (f) CODE OF MIAMI-DADE COUNTY AND THE FLORIDA BUILDING CODE 9007 THE ELECTRICAL OR MECHANICAL INSTALLATIONS OR SYSTEMS CREATE A HAZARDOUS CONDITION: SEC. 8 5 (b)(2)(v) CODE OF MIAMI-DADE COUNTY AND THE FLORIDA BUILDING CODE
PHASE 1	3251 NW 38 ST MIAMI FL 33142	FELIX SERVELLO	3031210140570	INDUSTRIAL	YES / 6039923200	WAREHOUSE	YES	5603		2018-ALL-1205 / NOSA sent 7.18.18					
PHASE 1	3200 NW 38 ST MIAMI FL 33142	ROGELIO E MULLER	3031210140530	INDUSTRIAL	YES / 2565226322	OFFICE & WAREHOUSE	YES	5604		2018-ALL-1210 / NOSA sent 7.18.18					
PHASE 1	3800 NW 38 ST MIAMI FL 33142	FRANK DE LA OLIVA	3031210140540	INDUSTRIAL	YES / 3165526200	WAREHOUSE	YES	5605		C2019192870 - P2019076186					
PHASE 1	3241 NW 38 ST MIAMI FL 33142	SCANDINAVIAN DEVELOPMENT LLC	3031210140460	INDUSTRIAL	NO	N/A	YES	5606		C2019045141 - P2019026728					
FOLIO 6	3800 NW 35 AVE MIAMI FL 33412	ELEVATOR CONSTRUCTIONS LOCAL 71 HOLDING CO INC	3031210001251	INDUSTRIAL	YES	WAREHOUSE	YES	5872	3/8/2019	C2020013993 - P2020048565		7017 2400 0000 7831 3926	No Date of Signature	3/22/2019	
FOLIO 41	3175 NW 37 ST MIAMI FL 331 42	AUTOMOTIVE PROPERTIES WEST LLC C/O TRACY SEIDLE	3031210030070	INDUSTRIAL	YES	VEHICLE DEALER	YES	5873	3/8/2020	C2019196856 - P2020001215		7017 2400 0000 7831 3919	3/22/2019	4/9/2019	
FOLIO 3	3705 NW 35TH AVE MIAMI FL 33412	AV 3705 LLC	3031210360550	INDUSTRIAL	YES	STORE	YES	5875	6/6/2019		F2017003536 (Unsafe Structure)	7017 2400 0000 7831 3933	No Date of Signature	3/22/2019	Property was sold and NORC was resent to the current property owner (AV 3705 LLC. Attn: Alba Rodriguez. 9 Palmetto Drive Miami Springs, FL 33166) NORC Sent on 11/13/19 9020 FAILURE TO OBTAIN 40 YR. BUILDING RECERTIFICATION: SEC. 8-11 (f) CODE OF MIAMI-DADE COUNTY AND THE FLORIDA BUILDING CODE
FOLIO 9	3455 NW 37 ST MIAMI FL 33412	HEMBLY O EULER	3031210360551	INDUSTRIAL	YES	VEHICLE REPAIR	YES	5876		C2019188710 - P2019063213		7017 2400 0000 7831 3940	4/1/2019	4/4/2019	
FOLIO 11	3375 NW 37 ST MIAMI FL 33412	FELIPE VISSER JTRS WILLIAN LLOYD JTR	3031210360570	INDUSTRIAL	YES	FACTORY	YES	5877		C2019209631 - P2019078753		7017 2400 0000 7831 3957	Unknown	4/4/2019	
FOLIO 8 FOLIO 20	3370 NW 37 ST MIAMI FL 33412 3300 NW 37 ST MIAMI FL 33412	ART BY GOD INC ART BY GOD INC	3031210360680 3031210360620	INDUSTRIAL INDUSTRIAL	YES YES	WAREHOUSE WAREHOUSE	YES	5878 5879		C2019086261 - P2019032110		7017 2400 0000 7831 3964	3/20/2019	4/4/2019	
										N/A, bldg. demolished, permit			., .,		
FOLIO 2	3691 NW 35TH AVE MIAMI FL 33412	PELMENI LLC	3031210360690	INDUSTRIAL	YES	APTS	YES	5880		#P2019032875					
FOLIO 55	4001 NW 32 AVE MIAMI FL 33412	BOB W YOUNG & W CAROL	3031210430050	INDUSTRIAL	YES	WAREHOUSE	YES	5881			#G20170183167				9006 THERE IS AN UNUSUAL SAGGING OR LEANING OUT OF PLUMB OF THE STRUCTURE OR ANY PARTS OF THE STRUCTURE OR ANY PARTS OF THE STRUCTURE AND SUCH EFFECT IS CAUSED BY DETERIORATION OR OVER-STRESSING: SEC. 8-5 (b)(2)(iv CODE OF MIAMI-DADE COUNTY AND THE FLORIDA BUILDING CODE
FOLIO 46	3801 NW 32 AVE MIAMI FL 33412	RICARDO M VISBAL & MARIA ALFONSO	3031210030030	COMMERCIAL	YES	VEHICULE REPAIR	YES	5882	7/24/2019	C2019160563 - P2019061872		7017 2400 0000 7831 8327	5/2/2019	5/7/2019	
FOLIO 44 FOLIO 43	3190 NW 38 ST MIAMI FL 33412 3701 NW 32 AVE MIAMI FL 33412	RICARDO R ORGAZ & W JANET 3701 NW 32ND AVE LLC	3031210030060 3031210030061	COMMERCIAL COMMERCIAL	YES YES	WAREHOUSE WAREHOUSE	YES YES	5883 5884	3/21/2020	C2019209260 - P2019081259 C2019183844 - P2019066614		7017 2400 0000 7831 3995 7017 2400 0000 7831 4008	4/1/2019 Unknown	4/4/2019 4/4/2019	
FOLIO 84	3275 NW 36TH ST MIAMI FL 33142	BP 36TH STREET PROPERTY INC	3031210140210	INDUSTRIAL	NO	WALLIOUSE	YES	5885	3/21/2020	C2022062801 - Permit 2022032036 (plans for Demo)	F2015000542 (Unsafe Structure)	7017 2400 0000 7831 4015	No Date of Signature	4/4/2019	9010 WORK DONE WITHOUT PERMIT OR WITH EXPIRED PERMIT: SEC. 8-5 (a)(3) AND 8-5 (b)(3)(i) CODE OF MIAMI-DADE COUNTY AND THE FLORIDA BUILDING CODE 9020 FAILURE TO OBTAIN 40 YR. BUILDING RE-CERTIFICATION: SEC. 8-11 (f) CODE OF MIAMI-DADE COUNTY AND THE FLORIDA BUILDING CODE 9015 DANGEROUS TO HUMAN LIFE AND WELFARE: SEC. 8-5 (a)(2) CODE OF MIAMI-DADE COUNTY AND THE FLORIDA BUILDING CODE
FOLIO 34	3200 NW 37 ST MIAMI FL 33412	O REILLY AUTOMOTIVE STORES INC	3031210140290	INDUSTRIAL	YES	WAREHOUSE	YES	5886	3/21/2020	C2019151023 – P2019033962	F2018004644 (Unsafe Structures)	7017 2400 0000 7831 4022	No Date of Signature	4/4/2019	9020 FAILURE TO OBTAIN 40 YR. BUILDING RE- CERTIFICATION: SEC. 8-11 (f) CODE OF MIAMI-DADE COUNTY AND THE FLORIDA BUILDING CODE 9007 THE ELECTRICAL OR MECHANICAL INSTALLATIONS OR SYSTEMS CREATE A HAZARDOUS CONDITION: SEC. 8 5 (b)(2)(v) CODE OF MIAMI-DADE COUNTY AND THE FLORIDA BUILDING CODE 9010 WORK DONE WITHOUT PERMIT OR WITH EXPIRED PERMIT: SEC. 8-5 (a)(3) AND 8-5 (b)(3)(i) CODE OF MIAMI-DADE COUNTY AND THE FLORIDA BUILDING CODE
FOLIO 47	3211 NW 37 ST MIAMI FL 33412	NIBERTO L MORENO TRS NIBERTO MORENO TRUST	3031210140330	INDUSTRIAL	YES	STORE	YES	5887	3/21/2020	C2019209278 - P2019081284		7017 2400 0000 7831 4039	3/27/2019	4/4/2019	
FOLIO 47 FOLIO 45	3235 NW 37 ST MIAMI FL 33412	ROJASFANK CORPORATION	3031210140350	INDUSTRIAL	YES	WAREHOUSE	YES	5888	3/21/2020	C2013203270 = F2013001204		7017 2400 0000 7651 4059	3/21/2013	4/4/2019	
FOLIO 35	3245 NW 37 ST MIAMI FL 33412	MONSTER VENTURES LLC	3031210140360	INDUSTRIAL	YES	WAREHOUSE	YES	5889	3/21/2020	Enforcement (ENF) - Connected, C2021147262 P2021074465		7017 2400 0000 7831 4053	4/1/2019	4/4/2019	
					YES		YES	5890	3/21/2020	ENF - Connected, C2021147276		7017 2400 0000 7831 4060	3/27/2019	4/9/2019	

Folio	Address	Owner	Folio Number	Property Type	ACCOUNT IN CC&B	TYPE OF ACCT	NORC Letter Sent	NORC No.	Connection deadlines	Connected	Violation Number & Type	Certified Receipt Confirmation Number (USPS)	C. Date of Delivery	RER Received C Returned	Notes
FOLIO 23	3820 NW 32 AVE MIAMI FL 33412	LR & EALLC	3031210140620	INDUSTRIAL	YES	VEHICLE PAINT	YES	5891	7/8/2019	ENF / C2022169952: Connected	Permit 2022055697	7017 2400 0000 7831 8129	4/17/2019	5/1/2019	
FOLIO 24	3816 NW 32 AVE MIAMI FL 33412	ELLEND AND EDDY INVEST CORP.	3031210140630	INDUSTRIAL	YES	WAREHOUSE	YES	5892	4/11/2020	Expired Process (C2020082064) - No Permit issued		7017 2400 0000 7831 8136	4/17/2019	5/1/2019	
FOLIO 29	3812 NW 32 AVE MIAMI FL 33412	MICHAEL C GARDNER	3031210140640	INDUSTRIAL	YES	WAREHOUSE	YES	5893	4/11/2020	C2020102449 P2020055310: Connected		7017 2400 0000 7831 8143	No Date of Signature	4/23/2019	
FOLIO 30	3808 NW 32 AVE MIAMI FL 33412	3808 PROP LLC	3031210140650	INDUSTRIAL	NO		YES	5894	4/11/2020	ENF / C021077726	#20200201375	7017 2400 0000 7831 8150	4/17/2019	4/23/2019	105.1 VIOLATIONS(S): Installation of plumbing pump system connected to well, mechanical duct work, and electrical circuit for well pump inside warehouse area and Electrical Service.
FOLIO 39	3900 NW 32 AVE MIAMI FL 33412	FIORELLA PERFUMES CORP	3031210140680	INDUSTRIAL	NO		YES	5895	4/11/2020	ENF	F2011111458 (Unsafe Structure)				9010 WORK DONE WITHOUT PERMIT OR WITH EXPIRED PERMIT: SEC. 8-5 (a)(3) AND 8-5 (b)(3)(i) CODE OF MIAMI-DADE COUNTY AND THE FLORIDA BUILDING CODE 40 year Certificated issues 12/30/19
FOLIO 38	3904 NW 32 AVE MIAMI FL 33412	SAMUEL T VIVANO 111 SARA V ROLLEY	3031210140690	INDUSTRIAL	NO		YES	5896	7/24/2019	ENF - Connected, C2021167248 P2021079072		7017 2400 0000 7831 8341	5/6/2019	5/14/2019	
FOLIO 32	3908 NW 32 AVE MIAMI FL 33412	SAMUEL T VIVIANO III SARA V ROLLEY	3031210140700	INDUSTRIAL	NO		YES	5897	4/17/2020	ENF - Connected, C2021171725 P2022004458	#20200201298 & #20200201299	7017 2400 0000 7831 8174	4/25/2019	5/6/2019	Missing ground electrode at electric service. SEVERAL UNFIRED PRESSURE VESSELS (AIR COMPRESSORS) INSTALLED IN WAREHOUSES WITHOUT THE REQUIRED PERMITS
FOLIO 31	3914 NW 32 AVE MIAMI FL 33412	SEDINA 3914 LLC	3031210140710	INDUSTRIAL	YES	WAREHOUSE	YES	5898	4/25/2020	ENF - C2019231320 in process		7017 2400 0000 7831 8334	No Date of Signature	5/6/2019	
FOLIO 26	3916 NW 32 AVE MIAMI FL 33412	MIAMI DADE EXPRESSWAY	3031210140720	INDUSTRIAL	YES	WAREHOUSE	YES	5899	4/17/2020	ENF	F2007107549 (Unsafe Structure)	7017 2400 0000 7831 8181	4/22/2019	5/1/2019	9004 DETERIORATED STRUCTURE OR STRUCTURAL PARTS: SEC. 8-5 (b)(2)(ii) CODE OF MIAMI-DADE COUNTY AND THE FLORIDA BUILDING CODE 9007 THE ELECTRICAL OR MECHANICAL INSTALLATIONS OR SYSTEMS CREATE A HAZARDOUS CONDITION: SEC. 8-5 (b)(2)(v) CODE OF MIAMI-DADE COUNTY AND THE FLORIDA BUILDING CODE 9020 FAILURE TO OBTAIN 40 YR. BUILDING RECERTIFICATION: SEC. 8-12 (f) CODE OF MIAMI-DADE COUNTY AND THE FLORIDA BUILDING RECERTIFICATION: SEC. 8-12 (f) CODE OF MIAMI-DADE COUNTY AND THE FLORIDA BUILDING CODE
FOLIO 25	3920 NW 32 AVE MIAMI FL 33412	MIAMI DADE EXPRESSWAY AUTHORITY	3031210140730	INDUSTRIAL	YES	WAREHOUSE	YES	5900	4/17/2020	ENF	F2007107069 (Unsafe Structure)	7017 2400 0000 7831 8198	4/22/2019	5/1/2019	9020 FAILURE TO OBTAIN 40 YR. BUILDING RE- CERTIFICATION: SEC. 8-11 (f) CODE OF MIAMI-DADE COUNTY AND THE FLORIDA BUILDING CODE Last activity 5/27/2010:NCL AND VACATE LETTER NOT MAILED, CASE UNDER ADMNISTRATIVE REVIEW BY M.LEE.
FOLIO 7	3805 NW 35 AVE MIAMI FL 33412	ELEVATOR CONSTRUCTIONS LOCAL 71 HOLDING CO INC	3031210360370	INDUSTRIAL	YES	WAREHOUSE	YES	5901	4/17/2020	C2021050376- P2021052880		7017 2400 0000 7831 8204	4/23/2019	5/1/2019	
		JOSE LAZARO RODRIGUEZ JNR REVOCABLE LIVING TRUST NIRZA RODRIGUEZ TR		INDUSTRIAL	YES	WAREHOUSE	YES	5902	4/17/2020	C2019168094 – P2020003915 ENF - Connected, C2021111076		7017 2400 0000 7831 8211	4/29/2019	5/6/2019	
FOLIO 16	3354 NW 38 ST MIAMI FL 33412	JACS 38 LLC	3031210360500	INDUSTRIAL	NO		YES	5903	4/17/2020	P2022005523		7017 2400 0000 7831 8288	4/22/2019	5/1/2019	
FOLIO 12	3360 NW 38 ST MIAMI FL 33412	JACS 38 LLC	3031210360510	INDUSTRIAL	NO		YES	5904	4/17/2020	ENF - Connected, C2021111250 P2022001264		7017 2400 0000 7831 8235	4/22/2019	5/1/2019	
FOLIO 5	3430 NW 38 ST MIAMI FL 33412	JACS 38 LLC	3031210360530	INDUSTRIAL	YES	WAREHOUSE	YES	5905	4/17/2020	ENF - Connected, C2021111252 P2021064655		7017 2400 0000 7831 8242	4/22/2019	5/1/2019	
FOLIO 48	3825 NW 32 AVE MIAMI FL 33412	COHEN AIRPORT WAREHOUSES LLC	3031210430042	INDUSTRIAL	NO		YES	5906	4/25/2020	ENF	199952903 (Work w/o permit or failure to maintain)	7017 2400 0000 7831 8358	5/1/2019	5/6/2019	12/22/17/ - TICKET 729181 WAS PAID ON 9/7/2000, NO PERMITS OBTAINED TO DATE TO CORRECT VIOLATIONS. CASE IS IN LIEN DEPARTMENT.
	3145 NW 38 ST MIAMI FL 33412	MARVIN BOCHNER INC		INDUSTRIAL	YES	WAREHOUSE	YES	5909	4/18/2020	P2020018841 – final 1/6/20 ENF - Connected, C2022053027					
FOLIO 79	3400 NW 27 AVE MIAMI FL 33142	CAMILO GOMZE DANIEL JARAMILLO GALLO	3031270010640	COMMERCIAL	YES	STORE	YES	5910	4/18/2020	P2022031920					
	2787 NW 34 ST MIAMI FL 33412	LEONARDO GARCIA & SEVERINO D GARCIA	3031270010820	INDUSTRIAL	NO	NO	YES	5911		ENF - C2021041774 P2021037138 PEND		7017 2400 0000 7831 8273 7017 2400 0000 7831 8280	4/29/2019	5/6/2019	
FOLIO 82 FOLIO 83	2747 NW 34 ST MIAMI FL 331 42 2727 NW 34 ST MIAMI FL 331 42	LEONARDO GARCIA & W ELIZABETH FLAMES ENTERPRISE INC	3031270010840 3031270010850	INDUSTRIAL	YES	WAREHOUSE VEHICLE REPAIR	YES	5912 5913	4/18/2020 4/18/2020	ENF C2021030165-		7017 2400 0000 7831 8280 7017 2400 0000 7831 8297	4/29/2019 No Signature	5/6/2019 5/7/2019	
	3455 NW 30 AVE MIAMI FL 33412	2900 NW THIRTY SIXTH STREET LLC	3031280000021	INDUSTRIAL	YES	VEHICLE REPAIR	YES	5914	4/18/2020	P2021034518 Connected - C2019183840 P2019074665		7017 2400 0000 7831 8303	No Date of Signature	5/7/2019	
FOLIO 78	2901 NW 34 ST MIAMI FL 331 42	TUCCILLC	3031280000031	INDUSTRIAL	YES	WAREHOUSE	YES	5915	4/18/2019	Connected - C2019199329 P2019074444		7017 2400 0000 7831 8310	4/29/2019	5/7/2019	
	3090 NW 33 ST MIAMI FL 331 43 3050 NW 33 ST MIAMI FL 33412	RICARDO PEREZ LUISA SUMMERS	3031280111670 3031280111642	RESIDENTIAL RESIDENTIAL	YES YES	DUPLEX BOTH RESIDENCE	YES YES	5916 5917		ENF ENF					
	3230 NW 30 AVE MIAMI FL 33412	AIXA SHAMAILEH	3031280111642	RESIDENTIAL	YES	RESIDENCE	YES	5918	5/30/2020	Connected under permit: 2022033471		7017 2400 0000 7831 8419	No Date of Signature	6/20/2019	
FOLIO 63	3068 NW 33 ST MIAMI FL 33412	MARIA E GIL & OGILMA GIL	3031280111651	RESIDENTIAL	YES	RESIDENCE	YES	5919	5/30/2020	Connected under permit: C2022081815		7017 2400 0000 7831 8426	No Date of Signature	6/20/2019	
FOLIO 52	3140 NW 38 ST MIAMI FL 33142	REINA E ACOSTA JESUS H AGOSTA &W ETALS (JRTS)	3031210040050	INDUSTRIAL	YES	RESIDENCE	YES	5920	5/30/2020	Connected under permit 2023039199		7017 2400 0000 7831 8433	6/19/2019	6/25/2019	
FOLIO 66	3044 NW 33 ST MIAMI FL 33412	EVA RODRIGUEZ	3031280111641	RESIDENTIAL	YES	RESIDENCE	YES	5921	5/30/2020	ENF		7017 2400 0000 7831 8440	No Date of Signature	No RER Stamp of Returned Date	0
FOLIO 68 FOLIO 57	3034 NW 33 ST MIAMI FL 33412 3165/67 NW 38 ST MIAMI FL 33412	ESTRELLA PEREZ & OSVALDO DOMINGUEZ LEROY M BERRY	3031280111640 3031210030010	RESIDENTIAL COMMERCIAL	YES YES	RESIDENCE DUPLEX BOTH	YES YES	5922 5923	-,,	ENF C2020094155 – P2020042421		7017 2400 0000 7831 8464	No Date of Signature	6/25/2019	

FOLIO 54 3110 NW 38 ST MIAMI FL FOLIO 60 3091 NW 33 ST MIAMI FL FOLIO 62 3074 NW 33 ST MIAMI FL FOLIO 64 3056 NW 33 ST MIAMI FL FOLIO 64 3056 NW 33 ST MIAMI FL FOLIO 50 3166-70 NW 38 ST MIAMI FOLIO 51 3150-54 NW 38 ST MIAMI FOLIO 69 3032 NW 33 ST MIAMI FL FOLIO 53 3130 NW 38 ST MIAMI FL FOLIO 70 3030 NW 38 ST MIAMI FL FOLIO 71 3352 NW 38 ST MIAMI FL FOLIO 72 3030 NW 33 ST MIAMI FL	IFL 33412 JL IFL 33412 PI IFL 33412 A AMI FL 33412 W AMI FL 33412 W AMI FL 33142 Y IFL 33412 Y IFL 33412 Y IFL 33412 J	PEPPIE HARRIS TANDHASETTI TRS PEPPIE TANDHASETTI REVOCABLE TR ADELAIDA GONZALEZ LEROY M BERRY WENDY M ROSARIO PRIMO RENTALS 2 LLC VOISI GARCIA VUDY LILIANA EUSCATIGUE ANTONIO LOPEZ & W MARY	Folio Number 3031210040070 3031280130030 3031280111660 3031210030020 3031280111650 3031210030050 3031210030040 3031280111630 3031210040060	Property Type RESIDENTIAL RESIDENTIAL RESIDENTIAL COMMERCIAL RESIDENTIAL RESIDENTIAL RESIDENTIAL	YES YES YES YES YES YES YES YES	RESIDENCE RESIDENCE RESIDENCE RESIDENCE PLUS DUPLEX BOTH RESIDENCE	VES YES YES YES YES	5924 5925 5926	5/30/2020 5/30/2020 5/30/2020	C2021087144- P2021049498	Violation Number & Type	Number (USPS) 7017 2400 0000 7831 8471 7017 2400 0000 7831 8488	C. Date of Delivery No Date of Signature No Date of Signature	Card 7/8/2019 6/26/2019	Notes
FOLIO 60 3091 NW 33 ST MIAMI FL FOLIO 62 3074 NW 33 ST MIAMI FL FOLIO 56 3185/87 NW 38 ST MIAMI FL FOLIO 64 3056 NW 33 ST MIAMI FL FOLIO 50 3166-70 NW 38 ST MIAMI FOLIO 51 3150-54 NW 38 ST MIAMI FOLIO 69 3032 NW 33 ST MIAMI FL FOLIO 53 3130 NW 38 ST MIAMI FL FOLIO 17 3352 NW 38 ST MIAMI FL FOLIO 70 3030 NW 33 ST MIAMI FL	I FL 33412 PI I FL 33412 A AMI FL 33412 IF I FL 33412 W AMI FL 33142 PI AMI FL 33142 Y I FL 33412 Y I FL 33412 IF I FL 33412 J I FL 33412 J I FL 33412 J I FL 33412 J I FL 33412 J	PEPPIE HARRIS TANDHASETTI TRS PEPPIE TANDHASETTI REVOCABLE TR ADELAIDA GONZALEZ LEROY M BERRY WENDY M ROSARIO PRIMO RENTALS 2 LLC VOISI GARCIA VUDY LILIANA EUSCATIGUE ANTONIO LOPEZ & W MARY	3031280130030 3031280111660 3031210030020 3031280111650 3031210030050 3031210030040 3031280111630	RESIDENTIAL RESIDENTIAL COMMERCIAL RESIDENTIAL RESIDENTIAL	YES YES YES YES	RESIDENCE RESIDENCE PLUS DUPLEX BOTH	YES YES	5925 5926	5/30/2020	P2021049498					
FOLIO 62 3074 NW 33 ST MIAMI FL FOLIO 64 3056 NW 33 ST MIAMI FL FOLIO 64 3056 NW 33 ST MIAMI FL FOLIO 50 3166-70 NW 38 ST MIAMI FOLIO 51 3150-54 NW 38 ST MIAMI FOLIO 69 3032 NW 33 ST MIAMI FL FOLIO 53 3130 NW 38 ST MIAMI FL FOLIO 17 3352 NW 38 ST MIAMI FL FOLIO 70 3030 NW 33 ST MIAMI FL	I FL 33412 A AMI FL 33412 LE I FL 33412 VA AMI FL 33142 PI AMI FL 33142 YI I FL 33412 YI I FL 33412 IFL 33412 JA I FL 33412 JA	ADELAIDA GONZALEZ LEROY M BERRY WENDY M ROSARIO PRIMO RENTALS 2 LLC YOISI GARCIA YUDY LILIANA EUSCATIGUE ANTONIO LOPEZ & W MARY	3031280111660 3031210030020 3031280111650 3031210030050 3031210030040 3031280111630	RESIDENTIAL COMMERCIAL RESIDENTIAL RESIDENTIAL	YES YES YES	RESIDENCE PLUS DUPLEX BOTH	YES	5926		P2021049498		7017 2400 0000 7831 8488	No Date of Signature	6/26/2019	i
FOLIO 56 3185/87 NW 38 ST MIAM FOLIO 64 3056 NW 33 ST MIAMI FL FOLIO 50 3166-70 NW 38 ST MIAMI FOLIO 51 3150-54 NW 38 ST MIAMI FOLIO 69 3032 NW 33 ST MIAMI FL FOLIO 53 3130 NW 38 ST MIAMI FL FOLIO 17 3352 NW 38 ST MIAMI FL FOLIO 70 3030 NW 33 ST MIAMI FL	AMI FL 33412 W I FL 33412 W AMI FL 33142 PI AMI FL 33142 YI I FL 33412 YI I FL 33412 A I FL 33412 J I FL 33412 J	LEROY M BERRY WENDY M ROSARIO PRIMO RENTALS 2 LLC YOISI GARCIA YUDY LILIANA EUSCATIGUE ANTONIO LOPEZ & W MARY	3031210030020 3031280111650 3031210030050 3031210030040 3031280111630	COMMERCIAL RESIDENTIAL RESIDENTIAL	YES	DUPLEX BOTH			5/30/2020						The state of the s
FOLIO 64 3056 NW 33 ST MIAMI FL FOLIO 50 3166-70 NW 38 ST MIAMI FOLIO 51 3150-54 NW 38 ST MIAMI FOLIO 69 3032 NW 33 ST MIAMI FL FOLIO 53 3130 NW 38 ST MIAMI FL FOLIO 17 3352 NW 38 ST MIAMI FL FOLIO 70 3030 NW 33 ST MIAMI FL	IFL 33412 W AMI FL 33142 PI AMI FL 33142 YI IFL 33412 YI IFL 33412 A IFL 33412 JA	WENDY M ROSARIO PRIMO RENTALS 2 LLC YOISI GARCIA YUDY LILIANA EUSCATIGUE ANTONIO LOPEZ & W MARY	3031280111650 3031210030050 3031210030040 3031280111630	RESIDENTIAL RESIDENTIAL	YES		YES	5927		ENF					
FOLIO 64 3056 NW 33 ST MIAMI FL FOLIO 50 3166-70 NW 38 ST MIAMI FOLIO 51 3150-54 NW 38 ST MIAMI FOLIO 69 3032 NW 33 ST MIAMI FL FOLIO 53 3130 NW 38 ST MIAMI FL FOLIO 17 3352 NW 38 ST MIAMI FL FOLIO 70 3030 NW 33 ST MIAMI FL	IFL 33412 W AMI FL 33142 PI AMI FL 33142 YI IFL 33412 YI IFL 33412 A IFL 33412 JA	WENDY M ROSARIO PRIMO RENTALS 2 LLC YOISI GARCIA YUDY LILIANA EUSCATIGUE ANTONIO LOPEZ & W MARY	3031280111650 3031210030050 3031210030040 3031280111630	RESIDENTIAL RESIDENTIAL	YES		YES		F /20 /2020	Connected, building permit #2020046731					,
FOLIO 50 3166-70 NW 38 ST MIAMI FOLIO 51 3150-54 NW 38 ST MIAMI FOLIO 69 3032 NW 33 ST MIAMI FL FOLIO 53 3130 NW 38 ST MIAMI FL FOLIO 17 3352 NW 38 ST MIAMI FL FOLIO 70 3030 NW 33 ST MIAMI FL	AMI FL 33142 PI AMI FL 33142 YI I FL 33412 YI I FL 33412 A	PRIMO RENTALS 2 LLC YOISI GARCIA YUDY LILIANA EUSCATIGUE ANTONIO LOPEZ & W MARY	3031210030050 3031210030040 3031280111630	RESIDENTIAL		RESIDENCE			5/30/2020	– final 5/22/20					,
FOLIO 51 3150-54 NW 38 ST MIAMI FOLIO 69 3032 NW 33 ST MIAMI FL FOLIO 53 3130 NW 38 ST MIAMI FL FOLIO 17 3352 NW 38 ST MIAMI FL FOLIO 70 3030 NW 33 ST MIAMI FL	AMI FL 33142 YI FL 33412 YI FL 33142 A FL 33412 JA	YOISI GARCIA YUDY LILIANA EUSCATIGUE ANTONIO LOPEZ & W MARY	3031210030040 3031280111630		YES		YES	5928	6/17/2019	ENF		7017 2400 0000 78316613	No Date of Signature	6/12/2019	
FOLIO 51 3150-54 NW 38 ST MIAMI FOLIO 69 3032 NW 33 ST MIAMI FL FOLIO 53 3130 NW 38 ST MIAMI FL FOLIO 17 3352 NW 38 ST MIAMI FL FOLIO 70 3030 NW 33 ST MIAMI FL	AMI FL 33142 YI FL 33412 YI FL 33142 A FL 33412 JA	YOISI GARCIA YUDY LILIANA EUSCATIGUE ANTONIO LOPEZ & W MARY	3031210030040 3031280111630		.25	DUPLEX BOTH	YES	5929	6/16/2020	ENF - Connected, C2021134914		7017 2400 0000 7831 6620	No Date of Signature	7/5/2019	!
FOLIO 69 3032 NW 33 ST MIAMI FL FOLIO 53 3130 NW 38 ST MIAMI FL FOLIO 17 3352 NW 38 ST MIAMI FL FOLIO 70 3030 NW 33 ST MIAMI FL	I FL 33412 YI I FL 33412 A	/UDY LILIANA EUSCATIGUE ANTONIO LOPEZ & W MARY	3031280111630	INDUSTRIAL		DOT LEX DOTT	125	3323	0,10,2020	P2021074969		7017 2100 0000 7051 0020	no bate of signature	7,3,2013	
FOLIO 53 3130 NW 38 ST MIAMI FL FOLIO 17 3352 NW 38 ST MIAMI FL FOLIO 70 3030 NW 33 ST MIAMI FL	I FL 331 42 A	ANTONIO LOPEZ & W MARY			YES	DUPLEX BOTH	YES	5930	6/17/2020	C2021060366- P2021028487		7017 2400 0000 7831 6637	No Date of Signature	7/26/2019	,
FOLIO 17 3352 NW 38 ST MIAMI FL FOLIO 70 3030 NW 33 ST MIAMI FL	I FL 33412		3031210040060	RESIDENTIAL	YES	RESIDENCE	YES	5931	6/17/2020	ENF Connected under process: 2022039996					
FOLIO 17 3352 NW 38 ST MIAMI FL FOLIO 70 3030 NW 33 ST MIAMI FL	I FL 33412			INDUSTRIAL	YES	RESIDENCE	YES	5932	6/18/2020	C2021098612- P2021052223		7017 2400 0000 7831 6651	7/5/2019		-
FOLIO 70 3030 NW 33 ST MIAMI FL					11.5	RESIDENCE				ENF: Connected under permit		7017 2400 0000 7831 0031			<u> </u>
		ACS 38 LLC	3031210360720	INDUSTRIAL	NO		YES	5933	6/18/2020	2022061552		7017 2400 0000 7831 6675	6/24/2019	7/8/2019	
FOLIO 40 2425 **** 27 57 ****	I FL 33412	EDUARDO MARTINEZ - HEIDY E MARTINEZ	3031280111621	RESIDENTIAL	YES	RESIDENCE	YES	5934	6/18/2020	ENF: connected under permit 2022069639					1
FOLIO 10 3435 NW 37 ST MIAMI FL			3031210360560	INDUSTRIAL	YES	OFFICE	YES	5935	6/18/2020	ENF					
FOLIO 88 3100 NW 38 ST MIAMI FL PHASE 1 3233 NW 38 ST MIAMI FL			3031210040080	INDUSTRIAL	NO	STORE		N/A		C2017022026 D2017027720					
		SEABASTOPOL INTL INC	3031210140545	INDUSTRIAL	163	STORE		N/A		C2017032826 - P2017027729					<u> </u>
PHASE 1 3230 NW 38 ST MIAMI FL	I FL 33142 N	MIAMI COMPRESSOR REBUILDERS INC	3031210140510	INDUSTRIAL	YES / 8923917854	VEHICLE REPAIR		N/A		C2017133460 - P2017060040					
										NO BUILDING ON PARCEL - SAME OWNER					1
PHASE 1 3259 NW 38 ST MIAMI FL	I FL 33142 D	DANDY SAND INVESTMENTS LLC	3031210140590	INDUSTRIAL	YES / 5387181204	WAREHOUSE		N/A		AS #3255 NW 38 ST					,
															-
PHASE 1 3270 NW 38 ST MIAMI FL	I FL 33142 3	3 CS DEVELOPMENT GROUP LLC	3031210140450	INDUSTRIAL	YES / 4908646010	FACTORY		N/A		C2016179164 - P2017019581					
PHASE 1 3250 NW 38 ST MIAMI FL	I FL 33142	EBERLE FRANCOIS	3031210140480	INDUSTRIAL	YES / 1545132524	VEHICLE DEALER		N/A		C2018008146 - P2018007245					!
FOLIO 1 3519 NW 36 ST MIAMI FL	I FL 331 42 D	DL REAL STATE LLC	0131210380010	COMMERCIAL	YES	VEHICLE REPAIR									
FOLIO 4 3252 NW 36TH ST MIAMI	MI FL 33127 D	DL REAL ESTATE LLC	3031210001250	INDUSTRIAL	NO										
															/
FOLIO 14 ADDRESS NOT AVAILABLE	RIF N	MAESTRE CONSTRUCTION INC	3031210630010	INDUSTRIAL	YES	RESIDENCE				Process was not for connection					/
ADDRESS NOT AVAILABLE	DEC IV	WAESTIE CONSTRUCTION INC	3031210030010	INDOSTRIAL		RESIDENCE				(C2020062977 - Permit 2020048469)					/
															/
FOLIO 15 3850 NW 35 AVE MIAMI F			3031210001100	INDUSTRIAL	YES	WAREHOUSE									
FOLIO 18 3405 NW 38 ST MIAMI FL FOLIO 19 3333 NW 38 ST MIAMI FL		OSE LAZARO RODRIGUEZ JNR REVOCABLE LIVING TRUST NIRZA RODRIGUEZ TRS MIAMI DADE COUNTY MIAMI DADE TRANSIT	3031210360390 3031210440010	INDUSTRIAL INDUSTRIAL	NO YES	WAREHOUSE									
FOLIO 22 ADDRESS NOT AVAILABLE		BP 36TH STREET PROPERTY INC	3031210140250	INDUSTRIAL	NO										
FOLIO 27 ADDRESS NOT AVAILABLE FOLIO 28 3244 NW 37 ST MIAMI FL			3031210140260 3031210140270	RESIDENTIAL RESIDEN TIAL	NO NO										
FOLIO 33 3236 NW 37 ST MIAMI FL	I FL 33412 0	REILLY AUTOMOTIVE STORES INC	3031210140280	INDUSTRIAL	NO										
FOLIO 36 3804 NW 32 AVE MIAMI F	MI FL 33412 N	MAKEN HOLDING LLC	3031210140660	INDUSTRIAL	NO										
FOLIO 37 3802 NW 32 AVE MIAMI F	MI FL 33412	MAKEN INVESTMENT GROUP LLC	3031210140670	INDUSTRIAL	YES	WAREHOUSE				C2019113795 - Permit 2020008978					
FOLIO 40 ADDRESS NOT AVAILABLE	RIF	AUTOMOTIVE PROPERTIES WEST LLC C/O TRACY SEIDLE	3031210550020	COMMERCIAL	YES	RESIDENCE/DUPLEX									
FOLIO 42 ADDRESS NOT AVAILABLE			3031210550020	COMMERCIAL	YES	SERVICE STATION									
FOLIO 49 3945 NW 32 AVE MIAMI F	MI FI 33412	COHEN AIRPORT WAREHOUSES LLC	3031210430041	INDUSTRIAL	YES	WAREHOUSE				Expired Process (C2021058118) - No					
55.5 IVV 52 AVE WINIVIT	255.12									Permit issued					
															8-11 (F)(IV)(5) FAILURE OF THE OWNER OF A 40 YEAR
FOLIO 59 3800 NW 31 AVE MIAMI F	MI FL 33412	MARVIN BOCHNER INC	3031210450020	INDUSTRIAL	YES	WAREHOUSE				C2023037467 - Permit 2019064720 (Permit for roofing)	F2019005801 (Unsafe Structure)				OLD BUILDING TO COMPLETE REQUIRED REPAIRS OR
															MODIFICATIONS
FOLIO 61 ADDRESS NOT AVAILABLE	BLE N	MIAMI DADE COUNTY MIAMI DADE HOUSING AGENCY	3031280130050	RESIDENTIAL	YES	DUPLEX REAR									
FOLIO 71 ADDRESS NOT AVAILABLE	BLE	DWNER NAME NOT AVAILABLE	3031280111620	RESIDENTIAL	YES	RESIDENCE									
FOLIO 72 NW 33 ST MIAMI FL 3341 FOLIO 73 ADDRESS NOT AVAILABLE			3031280130120 3031280130110	RESIDENTIAL RESIDENTIAL	YES	RESIDENCE RESIDENCE									
FOLIO 73 ADDRESS NOT AVAILABLE	DLL IV	WIMMII DADE COUNTT IVIIMIVII DADE NOUSING AGENCY	3031260130110	RESIDENTIAL	YES	RESIDENCE									
FOLIO 76 2950 NW 35 ST MIAMI FL	I FL 33412	ZG LLG	3031280000020	INDUSTRIAL	YES	FACTORY				C2020033965 - Permit 2020020112					
FOLIO 77 ADDRESS NOT AVAILABLE	BLE	NANY PEREZ	3031270010870	INDUSTRIAL	NO										
FOLIO 85 ADDRESS NOT AVAILABLE	BLE B	BP 36TH STREET PROPERTY INC	3031210140240	INDUSTRIAL	NO										
FOLIO 86 3855 NW 35 AVE MIAMI F			3031210000901	INDUSTRIAL	YES	POWER PLANT									
FOLIO 87 3295 NW 37 ST MIAMI FL	3 3 42	O CO DEVELOPINICINI GROUP LEC	3031210140420	INDUSTRIAL	NO										
										C2018083756 - Permit 2018033045					
FOLIO 89 4030 NW 32ND AVE MIAN	IIAMI FL 33142	MIAMI DADE CO EXPRESSWAY AUTHORITY	3031210140750	INDUSTRIAL	YES	WAREHOUSE				(Permit for Windows only)					
FOLIO 90 ADDRESS NOT AVAILABLE	BLE N	MIAMI DADE COUNTY MIAMI DADE HOUSING AGENCY	3031280130040	RESIDENTIAL	YES	RESIDENCE									

Color Code: Vacant Land or no property to connect
New connection since last update